

# APPROVAL SHEET

 Customer Name
 :

 Customer P/N
 :

 Frequency
 : 8.000000
 MHz

 AKER Approved P/N
 : 49M-008000-FX7X11

 AKER MPN
 : 49M-008000-FX7X11

 REVISION
 : A0

 ISSUED DATE
 : 2023/5/26

APPROVED	CHECKED	PREPARED
Evernest		Kiku
APPROVED BY CU	JSTOMER	

# AKER TECHNOLOGY CO., LTD.

ADDRESS: No.11-3, Jianguo Rd., Tanzi Dist., Taichung City 427, Taiwan

TEL: 886-4-25335978 FAX: 886-4-25336011

Web: www.aker.com.tw

**RoHS** compliant



Customer P/N			
AKER Approved P/N	49M-008000-FX7X11		
APPROVED	Earnest	SHEET	1 OF 6
PREPARED	Kiku	REV.	A0

Revison	Date	Reviser	Revised contents
A0	2023/5/26	Kiku	Initial Released

<sup>\*</sup>Please kindly be noted that **AKER DO NOT** guarantee parts quality which involves human security application.\*



Cı	ustomer P/N			
A]	KER Approved P/N	49M-008000-FX7X11		
A	PPROVED	Earnest	SHEET	2 OF 6
PF	REPARED	Kiku	REV.	A0

#### **HC-49US SMD CRYSTAL SPECIFICATION**

#### 1. ELECTRICAL CHARACTERISTICS

(1) Standard atmospheric conditions

Unless otherwise specified, the standard range of atmospheric conditions for making measurement and tests are as follow:

Ambient temperature: 25±5°C

Relative humidity : 40%~70%

If there is any doubt about the results, measurement shall be made within the following limits:

Ambient temperature: 25±3°C

Relative humidity : 40%~70%

(2) Measurement Equipment: SAUNDERS 250B (Measured FL)

(3) Cutting Mode: AT CUT

(4) Oscillation Mode: Fundamental

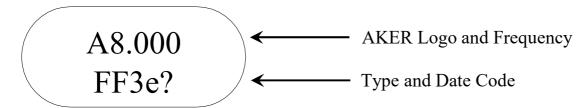
Parameters	Symbol	Ele	ctrical S	Specifica	tion	Notes
1 arameters	Symbol	Min.	Тур.	Max.	Unit	Notes
Nominal Frequency	FL	8	8.000000	)	MHz	
Load Capacitance	CL		12		pF	
Frequency Tolerance		-30	~	30	ppm	At $25^{\circ}$ C $\pm 3^{\circ}$ C
Frequency Stability		-30	~	30	ppm	Related to 25 °C
Drive Level	DL			100	uW	
Operating Temperature Range		-40	~	85	°C	
Storage Temperature Range		-55	~	125	°C	
Effective Series Resistance	RR			60	Ω	
Shunt Capacitance	C0			7	pF	
Motional Capacitance	C1		N/A		fF	
Ratio Of Capacitance	r		N/A			C0/C1
Aging Rate		-3	~	3	ppm	First Year at 25°℃
Insulation Resistance	_	500	_	_	MOhms	At DC 100V

<sup>\*</sup>Please kindly be noted that AKER DO NOT guarantee parts quality which involves human security application.\*

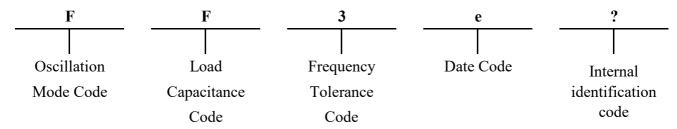


Customer P/N			
AKER Approved P/N	49M-008000-FX7X11		
APPROVED	Earnest	SHEET	3 OF 6
PREPARED	Kiku	REV.	A0

#### 2. MARKING



#### **Type and Date Code**



#### **Oscillation Mode Code**

Code	Oscillation Mode
F	AT Cut / Fundamental
T	AT Cut / 3rd Overtone
В	BT Cut / Fundamental

#### **Load Capacitance Code**

	1		
Code	CL	Code	CL
S	Series	P	4
A	16	Q	39
В	20	R	12.5
С	30	T	8
D	18	U	33
Е	32	V	7
F	12	W	6
G	22	X	17
Н	27	Y	8.5
I	10	Z	19.5
J	14	a	21.5
K	15	b	24
L	25	c	35
M	9	d	37
N	13		

#### **Frquency Tolerance Code**

Code	Tolerance	Code	Tolerance
1	±20 ppm	6	±50 ppm
2	±25 ppm	9	±10 ppm
3	±30 ppm	0	±100 ppm
5	±15 ppm		

#### **Date Code**

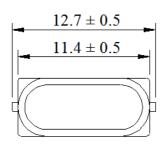
Year	2017	2018	2019	2020
	2021	2022	2023	2024
	2025	2026	2027	2028
Month	(4N+1)	(4N+2)	(4N+3)	(4N+0)
JAN	A	N	a	n
FEB	В	P	b	p
MAR	C	Q	С	q
APR	D	R	d	r
MAY	E	S	e	S
JUN	F	T	f	t
JUL	G	U	g	u
AUG	Н	V	h	V
SEP	J	W	j	W
OCT	K	X	k	X
NOV	L	Y	1	у
DEC	M	Z	m	Z

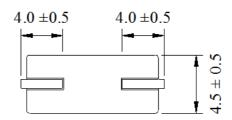
<sup>\*</sup>Please kindly be noted that AKER DO NOT guarantee parts quality which involves human security application.\*

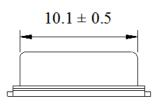


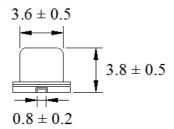
Customer P/N				
AKER Approved P/N	49M-008000-FX7X11			
APPROVED	Earnest	SHEET	4 OF 6	
PREPARED	Kiku	REV.	A0	

# 3. DIMENSIONS: (Unit:mm)

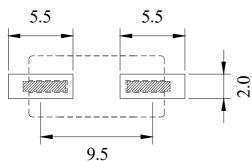




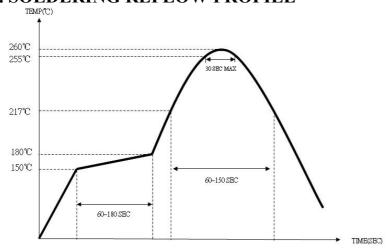




# 4. SUGGESTED LAND PATTERN: (Unit: mm)



### 5. SOLDERING REFLOW PROFILE



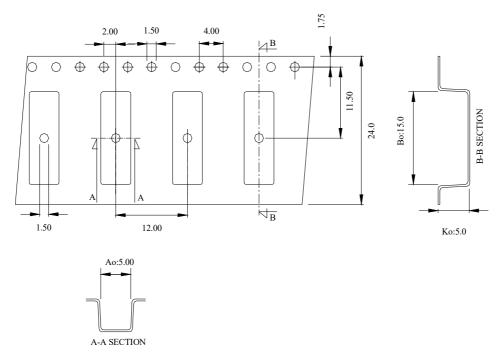
<sup>\*</sup>Please kindly be noted that AKER DO NOT guarantee parts quality which involves human security application.\*



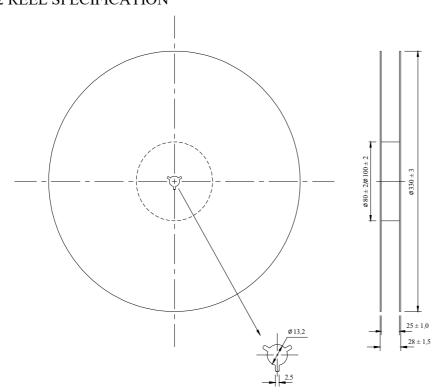
Customer P/N			
AKER Approved P/N	49M-008000-FX7X11		
APPROVED	Earnest	SHEET	5 OF 6
PREPARED	Kiku	REV.	A0

# 6. PACKING: (Unit:mm) 1000pcs/reel

#### **6.1 TAPE SPECIFICATION**



# 6.2 REEL SPECIFICATION



\*Please kindly be noted that **AKER DO NOT** guarantee parts quality which involves human security application.\*



Customer P/N			
AKER Approved P/N	49M-008000-FX7X11		
APPROVED	Earnest	SHEET	6 OF 6
PREPARED	Kiku	REV.	A0

# 7. RELIABILITY SPECIFICATION

No	Test Item	Test Methods	Performance
1	Drop Test	Free drop from 50 cm height onto a hard wooden board	
		for 3 times	
2	Mechanical Shock	1000 G, 0.5 msec, 3 times for each direction (X, Y, Z)	
			To satisfy the electrical
3	Vibration	Frequency range: 20 ~ 2000 Hz	characteristics
		Amplitude: 1.52 mm / 20G	
		Sweep time: 20 minutes	
		Test time for each direction: 2 Hours (Total 6 Hours)	
4	Gross Leak	Alcohol, Test Pressure : > -40cm-Hg	No bubbles stream
5	Fine Leak	5 kgf/cm <sup>2</sup> Helium bombing for 2 Hours	≤10 <sup>-8</sup> atm.cc./sec
6	Solderability	Temperature : $260^{\circ}\text{C} \pm 5^{\circ}\text{C}$	90% min. coverage
		Immersion time : $5 \pm 1$ seconds	of new solder
7	Resistance To	Solder pot test	
	Soldering Heat	Test temperature : $260^{\circ}\text{C} \pm 5^{\circ}\text{C}$	
		Test time : $10 \pm 1$ seconds	
8	High Temperature	$+ 125 \degree \text{C} \pm 3 \degree \text{C}$ for $500 \pm 12$ Hours	
	Storage		
9	Low Temperature	- 55 °C $\pm$ 3 °C for 500 $\pm$ 12 Hours	
	Storage		
10	Temperature Cycle	Total 100 cycles of the following temperature cycle	To satisfy the
		1 cycle	electrical
		125° C ± 3° C	characteristics
		25° C ± 3° C	
		-55° C ± 3° C	
		15 min. 15 min.	
11	High Temperature	$85^{\circ}\text{C} \pm 5^{\circ}\text{C}$ , RH $85\% \pm 5\%$ , $500 \pm 12$ Hours	
	And Humidity		

<sup>\*</sup>Please kindly be noted that **AKER DO NOT** guarantee parts quality which involves human security application.\*