
COMPLIANT

FREE

GREEN (5-2008)



Precision Automotive High Temperature (155 °C at Full Rated Power) Thin Film Chip Resistor, AEC-Q200 Qualified

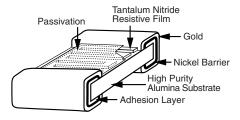


LINKS TO ADDITIONAL RESOURCES



The terminations consist of an adhesion layer, a leach resistant nickel barrier and gold plating compatible with high temperature solder systems.

CONSTRUCTION



FEATURES

- Resistance range: 1.0 Ω to 1 M Ω
- AEC-Q200 qualified, table 7F
- AEC-Q200 qualified, ESD rated class 1C (< 1 k Ω : 1 kV; > 1 k Ω : 2 kV)
- · Laser trimmed to any value
- Intrinsic moisture protected resistor element
- Moisture resistant to MIL-STD-202, method 106
- Tantalum nitride resistor film on alumina substrate
- 100 % visual inspected per MIL-PRF-55342
- Laser-trimmed tolerances to ± 0.1 %
- Load life stability 0.2 % at 1000 h at 155 °C and 100 % rated power
- Very low noise and voltage coefficient (< -30 dB, < 0.1 ppm/V)
- Sulfur resistant (per ASTM B809-95 humid vapor test)
- Material categorization: for definitions of compliance please see <u>www.vishay.com/doc?99912</u>

TYPICAL PERFORMANCE

	ABSOLUTE
TCR	25
TOL.	0.1

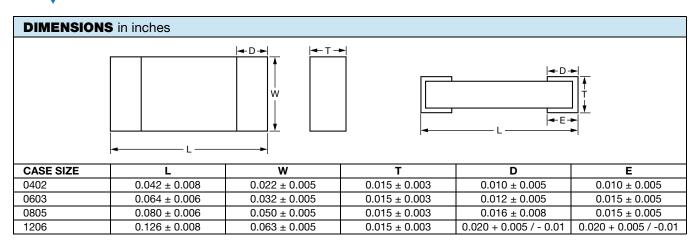
STANDARD ELECTRICAL SPECIFICATIONS				
TEST	SPECIFICATIONS	CONDITIONS		
Material	Tantalum nitride	-		
Resistance Range	1.0 Ω to 1 MΩ	-		
TCR: Absolute	± 25 ppm/°C to ± 100 ppm/°C	-55 °C to +175 °C		
Tolerance: Absolute	± 0.1 % to ± 1.0 %	+25 °C		
Stability: Absolute	± 0.2 %	1000 h at 155 °C and 100 % rated power		
Stability: Ratio	Not applicable	-		
Voltage Coefficient	Less than 0.1 ppm/V	-		
Working Voltage	75 V	-		
Operating Temperature Range	-55 °C to +250 °C	-		
Storage Temperature Range (1)	-55 °C to +250 °C	-		
Noise	< -30 dB	-		
Shelf Life Stability: Absolute	100 ppm	1 year at 25 °C		

Note

(1) Storage temperature rating is for device only

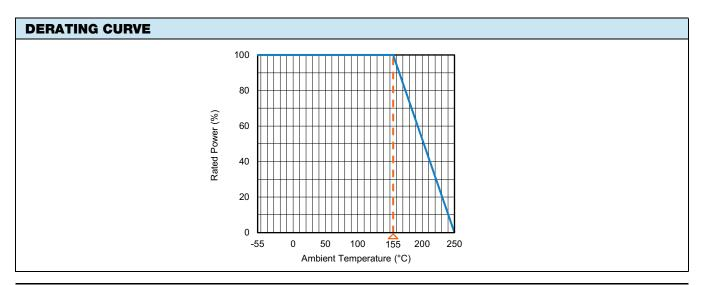
COMPONENT RATINGS			
CASE SIZE	POWER RATING (mW)	WORKING VOLTAGE (V)	RESISTANCE RANGE (Ω)
0402	50	75	1.5 to 51K
0603	150	75	2.75 to 120K
0805	200	100	2.75 to 301K
1206	400	200	1.0 to 1M

Vishay Dale Thin Film



ENVIRONMENTAL TESTS			
ENVIRONMENTAL TEST	CONDITIONS	TYPICAL VISHAY PERFORMANCE	
High temperature storage	MIL-STD-202 method 108, 1000 h at 125 °C	± 0.05 %	
Temperature cycling	JESD22 method JA-104, 1000 cycles, -55 °C to +155 °C	± 0.115 %	
Moisture resistance	MIL-STD-202 method 106	± 0.017 %	
Biased humidity	MIL-STD-202 method 103, 1000 h at 85 °C, 85 % RH, 10 % rated power	± 0.133 %	
Life	MIL-STD-202 method 108, 1000 h at 155 °C	± 0.20 % at 100 % rated power and 155 °C. Effective film temperature is 200 °C.	
Mechanical shock	MIL-STD-202 method 213, condition C	± 0.008 %	
Vibration	MIL-STD-202 method 204, 10 Hz to 2 kHz	± 0.008 %	
Resistance to soldering heat	MIL-STD-202 method 210, condition B	± 0.09 %	
Electrostatic discharge	AEC-Q200-002, human body (< 1 k Ω : 1 kV; > 1 k Ω : 2 kV)	± 0.10 % at 2 kV	
Solderability	MIL-STD-883 method 2003 para 2.3.1 and J-STD-002	Pass	
Die shear	MIL-PRF-55342	Pass	
Flame retardance	AEC-Q200-001 para 4.0	Pass	

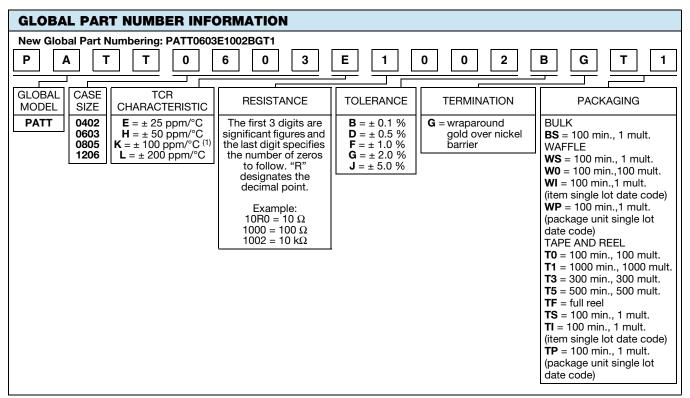
MECHANICAL SPECIFICATIONS		
Resistive element	Tantalum nitride	
Substrate material	Alumina	
Terminations	Gold (10 μin. min.) over nickel (50 μin. min.)	





www.vishay.com

Vishay Dale Thin Film



Note

(1) Characteristic TCR - ($R < 10 \Omega$)

RESISTANCE	TCR (ppm/°C)	TOLERANCE (%)
10 Ω to 1 MΩ	25, 50, 100, 200	0.1, 0.5, 1, 2, 5
5 Ω to 10 Ω ⁽¹⁾	100, 200	1, 2, 5
1.0 Ω to 5 Ω ⁽¹⁾	200	1, 2, 5

Note

(1) Resistance values from 1.0 Ω to 10 Ω are undergoing PPAP qualification; results are expected to be similar to PPAP qualified 10 Ω to 120 k Ω



Legal Disclaimer Notice

Vishay

Disclaimer

ALL PRODUCT, PRODUCT SPECIFICATIONS AND DATA ARE SUBJECT TO CHANGE WITHOUT NOTICE TO IMPROVE RELIABILITY, FUNCTION OR DESIGN OR OTHERWISE.

Vishay Intertechnology, Inc., its affiliates, agents, and employees, and all persons acting on its or their behalf (collectively, "Vishay"), disclaim any and all liability for any errors, inaccuracies or incompleteness contained in any datasheet or in any other disclosure relating to any product.

Vishay makes no warranty, representation or guarantee regarding the suitability of the products for any particular purpose or the continuing production of any product. To the maximum extent permitted by applicable law, Vishay disclaims (i) any and all liability arising out of the application or use of any product, (ii) any and all liability, including without limitation special, consequential or incidental damages, and (iii) any and all implied warranties, including warranties of fitness for particular purpose, non-infringement and merchantability.

Statements regarding the suitability of products for certain types of applications are based on Vishay's knowledge of typical requirements that are often placed on Vishay products in generic applications. Such statements are not binding statements about the suitability of products for a particular application. It is the customer's responsibility to validate that a particular product with the properties described in the product specification is suitable for use in a particular application. Parameters provided in datasheets and / or specifications may vary in different applications and performance may vary over time. All operating parameters, including typical parameters, must be validated for each customer application by the customer's technical experts. Product specifications do not expand or otherwise modify Vishay's terms and conditions of purchase, including but not limited to the warranty expressed therein.

Except as expressly indicated in writing, Vishay products are not designed for use in medical, life-saving, or life-sustaining applications or for any other application in which the failure of the Vishay product could result in personal injury or death. Customers using or selling Vishay products not expressly indicated for use in such applications do so at their own risk. Please contact authorized Vishay personnel to obtain written terms and conditions regarding products designed for such applications.

No license, express or implied, by estoppel or otherwise, to any intellectual property rights is granted by this document or by any conduct of Vishay. Product names and markings noted herein may be trademarks of their respective owners.