


Vishay Dale

Thick Film Chip Resistors, Military / Established Reliability MIL-PRF-55342 Qualified, Type RM



LINKS TO ADDITIONAL RESOURCES



MATERIAL SPECIFICATIONS										
Resistive element	Ruthenium oxide									
Encapsulation	Ероху									
Substrate	96 % alumina									
Termination	Solder-coated nickel barrier									
Solder finish	Tin / lead solder alloy									

FEATURES

HALOGEN FREE

- Fully conforms to the requirements of MIL-PRF-55342
- Established reliability verified failure rate; M, P, R, U, S, V, and T levels
- Construction is sulfur impervious against a high sulfur environment (ASTM B 809-95 test method)
- 100 % group A screening per MIL-PRF-55342
- Termination style B tin / lead wraparound over nickel barrier
- Operating temperature range is -65 °C to +150 °C
- For MIL-PRF-32159 zero ohm jumpers, see Vishay Dale's RCWPM Jumper (Military M32159) datasheet (www.vishay.com/doc?31028)
- Material categorization: for definitions of compliance please see www.vishav.com/doc?99912

STANDARD E	STANDARD ELECTRICAL SPECIFICATIONS													
VISHAY DALE MODEL	MIL-PRF-55342 STYLE	MIL SPEC. SHEET	TERM.	CASE SIZE	POWER RATING P _{70 °C} W	MAX. WORKING VOLTAGE (1) V	$\begin{array}{c} \textbf{RESISTANCE} \\ \textbf{RANGE} \\ \Omega \end{array}$	TOLERANCE ± %	TEMPERATURE COEFFICIENT (2) ± ppm/°C					
DOW/D14 0-00							1 to 9.1	2, 5, 10	200, 300					
RCWPM-0502, RCWPM-0502-98	RM0502	01	В	0502	0.05	40	10 to 22M	1, 2, 5, 10	100, 200, 300					
110111 111 0002 00							10 to 10M	0.5	100, 200, 300					
DOWDM 550							1 to 9.1	2, 5, 10	200, 300					
RCWPM-550, RCWPM-550-98	RM0505	02	В	0505	0.125	40	10 to 22M	1, 2, 5, 10	100, 200, 300					
110771 101 000 00							10 to 10M	0.5	100, 200, 300					
D011/D14 5100				1005	0.20	75	1 to 5.1	2, 5, 10	200, 300					
RCWPM-5100, RCWPM-5100-98	RM1005	03	В				5.6 to 22M	1, 2, 5, 10	100, 200, 300					
110771 101 0100 00							5.62 to 10M	0.5	100, 200, 300					
D011/D14 5150	RM1505	04	В	1505	0.15	125	1 to 5.1	2, 5, 10	200, 300					
RCWPM-5150, RCWPM-5150-98							5.6 to 22M	1, 2, 5, 10	100, 200, 300					
110111 111 0100 00							5.62 to 10M	0.5	100, 200, 300					
DOW/D14							1 to 5.1	2, 5, 10	200, 300					
RCWPM-7225, RCWPM-7225-98	RM2208	05	В	2208	0.225	175	5.6 to 22M	1, 2, 5, 10	100, 200, 300					
110771 101 7220 00							5.62 to 10M	0.5	100, 200, 300					
DOW/D14							1 to 5.1	2, 5, 10	200, 300					
RCWPM-575, RCWPM-575-98	RM0705	06	В	0705 (3)	0.15	50	5.6 to 22M	1, 2, 5, 10	100, 200, 300					
110771 101 070 00				(0)			5.62 to 10M	0.5	100, 200, 300					
DOW/D14 4000							1 to 5.1	2, 5, 10	200, 300					
RCWPM-1206, RCWPM-1206-98	RM1206	07	В	1206	0.25	100	5.6 to 22M	1, 2, 5, 10	100, 200, 300					
							5.62 to 10M	0.5	100, 200, 300					



Vishay Dale

STANDARD ELECTRICAL SPECIFICATIONS													
VISHAY DALE MODEL	MIL-PRF-55342 STYLE	MIL SPEC. SHEET	TERM.	CASE SIZE	POWER RATING P _{70 °C} W	MAX. WORKING VOLTAGE (1) V	$\begin{array}{c} \textbf{RESISTANCE} \\ \textbf{RANGE} \\ \Omega \end{array}$	TOLERANCE ± %	TEMPERATURE COEFFICIENT (2) ± ppm/°C				
DOWDM 0040							1 to 5.1	2, 5, 10	200, 300				
RCWPM-2010, RCWPM-2010-98	RM2010	08	В	2010	0.80	150	5.6 to 22M	1, 2, 5, 10	100, 200, 300				
							5.62 to 10M	0.5	100, 200, 300				
DOWDM 0540				2512	1.0		1 to 5.1	2, 5, 10	200, 300				
RCWPM-2512, RCWPM-2512-98	RM2512	09	В			200	5.6 to 22M	1, 2, 5, 10	100, 200, 300				
110111111201200							5.62 to 10M	0.5	100, 200, 300				
	RM1010				0.50		1 to 5.1	2, 5, 10	200, 300				
RCWPM-1100, RCWPM-1100-98		10	В	1010		75	5.6 to 22M	1, 2, 5, 10	100, 200, 300				
1100010111100000							5.62 to 10M	0.5	100, 200, 300				
DOWN 0 400							1 to 9.1	2, 5, 10	200, 300				
RCWPM-0402, RCWPM-0402-98	RM0402	11	В	0402	0.05	30	10 to 22M	1, 2, 5, 10	100, 200, 300				
110771 101 0402 00							10 to 10M	0.5	100, 200, 300				
							1 to 5.1	2, 5, 10	200, 300				
RCWPM-0603, RCWPM-0603-98	RM0603	12	В	0603	0.10	50	5.6 to 22M	1, 2, 5, 10	100, 200, 300				
110771 171 0000 30							5.62 to 10M	0.5	100, 200, 300				
							1 to 9.1	2, 5, 10	200, 300				
RCWPM-0302, RCWPM-0302-98	RM0302	13	В	0302	0.04	15	10 to 22M	1, 2, 5, 10	100, 200, 300				
110 111 111 0002 30							10 to 10M	0.5	100, 200, 300				

Notes

 DSCC has created a series of drawings to support the need for 0201-sized product. Vishay Dale is listed as a resource on this drawing as follows:

DSCC DRAWING NUMBER	VISHAY DALE MODEL	TERM.	POWER RATING P _{70 °C} W	RES. RANGE Ω	RES. TOL. ± %	TEMP. COEF. ± ppm/°C	MAX. WORKING VOLTAGE ⁽¹⁾ V	
07009	RCWP-0201	В	0.05	10 to 46.4 47 to 1M	1, 5	200 100	30	

This drawing can be viewed at: www.landandmaritime.dla.mil/Programs/MilSpec/ListDwgs.aspx?DocTYPE=DSCCdwg

⁽¹⁾ Continuous working voltage shall be $\sqrt{P \times R}$ or maximum working voltage, whichever is less

⁽²⁾ Characteristics: $K = \pm 100 \text{ ppm/°C}$; $L = \pm 200 \text{ ppm/°C}$; $M = \pm 300 \text{ ppm/°C}$

⁽³⁾ MIL case size 0705 and EIA case size 0805 are dimensionally the same



Vishay Dale

GLOBA	GLOBAL PART NUMBER INFORMATION																									
New Global Part Numbering: M55342M02B10E0RWB (preferred part number format)																										
М	5	5	3		4	2		М	0		2	В		1)	E		0	R		W	В			
MIL STYLE									NATION YLE	NC		UE AN				ILUF Rate			PA	CKA	SIN	G ⁽¹⁾		SPECIAL		
applies to Style 07 (RM1206) only. M55342 applies to all other styles.	I	(= 100 − = 200 1 = 300) ppm		Elec Elec Elec tal	tandar trical ication ole)	s ni v	ickel wrapa	e-tinn barrie	er, d	Tolers Mu t	(see ance a titiplier able)	S	P R U = S = V =	C = 1.0) %/ %/ 1 %/ %/1 1 %/	1000 1000 /1000 1000 I /1000 1000	h h ⁽²⁾ O h h ⁽²⁾	TN T/F	e lot c 3 = tin / (1000c = tin / 000 p b W/E B = tir W/E B = tir W/E L = tir Wwaffle E lot c 2 = tin / piece join 3 (3000 E tin / 3 (3000 E tin /	(full) / lead lead lead lead lead lead lead sol / lead tradate / lead lea	ead, ESD d, T/R e code eaces) d, T/R ead, ry, ead, ry, ead, ry, ead, ry, ead, ry, ead, ry, ead, ry, ead, ry, ead, ry, ead, ry, ead, ry, ry, reces)	(da (up I to sw/o ma spa oipt pa	ash to	standa numbe 1 digits 0.5 % ance (3) 5 = e le level on 1 pag (-97) F = e vel (-92) ion 1 narking 0) (4) 3 = s 2 and narking 0) (4)	er) s)) art (4) 98)
Historica		Numl			5342N	И02B1		•	ill co	ntin			сер	ted												
M5534	2		M				02	2		L		B			1	IOE(0	<u></u>		R			<u> </u>	W	В	_
MIL STYLE		СНА	RACTI	ERIS	TICS	SF	PEC. S	SHE	ΕT	T	ERMI ST	NATIO YLE	NC		VALI	_			F	AILU RATI				CK/ CO	AGING DE	í

Notes

- For additional information on packaging, refer to the Surface Mount Resistor Packaging document (www.vishay.com/doc?31543)
- (4) Products with space level failure rates are only offered in packaging codes with ESD overpack and labeling. For all other failure rates, the ESD pack codes are an optional type of packaging
- (5) Failure rates U and V require group A and B inspection ran on each production lot
- (6) Add a "D" after the packaging code at the end of the global part number to specify Vishay Dale Thick Film product with a tolerance of 0.5 %
- (7) MIL spec option 1, 2, and 3 part marking is not offered for the slash sheet 01, 02, 11, and 13 sizes

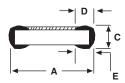
RESISTANCE	RESISTANCE TOLERANCE AND MULTIPLIERS													
		MULTIPLIER	VALUE											
± 0.5 %	± 1 %	± 2 %	MOLTIPLIER	RANGE (Ω)										
W	D	G	J	М	1	1 to 9xx								
Υ	E	Н	K	N	1000	1K to 9xxK								
Z	F	Т	L	Р	1 000 000	1M to 22M								
Examples: $38W8 = 38.8 \Omega \pm 10Y0 = 10 \text{ k}\Omega \pm 0$ $988W = 988 \Omega \pm 0$ $2Z13 = 2.13 \text{ M}\Omega \pm 0$.5 %).5 %	11D3 = 11. 10E0 = 10 I 332D = 332 2F21 = 2.2 51G0 = 51 10H0 = 10 33H0 = 33 22T0 = 22 I	$K\Omega \pm 1 \%$ $C\Omega \pm 1 \%$ $1 M\Omega \pm 1 \%$ $\Omega \pm 2 \%$ $k\Omega \pm 2 \%$ $k\Omega \pm 2 \%$	10K 560k 8L20 10M 10N 2P70	$0 = 15 \Omega \pm 5 \%$ $0 = 10 kΩ \pm 5 \%$ $K = 560 kΩ \pm 5 \%$ $K = 8.2 MΩ \pm 5 \%$ K = 10 Ω ± 10 % K = 10 Ω ± 10 %									



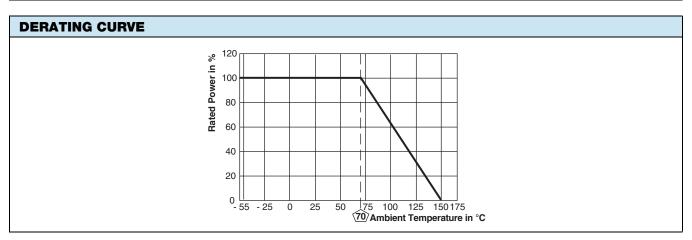
Vishay Dale

DIMENSIONS in inches (millimeters)





VISHAY DALE MODEL	MIL-PRF-55342 STYLE	SPEC:		B (WIDTH)	C (HEIGHT)	D (TOP TERM)	E (BOTTOM TERM)
RCWPM-0502	RM0502	01	0.055 ± 0.005 (1.40 ± 0.13)	0.023 ± 0.003 (0.58 ± 0.08)	0.015 ± 0.003 (0.38 ± 0.08)	0.010 ± 0.005 (0.25 ± 0.13)	0.015 ± 0.005 (0.38 ± 0.13)
RCWPM-550	RM0505	02	0.055 ± 0.005 (1.40 ± 0.13)	0.050 ± 0.005 (1.27 ± 0.13)	0.020 ± 0.005 (0.51 ± 0.13)	0.010 ± 0.005 (0.25 ± 0.13)	0.015 ± 0.005 (0.38 ± 0.13)
RCWPM-5100	RM1005	03	0.105 ± 0.005 (2.67 ± 0.13)	0.050 ± 0.005 (1.27 ± 0.13)	0.020 ± 0.005 (0.51 ± 0.13)	0.015 ± 0.005 (0.38 ± 0.13)	0.015 ± 0.005 (0.38 ± 0.13)
RCWPM-5150	RM1505	04	0.155 ± 0.005 (3.94 ± 0.13)	0.050 ± 0.005 (1.27 ± 0.13)	0.020 ± 0.005 (0.51 ± 0.13)	0.015 ± 0.005 (0.38 ± 0.13)	0.015 ± 0.005 (0.38 ± 0.13)
RCWPM-7225	RM2208	05	0.230 ± 0.005 (5.84 ± 0.13)	0.075 ± 0.005 (1.91 ± 0.13)	0.020 ± 0.005 (0.51 ± 0.13)	0.020 ± 0.005 (0.51 ± 0.13)	0.020 ± 0.005 (0.51 ± 0.13)
RCWPM-575	RM0705	06	0.080 ± 0.005 (2.03 ± 0.13)	0.050 ± 0.005 (1.27 ± 0.13)	0.020 ± 0.005 (0.51 ± 0.13)	0.016 ± 0.008 (0.41 ± 0.20)	0.015 ± 0.005 (0.38 ± 0.13)
RCWPM-1206	RM1206	07	0.125 ± 0.005 (3.18 ± 0.13)	0.063 ± 0.005 (1.60 ± 0.13)	0.020 ± 0.005 (0.51 ± 0.13)	0.015 ± 0.005 (0.38 ± 0.13)	0.015 ± 0.005 (0.38 ± 0.13)
RCWPM-2010	RM2010	08	0.197 ± 0.006 (5.00 ± 0.15)	0.098 ± 0.005 (2.49 ± 0.13)	0.020 ± 0.005 (0.51 ± 0.13)	0.020 ± 0.005 (0.51 ± 0.13)	0.020 ± 0.005 (0.51 ± 0.13)
RCWPM-2512	RM2512	09	0.250 ± 0.005 (6.35 ± 0.13)	0.124 ± 0.005 (3.15 ± 0.13)	0.020 ± 0.005 (0.51 ± 0.13)	0.020 ± 0.005 (0.51 ± 0.13)	0.020 ± 0.005 (0.51 ± 0.13)
RCWPM-1100	RM1010	10	0.105 ± 0.005 (2.67 ± 0.13)	0.100 ± 0.005 (2.54 ± 0.13)	0.020 ± 0.005 (0.51 ± 0.13)	0.015 ± 0.005 (0.38 ± 0.13)	0.015 ± 0.005 (0.38 ± 0.13)
RCWPM-0402	RM0402	11	0.039 ± 0.003 (0.99 ± 0.08)	0.020 ± 0.003 (0.51 ± 0.08)	0.013 ± 0.003 (0.33 ± 0.08)	0.010 ± 0.005 (0.25 ± 0.13)	0.010 ± 0.005 (0.25 ± 0.13)
RCWPM-0603	RM0603	12	0.063 ± 0.005 (1.60 ± 0.13)	0.032 ± 0.005 (0.81 ± 0.13)	0.018 ± 0.005 (0.46 ± 0.13)	0.012 ± 0.005 (0.30 ± 0.13)	0.015 ± 0.005 (0.38 ± 0.13)
RCWPM-0302	RM0302	13	0.034 ± 0.004 (0.86 ± 0.10)	0.021 ± 0.003 (0.53 ± 0.08)	0.013 ± 0.003 (0.33 ± 0.08)	0.007 ± 0.005 (0.18 ± 0.13)	0.008 ± 0.005 (0.20 ± 0.13)
RCWP-0201			0.024 ± 0.002 (0.61 ± 0.05)	0.012 ± 0.002 (0.30 ± 0.05)	0.009 ± 0.002 (0.23 ± 0.05)	0.006 ± 0.003 (0.15 ± 0.08)	0.006 + 0.002 - 0.004 (0.15 + 0.05 - 0.10)



CAGE CODE: 91637 and 2799A (formerly SH903)



Legal Disclaimer Notice

Vishay

Disclaimer

ALL PRODUCT, PRODUCT SPECIFICATIONS AND DATA ARE SUBJECT TO CHANGE WITHOUT NOTICE TO IMPROVE RELIABILITY, FUNCTION OR DESIGN OR OTHERWISE.

Vishay Intertechnology, Inc., its affiliates, agents, and employees, and all persons acting on its or their behalf (collectively, "Vishay"), disclaim any and all liability for any errors, inaccuracies or incompleteness contained in any datasheet or in any other disclosure relating to any product.

Vishay makes no warranty, representation or guarantee regarding the suitability of the products for any particular purpose or the continuing production of any product. To the maximum extent permitted by applicable law, Vishay disclaims (i) any and all liability arising out of the application or use of any product, (ii) any and all liability, including without limitation special, consequential or incidental damages, and (iii) any and all implied warranties, including warranties of fitness for particular purpose, non-infringement and merchantability.

Statements regarding the suitability of products for certain types of applications are based on Vishay's knowledge of typical requirements that are often placed on Vishay products in generic applications. Such statements are not binding statements about the suitability of products for a particular application. It is the customer's responsibility to validate that a particular product with the properties described in the product specification is suitable for use in a particular application. Parameters provided in datasheets and / or specifications may vary in different applications and performance may vary over time. All operating parameters, including typical parameters, must be validated for each customer application by the customer's technical experts. Product specifications do not expand or otherwise modify Vishay's terms and conditions of purchase, including but not limited to the warranty expressed therein.

Except as expressly indicated in writing, Vishay products are not designed for use in medical, life-saving, or life-sustaining applications or for any other application in which the failure of the Vishay product could result in personal injury or death. Customers using or selling Vishay products not expressly indicated for use in such applications do so at their own risk. Please contact authorized Vishay personnel to obtain written terms and conditions regarding products designed for such applications.

No license, express or implied, by estoppel or otherwise, to any intellectual property rights is granted by this document or by any conduct of Vishay. Product names and markings noted herein may be trademarks of their respective owners.