INDUCTORS

Inductors for power circuits Thin-film metal magnetic material TFM-ALVA series (for automotive)

AEC-Q200

TFM322512ALVA type



FEATURES

- O By using metal magnetic material with high Saturation magnetic flux density the excellent DC bias characteristics needed for inductors for power circuits can be achieved.
- With the same product shape and terminal structure as general chip parts it has excellent mounting stability characteristics and can also be mounted to general-purpose land patterns.
- O By using a closed magnetic circuit structure leakage flux is minimized.
- O The rated voltage of 40V is realized by design that emphasizes voltage resistance.
- Operating temperature range: -55 to +150°C (including self-temperature rise)

O Compliant with AEC-Q200

APPLICATION

O For automotive (headlights, electronic power steering, meter cluster, ADAS ECU, other)

PART NUMBER CONSTRUCTION

TFM	322512	ALV	A	4R7	М	Т	AA
	L×W×H dimensions	Characteristic	Automotive	Inductance	Inductance		
Series name	3.2x2.5x1.2 mm	type	use	(μH)	tolerance	Packaging style	Internal code

CHARACTERISTICS SPECIFICATION TABLE

L		L measuring frequency	DC resistar	ice	Rated cu	rrent*			Rated voltage	Part No.
					Isat		Itemp			
(µH)	Tolerance	(MHz)	(m Ω)max.	(m Ω)typ.	(A)max.	(A)typ.	(A)max.	(A)typ.	(V)max.	
1.0	±20%	1	37	30	4.6	5.1	4.0	4.4	40	TFM322512ALVA1R0MTAA
1.5	±20%	1	57	46	4.0	4.5	3.2	3.5	40	TFM322512ALVA1R5MTAA
2.2	±20%	1	77	64	3.3	3.6	2.7	3.0	40	TFM322512ALVA2R2MTAA
3.3	±20%	1	113	97	2.5	2.8	2.3	2.5	40	TFM322512ALVA3R3MTAA
4.7	±20%	1	151	127	2.2	2.5	1.9	2.1	40	TFM322512ALVA4R7MTAA
6.8	±20%	1	260	220	1.8	2.1	1.4	1.6	40	TFM322512ALVA6R8MTAA
10	±20%	1	360	305	1.6	1.8	1.2	1.4	40	TFM322512ALVA100MTAA

* Rated current: smaller value of either Isat or Itemp.

Isat: When based on the inductance change rate (30% below the initial L value)

Itemp: When based on the temperature increase (temperature increase of 40°C by self heating)

Please contact us for the rated current vs. temperature characteristics (derating) at a product temperature of 85°C or higher.


Measurement equipment

Measurement item	Product No.	Manufacturer	
L	4294A	Keysight Technologies	
DC resistance	Digital Milliohm Meter		
Rated current Isat	4285A+42841A+42842C	Keysight Technologies	

* Equivalent measurement equipment may be used.

TEMPERATURE RANGE, INDIVIDUAL WEIGHT

Operating temperature range*	Storage temperature range**	Individual weight		
–55 to +150 °C	–55 to +150 °C	0.052 g		
* Operating temperature range includes self-temperature rise.				



** The storage temperature range is for after the assembly.

A Please be sure to request delivery specifications that provide further details on the features and specifications of the products for proper and safe use. (1/4) Please note that the contents may change without any prior notice due to reasons such as upgrading.

20200823

inductor_automotive_power_tfm322512alva_en

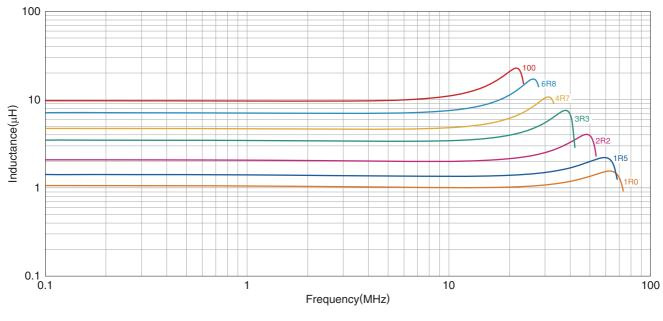
⊗TDK

INDUCTORS

公TDK

TFM322512ALVA type

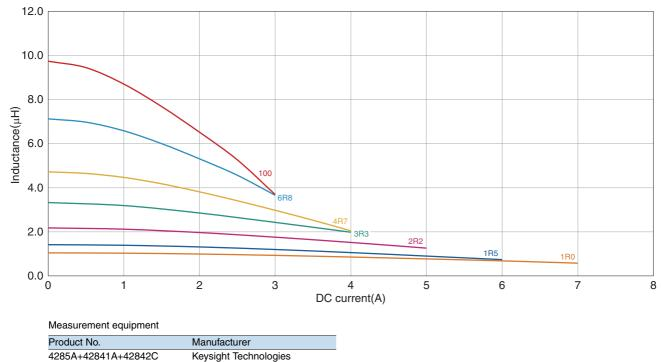
L FREQUENCY CHARACTERISTICS



Measurement equipment

Product No.	Manufacturer	
4294A	Keysight Technologies	
* Equivalent measurement equipment may be used.		

■ INDUCTANCE VS. DC BIAS CHARACTERISTICS



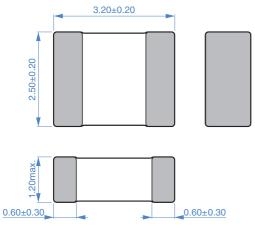
* Equivalent measurement equipment may be used.

A Please be sure to request delivery specifications that provide further details on the features and specifications of the products for proper and safe use. Please note that the contents may change without any prior notice due to reasons such as upgrading. (2/4)

INDUCTORS

TFM322512ALVA type

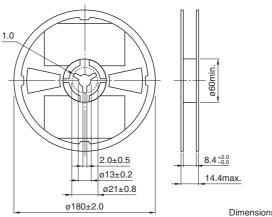
SHAPE & DIMENSIONS



Dimensions in mm

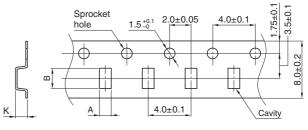
PACKAGING STYLE

REEL DIMENSIONS



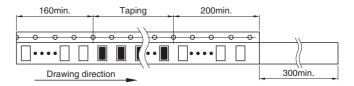
Dimensions in mm

TAPE DIMENSIONS



Dimensions in mm

Туре	А	В	К
TFM322512ALVA	2.8	3.5	1.4

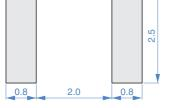


Dimensions in mm

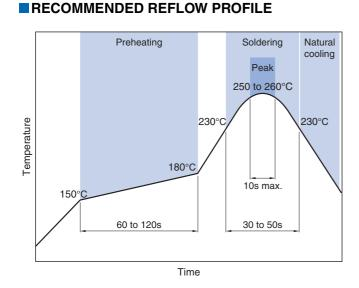
PACKAGE QUANTITY

Package quantity	2000 pcs/reel
------------------	---------------

RECOMMENDED LAND PATTERN



Dimensions in mm



A Please be sure to request delivery specifications that provide further details on the features and specifications of the products for proper and safe use. Please note that the contents may change without any prior notice due to reasons such as upgrading. (3/4)

20200823

REMINDERS FOR USING THESE PRODUCTS

Before using these products, be sure to request the delivery specifications.

SAFETY REMINDERS

Please pay sufficient attention to the warnings for safe designing when using this products.

	MINDERS
The storage period is within 6 months. Be sure to follow the stoless).	orage conditions (temperature: 5 to 40°C, humidity: 20 to 75% RH o
If the storage period elapses, the soldering of the terminal electr	rodes may deteriorate.
\bigcirc Do not use or store in locations where there are conditions such	as gas corrosion (salt, acid, alkali, etc.).
 Before soldering, be sure to preheat components. The preheating temperature should be set so that the tempera does not exceed 150°C. 	ture difference between the solder temperature and chip temperature
 Soldering corrections after mounting should be within the range If overheated, a short circuit, performance deterioration, or lifesp 	•
When embedding a printed circuit board where a chip is mount the overall distortion of the printed circuit board and partial disto	ed to a set, be sure that residual stress is not given to the chip due to ortion such as at screw tightening portions.
 Self heating (temperature increase) occurs when the power is design. 	turned ON, so the tolerance should be sufficient for the set therma
Carefully lay out the coil for the circuit board design of the non-n A malfunction may occur due to magnetic interference.	nagnetic shield type.
\bigcirc Use a wrist band to discharge static electricity in your body throu	ugh the grounding wire.
O Do not expose the products to magnets or magnetic fields.	
O Do not use for a purpose outside of the contents regulated in the	e delivery specifications.
telecommunications equipment, home appliances, amusement ment, measurement equipment, industrial robots) and to be used is mounted in a vehicle) or standard applications as general ele as general electronic equipment in automotive applications in ac while the said automotive or general electronic equipment includ usage methods, respectively. Other than automotive or automoti the applications listed below, whose performance and/or quality malfunction or defect could cause serious damage to society, pe Please understand that we are not responsible for any damage below or for any other use exceeding the range or conditions se	e or liability caused by use of the products in any of the applications
 (1) Aerospace/aviation equipment (2) Transportation equipment (electric trains, ships, etc.) (3) Medical equipment (4) Power-generation control equipment (5) Atomic energy-related equipment 	 (8) Public information-processing equipment (9) Military equipment (10) Electric heating apparatus, burning equipment (11) Disaster prevention/crime prevention equipment (12) Safety equipment (13) Other applications that are not considered general-purpose
(6) Seabed equipment	(10) Carlos applications that are not considered general parpeet

A Please be sure to request delivery specifications that provide further details on the features and specifications of the products for proper and safe use. (4/4) Please note that the contents may change without any prior notice due to reasons such as upgrading.