

MB1S~MB10S

SURFACE MOUNT GLASS PASSIVATED BRIDGE RECTIFIER

Feature

- Glass Passivated Die Construction
- Low Forward Drop
- High Current Capability
- High Surge Current Capability
- Designed for Surface Mount Application

Maximum Ratings and Electrical characteristics

Single-phase, half-wave, 60 Hz, resistive or inductive load .For capacitive load, derate current by 20%.

Parameter	Symbol	MB 1S	MB 2S	MB 4S	MB 6S	MB 8S	MB 10S	Units
Peak repetitive Reverse Voltage Working Peak Reverse Voltage DC Blocking Voltage	V _{RRM} V _{RWM} V _R	100	200	400	600	800	1000	V
RMS Reverse Voltage	V _{RMS}	70	140	280	420	560	700	V
Averager Rectified Output Current (Note 1) @T _{A=} 40°C Averager Rectified Output Current (Note 2) @T _{A=} 40°C	lo	0.5 0.8				A		
Non-Repetitive Peak Forward Surge Current 8.3ms Single Half Sine-Wave Superimposed on rated Load(JEDEC Method)	IFSM	30			A			
I ² t Rating for Fusing(t<8.3ms)	l ² t	3.7		A ² s				
Forward Voltage per element @ I _F =0.4A	V _{FM}	1.05		V				
Peak Reverse Current $T_{A=25^{\circ}C}$ at Rated DC Blocking Voltage $T_{A=125^{\circ}C}$	I _{RM}	10.0 500			μΑ			
Typical Junction Capacitance per leg (Note 3)	Cj	13			pF			
Typical Thermal Resistance per leg (Note 1)	R _{θJA} R _{⊝jl}	134 20		°C/W				
Operating and Storage Temperature Range	T _J ,T _{STG}	-55 to +150			°C			

Note:

- 1. Mounted on glass epoxy PC board with 1.3mm² solder pad.
- 2. Mounted on aluminum substrate PC board with 1.3mm² solder pad.
- 3. Measured at 1.0MHz and applied reverse voltage of 4.0V D.C.

Typical Characteristics

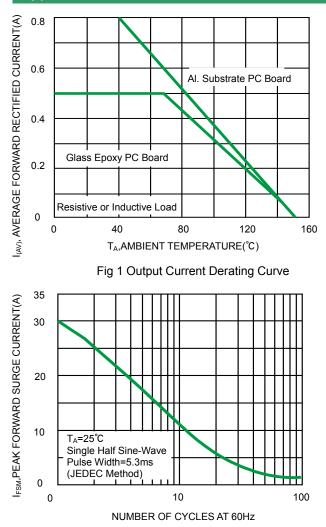
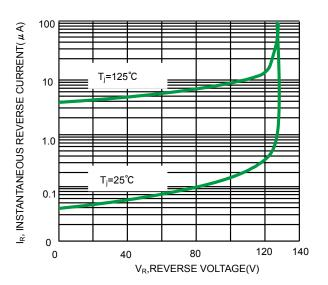
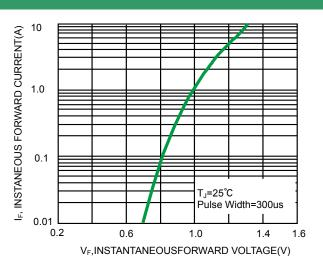
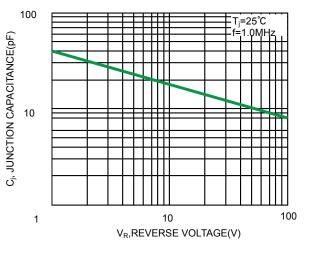


Fig 3.Maximum Peak Forward Surge Current(per leg)







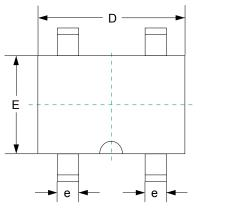


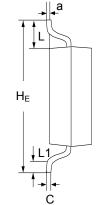


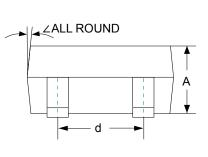
0

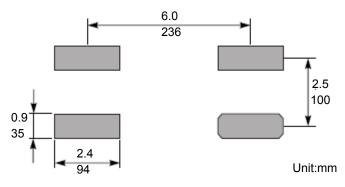
MB1S~MB10S

Product dimension (MBS)









Dim	Millimeters				
Dim	MIN	MAX			
А	2.20	2.60			
С	0.15	0.22			
D	4.50	5.00			
E	3.60	4.10			
H _E	6.40	7.00			
d	2.30	2.70			
е	0.50	0.70			
L	1.30	1.70			
L1	0.50	1.10			
а		0.20			
۷	7°				

Ordering information

Device	Package	Shipping
MB1S ~MB10S	MBS (Pb-Free)	3000 / Tape & Reel

IMPORTANT NOTICE

Q and **Prisemi** are registered trademarks of **Prisemi Electronics Co., Ltd** (Prisemi), Prisemi reserves the right to make changes without further notice to any products herein. Prisemi makes no warranty, representation or guarantee regarding the suitability of its products for any particular purpose, nor does Prisemi assume any liability arising out of the application or use of any product or circuit, and specifically disclaims any and all liability, including without limitation special, consequential or incidental damages. "Typical" parameters which may be provided in Prisemi data sheets and/or specifications can and do vary in different applications and actual performance may vary over time. All operating parameters, including "Typicals" must be validated for each customer application by customer's technical experts. Prisemi does not convey any license under its patent rights nor the rights of others. The products listed in this document are designed to be used with ordinary electronic equipment or devices, Should you intend to use these products with equipment or devices which require an extremely high level of reliability and the malfunction of with would directly endanger human life (such as medical instruments, aerospace machinery, nuclear-reactor controllers, fuel controllers and other safety devices), please be sure to consult with our sales representative in advance.

Website: http://www.prisemi.com For additional information, please contact your local Sales Representative. ©Copyright 2009, Prisemi Electronics Prisemi[®] is a registered trademark of Prisemi Electronics. All rights are reserved.