

Request Samples (>)



Check Inventory (>)





FEATURES

- AEC-Q200 Qualified
- Shielded construction
- Soft saturation
- High current density
- Designed for switching frequencies between 100KHz-2MHz







ELECTRICAL SPECIFICATIONS @ 25°C

PART NUMBER*	INDUCTANCE (uH)	TOLERANCE (%)	IRMS (A)	ISAT (A)	DC RESISTANCE (mΩ)		TYPE	
	(un)	(70)	(A)	(A)	TYP	MAX		
AMPLA7050Q-R40MT	0.40	20	23	31	3.1	3.7	Lead Frame	
AMPLA7050Q-R47MT	0.47	20	22	30	3.5	3.9	Lead Frame	
AMPLA7050Q-R56MT	0.56	20	20	27	3.6	4.2	Lead Frame	
AMPLA7050Q-R60MT	0.60	20	19	25	3.8	4.3	Lead Frame	
AMPLA7050Q-R68MT	0.68	20	18	24	4.0	4.5	Lead Frame	
AMPLA7050Q-R82MT	0.82	20	16.5	22	4.6	4.9	Lead Frame	
AMPLA7050Q-1R0MT	1.0	20	15	20	6.1	6.5	Lead Frame	
AMPLA7050Q-1R2MT	1.2	20	14	18	6.7	7.5	Lead Frame	
AMPLA7050Q-1R5MT	1.5	20	12	16.5	8.6	9.0	Lead Frame	
AMPLA7050Q-2R2MT	2.2	20	10	14	11.2	12.0	Lead Frame	
AMPLA7050Q-3R3MT	3.3	20	8	12	19.0	20.9	Lead Frame	
AMPLA7050Q-4R7MT	4.7	20	6.5	10	28.0	30.8	Lead Frame	
AMPLA7050Q-5R6MT	5.6	20	6	9.0	43.5	49.0	Lead Frame	
AMPLA7050Q-6R8MT	6.8	20	5.5	8.5	46.0	51.5	Lead Frame	
AMPLA7050Q-8R2MT	8.2	20	5	8.5	56.0	63.0	Lead Frame	
AMPLA7050Q-100MT	10.0	20	4	7.5	60.0	69.0	Lead Frame	
AMPLA7050Q-220MT	22.0	20	2.5	5.5	140	170.0	Lead Frame	

^{*} Please refer to Part Identification section

Test Conditions

Inductance: 100 kHz, 1 V, 0 Adc Humidity Range: 85 ± 2% RH

Temperature Rise Current: Current measured at Δ T of 40°C Saturation Current: Current measured at Δ L of 30%

GENERAL SPECIFICATIONS

Operating Temperature:

-55°C to +125°C with (40°C rise) Irms current.

Maximum Part Temperature: +125°C **Components Storage Temperature:**

-55°C to +125°C

Tape and Reel Packaging Temperature: -55°C to +80°C

MSL: Level 1

Not recommended for D.I. water

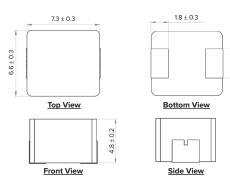
wash

MATERIALS

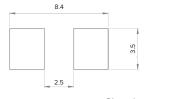
Core: Carbonyl Powder

Wire: Copper Terminal: Tin Plating Ink: Black Paint: Gray

PRODUCT DIMENSIONS



RECOMMENDED LANDING PATTERN



Dimensions: mm

 3.0 ± 0.3

PART BUILDER

AMPLA7050Q **1R0** Series Inductance* Tol. 1 Packaging²

1. Tolerance: M = 20% 2. Packaging: B = Bulk

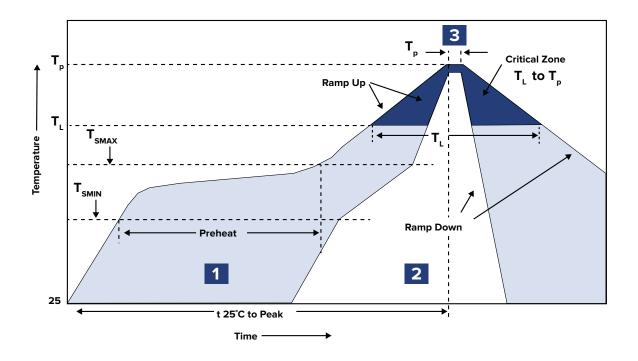
T = Tape and Reel (800pcs/reel)



^{*}Refer to Electrical Specification table



RECOMMENDED REFLOW PROFILE



ZONE	DESCRIPTION	TEMPERATURE	TIMES
1	Preheat	T _{smin} ~ T _{smax} 150°C ~ 200°C	60 ~ 180 sec.
2	Reflow	T _L 217°C	60 ~ 150 sec.
3	Peak Heat	T _₽ 260°C	10 sec. MAX



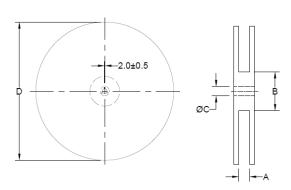


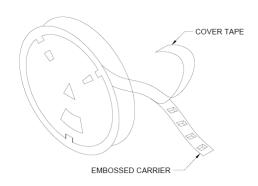
PACKAGING

Tape and Reel: 800 Units per Carton: 6,400 T&R per Carton: 8

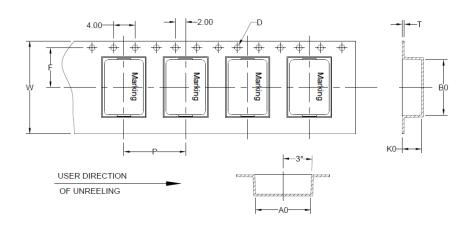
Weight per Carton: 13.0 kg Weight per Unit: 1.25 g

Carton Dimensions: 410 x 325 x 415 mm





TYPE	А	В	С	D
13" x 16 mm	16.4 +2/-0	100.0 ± 2.0	13.0 +0.5/-0.2	330.0



B _o	A _o	K _o	Р	W	F	Т	D
7.7 ± 0.1	7.0 ± 0.1	5.3 ± 0.1	12.0 ± 0.1	16.0 ± 0.3	7.5 ± 0.1	0.35 ± 0.05	1.5 ± 0.1

Dimensions: mm

This product is commercial off-the-shelf (COTS) and not specifically designed for automotive, military, aviation, aerospace, implantable, life-dependent medical or safety applications. This product is not recommended for use in any application requiring high reliability in which component failure could result in loss of life and/or property damage without prior written approval from Abracon. Specifications are subject to change without notice. Contact Abracon for more information.



Headquarters:

5101 Hidden Creek Ln Spicewood TX 78669 Phone: 512-371-6159 | Fax: 512-351-8858