SMD Power Inductor

201610CDMCD/DS







Description

- Metal compound molding type construction
- · Magnetically shielded
- Low audible core noise
- Suitable for large current.
- LxWxH:2.2x1.8x1.0mm Max.
- Product weight: 28mg (Ref.)
- Moisture Sensitivity Level: 1

Environmental Data

- Operating temperature range: -55°C~+125°C (including coil's self temperature rise)
- Storage temperature range: -55°C~+125°C

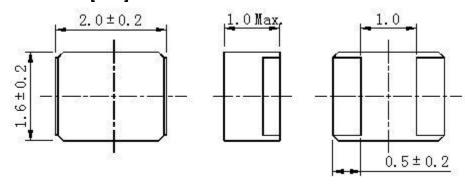
Packaging

- · Carrier tape and reel packaging.
- 3000Pcs per reel

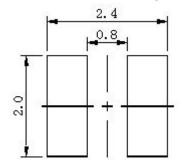
Applications

- DC/DC converter for CPU in Notebook PC. Smartphones, LCD displays, HDDs, DVDs, DVCs, DSCs, PDAs ect..
- Thin type on-board power supply module for exchanger VRM for server.
- Low profile, high current power supplies.
- Battery powered devices.

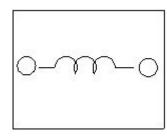
Dimension - [mm]




Recommended Land pattern - [mm]



Wire Connection







SMD Power Inductor









Electrical Characteristics

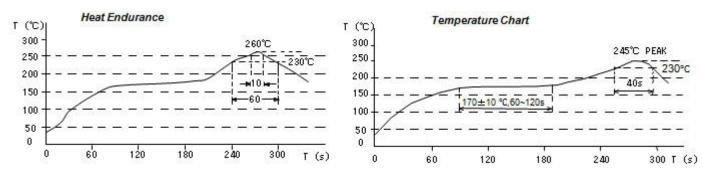
Part Number	Inductance [Within] (μΗ) ※1	D.C.R. at 20°C Max.(Typ.) (mΩ)	Saturation Current (A) Max.(Typ.) ※2	
201610CDMCDDS-R24MC	0.24 ± 20%	20.00 (16.00)	6.10 (7.20)	(6.30)
201610CDMCDDS-R47MC	0.47 ± 20%	32.00 (26.00)	4.80 (5.30)	(4.60)
201610CDMCDDS-R68MC	0.68 ± 20%	43.00 (36.00)	3.60 (4.20)	(4.20)
201610CDMCDDS-1R0MC	1.00 ± 20%	57.00 (48.00)	3.00 (3.50)	(3.30)

^{※1} Measuring frequency Inductance at 1MHz,0.1V

3 Temperature rise current: The actual value of D.C. current when the temperature of coil becomes

 $\Delta T=40^{\circ}C$ (Ta=25°C).(Test board condition: FR4, Copper=70 μ m, four-layer PWB t=1.6mm)

Solder Reflow Condition



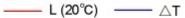
^{*2} Saturation current: This indicates the actual value of D.C. current when the inductance becomes 30% lower than its initial value.

SMD Power Inductor

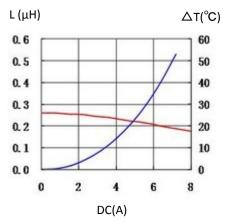




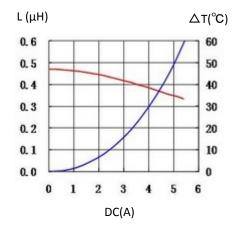
Saturation Current & Temperature Rise Graph





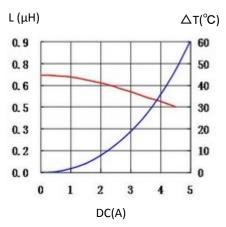


2. 201610CDMCDDS-R47MC

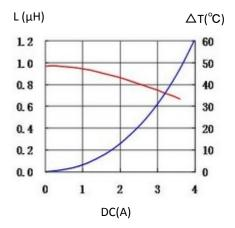


3. 201610CDMCDDS-R68MC

Sumida



4. 201610CDMCDDS-1R0MC





For sales office information, please <u>click here</u> to visit our website.

Note: This specification is subject to change without notice. Please contact your nearest sales office for updated information when placing an order.