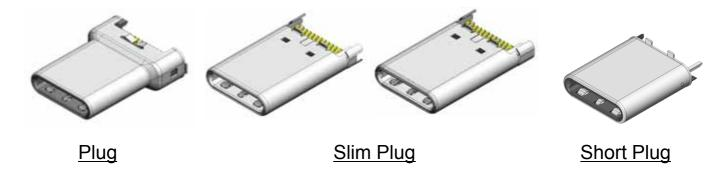


USB Type-C[®] Connector DX07 Series Plug

CONNECTOR
MB-0301-6
Jan 2023

RoHS Compliant



Overview

The DX07 Series connectors are compliant with the USB Type-C[®] specification which is a popular standard interface for various devices and applications.

This product can be used for dongles and USB Type-C harnesses (C to C / A / B / μB and others)

Note) USB Type-C®, USB-C® are trademarks of USB Implementers Forum.

Applicable Markets

Smartphones, tablets, PCs, high-definition camcorders, digital still cameras (single-lens reflex, compact), and others

Features

- ■Compatible with Universal Serial Bus Type-C Specification Release 2.2
- ■Compatible with 10Gbps SuperSpeed Plus communication. (USB 3.2 Gen 2)
- ■Compatible with USB Power Delivery Extended Power Range (240W (5A/48V) maximum)
- ■Symmetric interface which allows for the plug to be inserted upside down or right side up
- ■Superior EMI / EMC characteristics.
- ■Designed for high mechanical strength.
- ■Superior lock structure with high durability and clear click feeling during mating.
- ■Easy to insert with a smooth "R" on the tip of the mating area of the metal outer shell.

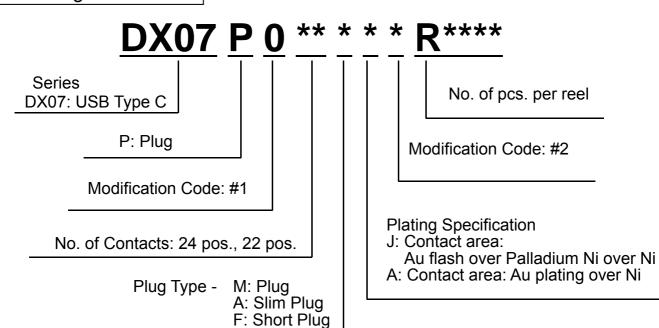
Features Specific to Short Plug

- ■Compatible with USB 80Gbps communication. (USB4)
- ■Adopted as the official test fixture golden plug used for USB4 receptacle certification testing.
- ■Deep drawn shell leads to approximately 2mm reduction in depth which allows for miniaturization of the plug hood and improved cable designs.
- ■Compatible with USB4 GEN3 PLUG CONNECTOR HIGH SPEED DESIGN GUIDE

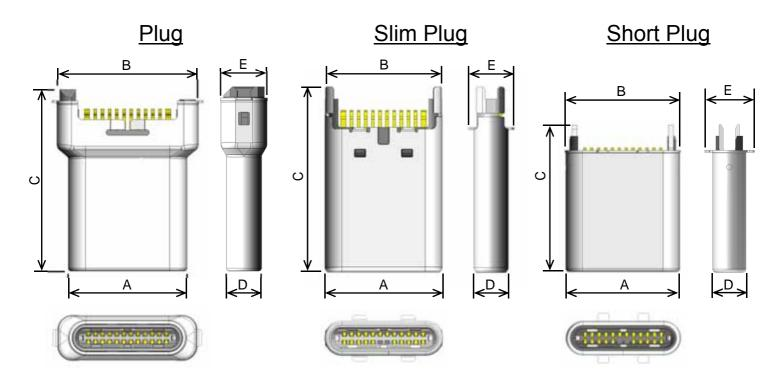
General Specifications

| | Plug | Slim | Plug | Short Plug | |
|---------------------------------------|----------------------------|----------------------------------|-----------------|-------------|--|
| Part Number | DX07P024MA2 | DX07P024AJ5 | DX07P022AA6 | DX07P022FA1 | |
| Number of Contacts | 24 pc | osition | 22 position | | |
| | V _{BUS} (Terminal | No. A4, A9, B4, B9) | DC 5A(Total) | | |
| Rated Current | GND (Terminal | No. A1,A12,B1,B12) | DC 6.25A(Total) | | |
| | V _{CC} | _{onn} (Terminal No. B5) | DC 1.25A | | |
| | | Others | DC 0.25A/pin | | |
| Rated Voltage | 48Vrms | | | | |
| USB Certification | Certified | | | | |
| TID | 1916 | 5,210,000,067 | 979 | 4025 | |
| Contact Resistance | 40mΩ max. (initial) | | | | |
| Dielectric Withstanding Voltage | 100Vrms for 1 minute | | | | |
| Insulation Resistance | 100MΩ (initial) | | | | |
| Mating Durability | 10,000 times | | | | |
| Operating Temperature Range | -40°C ~ +85°C | | | | |

Ordering Information



Outer Dimensions



Unit: mm

| Part Number | | Dimension | | | | | | Note | | |
|---------------------------|---------------|-----------|-----------|------|-----|------|------|------|-----|----------------|
| | | Α | В | С | D | Е | F | G | Н | Note |
| Plug DX07P024MA2 | | 8.25 | 9.8 | 12.7 | 2.4 | 3.35 | 10.5 | 1 | 3.2 | Drawn shell |
| Slim Plug DX07P024AJ5 | | | 3.25 8.19 | 13 | | 3.2 | 8.5 | | | - |
| Slim Plug DX07P022AA6 | C. The second | | | | | | | | | - |
| Short Plug DX07P022FA1 | | | 8.35 | 10.7 | | 3.6 | 8.3 | | 3.6 | Drawn shell |

<With Protection Cap>
* Plug will be packaged with the protection cap on.



Technical Documents

| Part Number | Drawing Number | Specifications | Handling Instructions | Reel Packaging Quantity | |
|---------------------------------|----------------------|----------------|--------------------------|-------------------------------|--|
| DX07P024MA2 DX07P024MA2R1500 | SJ121849 SJ121850 | | JAHL-30353-4 | 1 500 | |
| DX07P024AJ5 DX07P024AJ5R1500 | SJ118710 SJ118711 | JACS-30353 | JAHL-30353 | 1,500 | |
| DX07P022AA6 DX07P022AA6R2000 | SJ121220 SJ121221 | | JAHL-30353-6 | 2,000 | |
| DX07P022FA1 DX07P022FA1R1800 | SJ122510 SJ122511 | JACS-30353-33 | JAHL-30353-33 | 1,800 | |

Remarks: Large selection of other connector variations available in DX07 Series Please refer to the chart below for brochures.

| Brochure Number | ber Brochure Name | |
|--|--------------------------------------|--|
| MB-0297-* | DX07 SMT Contact Receptacle | |
| MB-0333-* | DX07 Waterproof Receptacle | |
| MB-0335-* | DX07 Hybrid Contact Receptacle | |
| MB-0336-* | DX07 Vertical Receptacle | |
| MB-0350-* | DX07 16-position Receptacle | |
| MB-0362-* | DX07 USB4 Gen3 Compatible Receptacle | |
| MB-0324-* | DX07 Harness | |
| MB-0332-* | DX07 Vertical Plug | |
| 11. 4 1. 1. 4. 1. 1. 1. 4. 1. 1. 1. 4. 1. 1. 1. 4. 1. 1. 1. 4. 1. 1. 1. 4. 1. 1. 1. 4. 1. 1. 1. 4. 1. 1. 1. 4. 1. 1. 1. 4. 1. 1. 1. 4. 1. 1. 1. 4. 1. 1. 1. 1. 4. 1. 1. 1. 4. 1. 1. 1. 4. 1. 1. 1. 4. 1. 1. 1. | | |

Note: The asterisk (*) stands for revision number.

Notice:

- 1. The values specified in this brochure are only for reference. The products and their specifications are subject to change without notice. Contact our sales staff for further information before considering or ordering any of our products. For purchase, a product specification must be agreed upon.
- 2. Users are requested to provide protection circuits and redundancy circuits to ensure safety of the equipment, and sufficiently review the suitability of JAE's products to the equipment.
- 3. The products presented in this brochure are designed for the uses recommended below. We strongly suggest you contact our sales staff when considering use of any of the products in any other way than the recommended applications or for a specific use that requires an extremely high reliability.
- (1) Applications that require consultation:
- (i) Please contact us if you are considering use involving a quality assurance program that you specify or that is peculiar to the industry, such as:

Automotive electrical components, train control, telecommunications devices (mainline), traffic light control, electric power, combustion control, fire prevention or security systems, disaster prevention equipment, etc.

(ii) We may separately give you our support with a quality assurance program that you specify, when you think of a use such as:

Aviation or space equipment, submarine repeaters, nuclear power control systems, medical equipment for life support, etc.

(2) Recommended applications include:

Computers, office appliances, telecommunications devices (terminals, mobile units), measuring equipment, audiovisual equipment, home electric appliances, factory automation equipment, etc.

Japan Aviation Electronics Industry, Limited

* The specifications in this brochure are subject to change without notice. Please contact JAE for information.