HALOGEN

**FREE** 



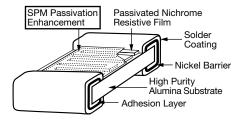


# Precision Low TCR Thin Film Resistor, Surface Mount Chip, ± 5 ppm/°C TCR, 0.01 % Tolerance



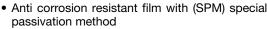
Vishay's proven precision thin film wraparound resistors will meet your exact requirements. These resistors are ideal for precision applications requiring low noise, stability, ultra low temperature coefficient of resistance, and low voltage coefficient. The chip resistors are available in any resistance ohmic value in the range specified below.

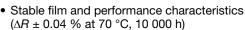
### **CONSTRUCTION**



### **FEATURES**

- TCR of ± 5 ppm/°C standard
- Tolerances to ± 0.01 %







- Very low noise and voltage coefficient (< -30 dB, 0.1 ppm/V)</li>
- UL 94 V-0 flame resistant
- Material categorization: for definitions of compliance please see <a href="https://www.vishay.com/doc?99912"><u>www.vishay.com/doc?99912</u></a>

#### Note

\* This datasheet provides information about parts that are RoHS-compliant and / or parts that are non RoHS-compliant. For example, parts with lead (Pb) terminations are not RoHS-compliant. Please see the information / tables in this datasheet for details

#### TYPICAL PERFORMANCE

	ABSOLUTE	
TCR	5	
TOL.	0.01	

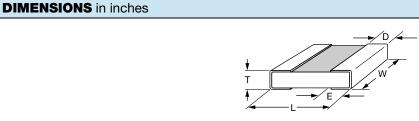
STANDARD ELECTRICAL SPECIFICATIONS			
TEST	SPECIFICATIONS	CONDITIONS	
Material	Passivated nichrome	-	
Resistance Range	100 Ω to 3 MΩ	-	
TCR: Absolute	± 5 ppm/°C to ± 10 ppm/°C	-55 °C to +125 °C	
Tolerance: Absolute	± 0.1 % to ± 0.01 %	+25 °C	
Stability: Absolute	ΔR ± 0.02 %	2000 h at 70 °C	
Stability: Ratio	-	-	
Voltage Coefficient	± 0.1 ppm/V (typical)	-	
Working Voltage	75 V to 200 V	-	
Operating Temperature Range	-55 °C to +125 °C	-	
Storage Temperature Range	-55 °C to +150 °C	-	
Noise	< -35 dB (typical)	-	
Shelf Life Stability: Absolute	ΔR ± 0.01 %	1 year at +25 °C	

COMPONENT RATINGS				
CASE SIZE	POWER RATING (mW)	WORKING VOLTAGE (V)	RESISTANCE RANGE ( $\Omega$ )	
0603	150	75	100 to 130K	
0805	250	100	100 to 260K	
1206	400	200	100 to 775K	
2010	800	200	150 to 2M	
2512	1000	200	200 to 3M	

Revision: 18-Oct-2019 1 Document Number: 60030

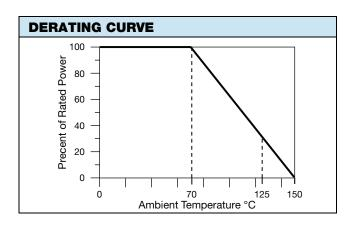


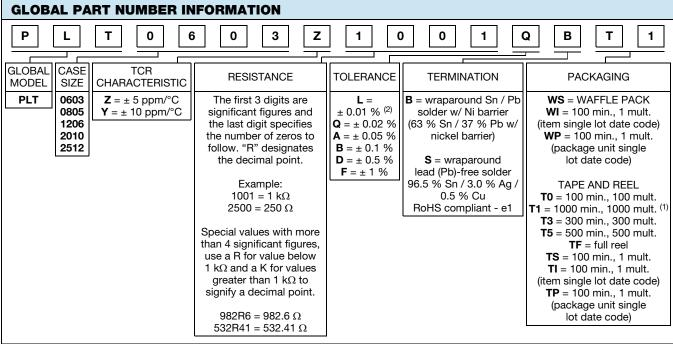
## Vishay Dale Thin Film



CASE SIZE	TERM	L	w	Т	D	E
0603	B, S	0.064 ± 0.006	$0.032 \pm 0.005$	0.020 max.	0.012 ± 0.005	0.015 ± 0.005
0805	B, S	$0.080 \pm 0.006$	$0.050 \pm 0.005$	0.015 to 0.033	0.016 ± 0.008	0.015 ± 0.005
1206	B, S	0.126 ± 0.008	0.063 ± 0.005	0.015 to 0.033	0.020 +0.005 / -0.010	0.020 +0.005 / -0.010
2010	B, S	0.209 ± 0.009	0.098 ± 0.005	0.015 to 0.033	0.020 ± 0.005	0.020 ± 0.005
2512	B, S	0.259 ± 0.009	0.124 ± 0.005	0.015 to 0.033	0.020 ± 0.005	0.020 ± 0.005

ENVIRONMENTAL TESTS - TYPICAL			
ENVIRONMENTAL TEST	10 kΩ ΔR ± (%)	100 kΩ ΔR ± (%)	
Thermal Shock	0.02	0.02	
Short Time Overload	0.01	0.01	
Low Temperature Operation	0.01	0.01	
Resistance to Solder Heat	0.01	0.01	
Moisture Resistance	0.02	0.02	
High Temperature Exposure	0.02	0.02	
Load Life (10 000 h, +70 °C)	0.04	0.04	
TCR	± 5 ppm/°C	± 5 ppm/°C	





#### Notes

- (1) Preferred packaging code
- $^{(2)}\,$  L and Q tolerances are available only for resistance values > 250  $\Omega$



## **Legal Disclaimer Notice**

Vishay

## **Disclaimer**

ALL PRODUCT, PRODUCT SPECIFICATIONS AND DATA ARE SUBJECT TO CHANGE WITHOUT NOTICE TO IMPROVE RELIABILITY, FUNCTION OR DESIGN OR OTHERWISE.

Vishay Intertechnology, Inc., its affiliates, agents, and employees, and all persons acting on its or their behalf (collectively, "Vishay"), disclaim any and all liability for any errors, inaccuracies or incompleteness contained in any datasheet or in any other disclosure relating to any product.

Vishay makes no warranty, representation or guarantee regarding the suitability of the products for any particular purpose or the continuing production of any product. To the maximum extent permitted by applicable law, Vishay disclaims (i) any and all liability arising out of the application or use of any product, (ii) any and all liability, including without limitation special, consequential or incidental damages, and (iii) any and all implied warranties, including warranties of fitness for particular purpose, non-infringement and merchantability.

Statements regarding the suitability of products for certain types of applications are based on Vishay's knowledge of typical requirements that are often placed on Vishay products in generic applications. Such statements are not binding statements about the suitability of products for a particular application. It is the customer's responsibility to validate that a particular product with the properties described in the product specification is suitable for use in a particular application. Parameters provided in datasheets and / or specifications may vary in different applications and performance may vary over time. All operating parameters, including typical parameters, must be validated for each customer application by the customer's technical experts. Product specifications do not expand or otherwise modify Vishay's terms and conditions of purchase, including but not limited to the warranty expressed therein.

Hyperlinks included in this datasheet may direct users to third-party websites. These links are provided as a convenience and for informational purposes only. Inclusion of these hyperlinks does not constitute an endorsement or an approval by Vishay of any of the products, services or opinions of the corporation, organization or individual associated with the third-party website. Vishay disclaims any and all liability and bears no responsibility for the accuracy, legality or content of the third-party website or for that of subsequent links.

Except as expressly indicated in writing, Vishay products are not designed for use in medical, life-saving, or life-sustaining applications or for any other application in which the failure of the Vishay product could result in personal injury or death. Customers using or selling Vishay products not expressly indicated for use in such applications do so at their own risk. Please contact authorized Vishay personnel to obtain written terms and conditions regarding products designed for such applications.

No license, express or implied, by estoppel or otherwise, to any intellectual property rights is granted by this document or by any conduct of Vishay. Product names and markings noted herein may be trademarks of their respective owners.