规格承认书

Specification for approval

客户名称:

(Customer Name)

产品名称: 铝电解电容

(Product Name) Aluninum Electrolytic Capacitor

客户料号:

(Customer part number)

科尼盛料号: SHG50V3.3UF03EC0984

(KNSCHA number) SHG50V3.3UF03EC0984

型号规格: 50V3.3UF 5*11mm KNSCHA SHG

(Specifications) 50V3.3UF 5*11mm KNSCHA SHG

	制造				
	(Manufacture	?)			
	Approval				
拟制	审 核	核准			
(Fiction)	(Chief)	(Approval)			
刘淑芬	刘军军	徐贵南			

	客 户	
	(Customer)	
	Approval	
检 验	审 核	核准
(Inspect)	(Chief)	(Approval)

东莞市科尼盛电子有限公司

DONG GUAN KNSCHA ELECTRONICS CO.,LTD.

No. 8th floor, A3 building, R&D center (Phase I),

Songshan Lake Intelligent Valley, Liaobu Town, Dongguan City.

TEL:0769-83698067 81035570 FAX: 0769-83861559

Email: sales@knscha.com Website: http://www.knscha.com



Aluminum Electrolytic Capacitors

Item Name	Rating	Case size	KNSCHA Lifetime
SHG50V3.3UF03EC0984	50V3.3 μ F	Ф5*11L	10000 hours

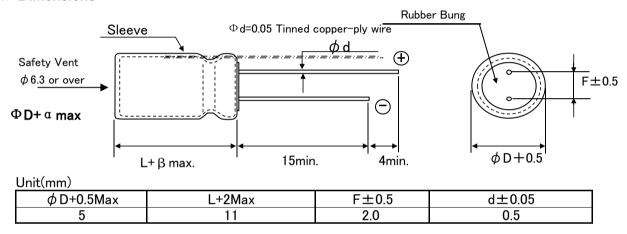
1. Operating Temp. Range

−40°C	~	+ 105℃	

2. Electrical Characteristics

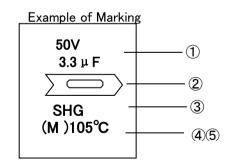
Table 1							
Rated Voltage VDC	Surge Voltage VDC	Nominal Static Capacitance (μ F)	Tolerance on Capacitance(%) 20°C 120Hz	Dissipatio n Factor (tan δ)max	Leakage Current 2min. 20°C (μ A)max	Permissible Ripple Current (mArms)max 105°C120Hz	Impedance(Ω) 100KHZ 20°C
50	63	3.3	-20 ~ +20	0.10	3	45	3.8

3. Dimensions



4. Marking

Following items are printed with golden color on black color sleeve



- 1 Rated voltage & Nominal Capacitance
- 2 Polarity (negative)
- 3 Trade Mark
- 4 Symbol of Capacitance Tolerance (M)
- 5 Max Operating Temp.

5.MULTIPLIER FOR RIPPLE CURRENT

1. Frequency Coefficient

Freq.(Hz)	60 (50)	120	300	1K	10K
0.1-47	0.75	1.00	1.35	1.55	2.00
68-680	0.80	1.00	1.25	1.34	1.50
1000-22000	0.85	1.00	1.10	1.13	1.15

2. Temperature Coefficient

· ·	1 emperator e e e e martiere me						
	Ambient	40	60	70	85	105	
	Temperature(°C)	40	00	70	65	103	
	Coefficient	2.40	2.10	1.78	1.65	1.00	

6. Characteristics

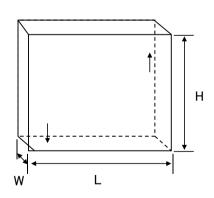
No.	Item	Perfo	rmance	Test Method
1	Leakage Current	I= 3.0 μA I= Max Leakage Curre C=Ctatic Capacitor: \	ent	Protection Resistor : 1000±10Ω Applied Volt : Rated Voltage Mesauring time : 2minutes
2	Static Capacitance	2.64 \sim 3.96 $$ μ F	-	Measured Frequency : 120Hz±20% Measured Voltage ≤ 0.5Vrms, 1.5 ~ 2.0VDC
3	Dissiption Factor (tanδ)	0.10 and Under		Same as condition of Capacitors
4	High Temp. Load Charac- teristics	Cap. Change ≤ ± Dissipation Factor ≤2	he value specified in Table 1 ±20% of initial value 00% of value specified in Table remarkable abnormality	Test Temp.: 105±2°C Applied voltage: Rated voltage Test Time :2,000 hours +72, -0 hours
5	High Temp. no load Charac- teristics	Cap. Change ≦∃ Dissipation Factor ≦2	he value specified in Table 1 £20% of initial value 00% of value specified in Table remarkable abnormality	Test Temp.: 105±2°C No voltage applied Test Time :1000 hours +24, -0 hurs
6	Terminal Strength	Tensile Strength Bending Strength	45N {4.5kg} 25N {2.5kg}	Keeping time Tensile 1∼5sec Bending 30±5sec
7	Impedance Ratio	W V Z-25°C/Z+20 Z-40°C/Z+20		
8	Temperature Charac – teristics	2,3 Impedance Ratio 5 Cap, Change After the capacitor is	Performance less than the value mention ≤±25% against value in st s held at tempereture of each st ture stability, measure perform	tage 4 2 -25±3; 3 -25±3; 4 20±2 5 105±2
9	Surge Voltage	Item Leakage Current Cap, Change Dissipation Factor Appearance Test Temp. 15~35°C Voltage apply. 1,000time	Perforemance ≤ the initial specified value ≤ ±15% against value be ≤ the initial specified value No remakable abnormalit Test volt. Surge Volt.Ses of chage for 30±5sec, und	efore test ue ty Specified in 2

6-2. Characteristics

No.	Item	Performance	Test Method	
10	Vibration Resistance	Capacitance Stability required Cap. Change ≤±5% of the initial specifi Appearance No remarkable abnormali Frequency: 10~55Hz/1min. Width of vibrat Y and Z directions, each for 2 hours (Total	ity tion, 1.5mm Direction and duration X,	
11	Solderbility	3/4 area of surrounding directions of surface should be covered with new solder.	Solder: Sn-Ag, Sn-Cu Type Soldering Temp: 240±5°C Dipping degree: 2~2.5mm Flux: Ethanol solution (JIS K8101) or Isopropylalchol (JIS K8839) solution of Rosin (JIS K5902)	
12	Resistance to Soldering	Leakage Current ≦ Initial specified value Cap. Change ≦ ±10% of initial value Dissipation Factor ≦ Initial specified in value Appearance No remarkable abnormality	Soldering Temp. 280±5°C Soldering Time . 10±1sec.	
13	Resistance to Humidity	Leakage Current ≦ Initial specified value Cap. Change ≦ ±15% of initial value Dissipation Factor ≦ Initial spesified value Appearance No remarkable abnormality	Test Temp.: 40±2°C Humidity 90∼95% Test Time: 500 ± 8 hours After the above condition,restored to normal temp, and then measured.	
14	Perssure valve moment charact– erstics	There must not be thing ignition, scattering the resolution that that case works safely	Dcmethod: impress the reverse voltage and of 1A, I cancel an electric current.	

7 Packing method

Packaging shape, size, quantity



Component	Quanity
size	per
5*11	40000pcs.

Related Standards JIS C 5141

- ① Item name
- 2 Series name
- 3 Rated Voltage
- 4 Nominal Static Capacitance
- 5 Case size
- 6 Lot No.Quantity

10 Leakage

current

<Condition>

Connecting the capacitor with a protective resistor $(1k\Omega\pm10\Omega)$ in series for

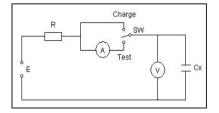
2 minutes, and then, measure leakage current.

<Criteria

I : Leakage current (μA)

I (μ A) \leq 0.01CVor 3 (μ A) whichever is greater, measurement circuit refer to right drawing.

C: Capacitance (µF)



11 Soldeing

11-1 Soldering by soldering iron

Temperature of iron top: 270~350°C Operating time: within 3 sec.

11-2 Flow soldering.

Preheat: PCB surface temperature 120°C±5°C

Solder Temp: 260°C±5°C Solder Dipping Temp.: 2~4sec.

12 Cleaning of PC boad after soldering

Using follwing solvents is possible but make sure following condition

IPA or Alcoholic agent like Pinealpha ST-100S, Cleanthrough 750H, 750L, 710M, 750K, or Technocare FRW-14~17

- ① Cleaning should be made by ultrasonic within 5min, at the temperature less then 60°C.
- ② Control of pollution is necessary (conductivity,pH, specific gravity, water volume)
- ③ Please do not keep near cleaning agent. Please do not store in air-tight container. Please let it dry by hot air at the temperature less than maximum operating temp.

13 The situation of using

Please do not use a condenser in the next use environment.

- 1 One circumference environment(weatherability) condition.
- (a) Direct water salt water and environment oil works or become a dew condensation state.
- (b) Environment full of harmful gas (a hydrogen chloride, sulfurous acid. nitrous acid hydrochloric acid, ammonia).
- (c) Ozone, infrared rays and the environment where radioactive rays are done collation of
- ② Vibration shock condition is extreme environment more than rule ranges of delivery specifications.

14 A country of origin

A country of origin of an KNSCHA SHG series alminum electrolysis condenser of specifications:

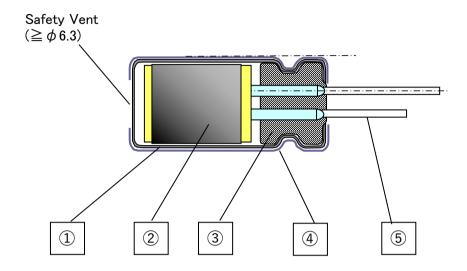
China

15 Effective life for storage

Storage conditions:

- ① Temperature range must be between 5-35°C
- 2 Relative humidity must be less than 75%
- 3 Must be stored indoor
- 4 Must be free from water, oil or salt water
- (5) Must be free from toxic gasses (hydrogen sulfide, sulfurous acid, chlorine, ammonium, etc.)
- 6 Must be free from ozone, ultraviolet rays or any other radiation
- 7 Must be kept in capacitor original package

Aluminum Electrolytic Capacitor SHG Series Structure



No.	Name	Material
1	Case	Aluminum
	Element (Electrode)	High Purity Aluminum foil
2	(Separator)	Manila hemp pulp
	(Electrolyte)	
3	Rubber Bung	Synthetic Rubber
4	Sleeve	PET
⑤	Lead Wire	Tin plated Steel Wire

Controls of ozone layer destructive chemical materials

Regulated materials: CFCs, Halon, Carbon Tetrachloride, 1.1.1-Trichloroethane The products and parts do not include the above materials

The products and parts are not used the above materials on process.

The products and parts are not used PBBOs (Poly Bromo Bi-phenyl Oxides).

All materials are mentioned as existing chemical material in the "Law of examine and control of Production of Chemical Material"

The products are not listed in Appendix 1 of Export Trade Rule and Regulation

A condenser of this series supports RoHS regulation.