Photomicrosensor with Slim Cable (Non-modulated) EE-SX77/87

CSM_EE-SX77_87_DS_E_7_6

Slim, Compact Photomicrosensor that is still easy to use.

- Compact, thin profile enables dense mounting.
- Indicator is visible from both sides.
- Wide operating voltage range: 5 to 24 VDC



For the most recent information on models that have been certified for safety standards, refer to your OMRON website.



Be sure to read Safety Precautions on

Ordering Information

Pre-wired Models	Infrared light
-------------------------	----------------

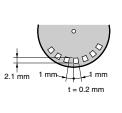
Appearance	Sensing method	Cable length	Sensing distance		Output configuration	Indicator mode	Model	
							NPN output	PNP output
Standard					Dark-ON	Incident light	EE-SX770 2M	EE-SX770P 2M
44						No incident light	EE-SX770A 2M	EE-SX770R 2M
O DETERMINED TO THE PARTY OF TH				Light ON	Incident light	EE-SX870 2M	EE-SX870P 2M	
					Light-ON	No incident light	EE-SX870A 2M	EE-SX870R 2M
L-shaped	-	ı			D. J. ON	Incident light	EE-SX771 2M	EE-SX771P 2M
Through-beam type (with slot)	2 m		5 mm (slot width)	Dark-ON	No incident light	EE-SX771A 2M	EE-SX771R 2M	
				Limbs ON	Incident light	EE-SX871 2M	EE-SX871P 2M	
II	<u></u>	Ì			Light-ON	No incident light	EE-SX871A 2M	EE-SX871R 2M
T-shaped					Dark-ON	Incident light	EE-SX772 2M	EE-SX772P 2M
						No incident light	EE-SX772A 2M	EE-SX772R 2M
					Light-ON	Incident light	EE-SX872 2M	EE-SX872P 2M
						No incident light	EE-SX872A 2M	EE-SX872R 2M

OMRON

Ratings and Specifications

	Туре	Standard	L-shaped	T-shaped			
	NPN models	EE-SX770/EE-SX870 EE-SX770A/EE-SX870A	EE-SX771/EE-SX871 EE-SX771A/EE-SX871A	EE-SX772/EE-SX872 EE-SX772A/EE-SX872A			
Item	PNP models	EE-SX770P/EE-SX870P EE-SX770R/EE-SX870R	EE-SX771P/EE-SX871P EE-SX771R/EE-SX871R	EE-SX772P/EE-SX872P EE-SX772R/EE-SX872R			
Sensing distance	;	5 mm (slot width)					
Sensing object		Opaque: 2 × 0.8 mm min.					
Differential distar	nce	0.025 mm					
Light source		GaAs infrared LED with a peak wave	ength of 940 nm				
Indicator		Light indicator (red) (turns ON when I	ight is interrupted for models with A or	R suffix)			
Supply voltage		5 to 24 VDC ±10%, ripple (p-p): 10%	max.				
Current consump	otion	12 mA max.					
Control output Control output OFF PNP open collector: 5 to 2 50 m			5 to 24 VDC, 100 mA max. 100 mA load current with a residual voltage of 0.8 V max. 40 mA load current with a residual voltage of 0.4 V max. OFF current (leakage current): 0.5 mA max. 5 to 24 VDC, 50 mA max. 50 mA load current with a residual voltage of 1.3 V max. OFF current (leakage current): 0.5 mA max.				
Protection circuit	Protection circuits Load short-circuit protection						
Response freque	requency * 1 kHz min. (3 kHz average)						
Ambient illumina	tion	1,000 lx max. with fluorescent light on the surface of the receiver					
Ambient tempera	ture range	Operating: -25 to +55°C Storage: -30 to +80°C (with no icing)					
Ambient humidity	y range	Operating: 5% to 85% Storage: 5% to 95% (with no condensation)					
Vibration resistar	nce	Destruction: 20 to 2,000 Hz (peak acceleration: 100 m/s²) 1.5-mm double amplitude for 2 h (4-min periods) each in X, Y, and Z directions					
Shock resistance	•	Destruction: 500 m/s² for 3 times each in X, Y, and Z directions					
Degree of protect	tion	IEC60529 IP60					
Connecting meth	od	Pre-wired (standard cable length: 2 m)					
Weight (package	d)	Approx. 20 g					
Material		Case: Polybutylene phthalate (PBT)					

^{*} The response frequency was measured by detecting the following rotating disk.





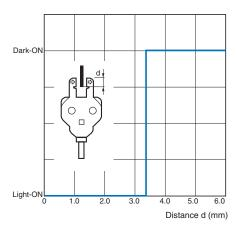
Engineering Data (Reference Value)

Sensing Position Characteristics

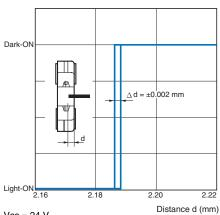
Dark-ON Light-ONL 2.0 3.0 4.0 5.0

Distance d (mm)

Sensing Position Characteristics



Repeated Sensing Position Characteristics



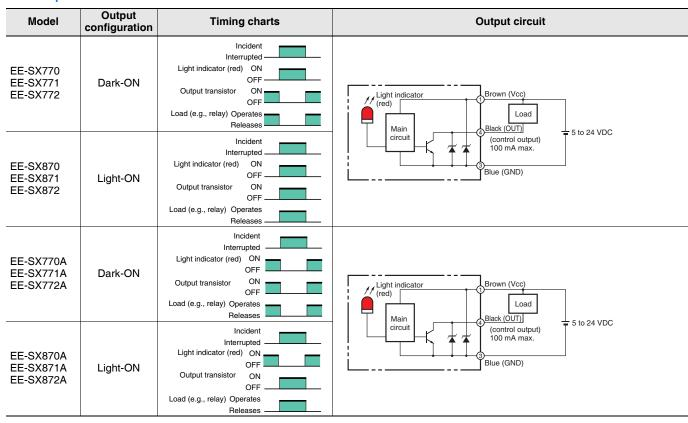
Vcc = 24 V

No. of repetitions: 20, Ta = 25°C

Note: The data applies to dark status. Operation may be affected by external light interference or light coming through the sensing object.

I/O Circuit Diagrams

NPN Output



PNP Output

Model	Output configuration	Timing chart	Output circuit
EE-SX770P EE-SX771P EE-SX772P	Dark-ON	Light indicator (red) ON OFF Output transistor ON OFF Load (e.g., relay) Operates Releases	Light indicator (red) Main Black (OUT) 5 to 24 VDC
EE-SX870P EE-SX871P EE-SX872P	Light-ON	Incident Interrupted Light indicator (red) ON OFF Output transistor ON OFF Load (e.g., relay) Operates Releases	Blue (GND)
EE-SX770R EE-SX771R EE-SX772R	Dark-ON	Incident Interrupted Light indicator (red) ON OFF Output transistor ON OFF Load (e.g., relay) Operates Releases	Light indicator (red) Brown (Vcc) Black (OUT) 5 to 24 VDC
EE-SX870R EE-SX871R EE-SX872R	Light-ON	Incident Interrupted Light indicator (red) ON OFF Output transistor ON OFF Load (e.g., relay) Operates Releases	circuit Load Blue (GND)

Safety Precautions

Refer to Warranty and Limitations of Liability.



This product is not designed or rated for ensuring safety of persons either directly or indirectly. Do not use it for such purposes.



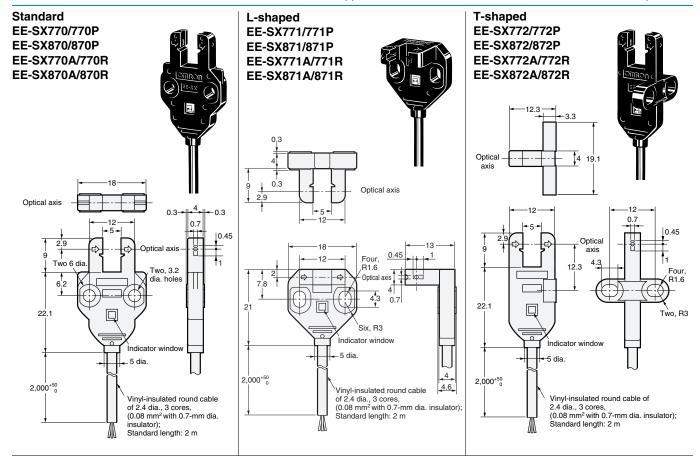
Precautions for Correct Use

Make sure that this product is used within the rated ambient environment conditions.

(Unit: mm)

Dimensions

Tolerance class IT16 applies to dimensions in this datasheet unless otherwise specified.



Terms and Conditions Agreement

Read and understand this catalog.

Please read and understand this catalog before purchasing the products. Please consult your OMRON representative if you have any questions or comments.

Warranties.

- (a) Exclusive Warranty. Omron's exclusive warranty is that the Products will be free from defects in materials and workmanship for a period of twelve months from the date of sale by Omron (or such other period expressed in writing by Omron). Omron disclaims all other warranties, express or implied.
- (b) Limitations. OMRON MAKES NO WARRANTY OR REPRESENTATION, EXPRESS OR IMPLIED, ABOUT NON-INFRINGEMENT, MERCHANTABILITY OR FITNESS FOR A PARTICULAR PURPOSE OF THE PRODUCTS. BUYER ACKNOWLEDGES THAT IT ALONE HAS DETERMINED THAT THE

PRODUCTS WILL SUITABLY MEET THE REQUIREMENTS OF THEIR INTENDED USE.

Omron further disclaims all warranties and responsibility of any type for claims or expenses based on infringement by the Products or otherwise of any intellectual property right. (c) Buyer Remedy. Omron's sole obligation hereunder shall be, at Omron's election, to (i) replace (in the form originally shipped with Buyer responsible for labor charges for removal or replacement thereof) the non-complying Product, (ii) repair the non-complying Product, or (iii) repay or credit Buyer an amount equal to the purchase price of the non-complying Product; provided that in no event shall Omron be responsible for warranty, repair, indemnity or any other claims or expenses regarding the Products unless Omron's analysis confirms that the Products were properly handled, stored, installed and maintained and not subject to contamination, abuse, misuse or inappropriate modification. Return of any Products by Buyer must be approved in writing by Omron before shipment. Omron Companies shall not be liable for the suitability or unsuitability or the results from the use of Products in combination with any electrical or electronic components, circuits, system assemblies or any other materials or substances or environments. Any advice, recommendations or information given orally or in writing, are not to be construed as an amendment or addition to the above warrantv.

See http://www.omron.com/global/ or contact your Omron representative for published information.

Limitation on Liability; Etc.

OMRON COMPANIES SHALL NOT BE LIABLE FOR SPECIAL, INDIRECT, INCIDENTAL, OR CONSEQUENTIAL DAMAGES, LOSS OF PROFITS OR PRODUCTION OR COMMERCIAL LOSS IN ANY WAY CONNECTED WITH THE PRODUCTS, WHETHER SUCH CLAIM IS BASED IN CONTRACT, WARRANTY, NEGLIGENCE OR STRICT LIABILITY.

Further, in no event shall liability of Omron Companies exceed the individual price of the Product on which liability is asserted.

Suitability of Use.

Omron Companies shall not be responsible for conformity with any standards, codes or regulations which apply to the combination of the Product in the Buyer's application or use of the Product. At Buyer's request, Omron will provide applicable third party certification documents identifying ratings and limitations of use which apply to the Product. This information by itself is not sufficient for a complete determination of the suitability of the Product in combination with the end product, machine, system, or other application or use. Buyer shall be solely responsible for determining appropriateness of the particular Product with respect to Buyer's application, product or system. Buyer shall take application responsibility in all cases.

NEVER USE THE PRODUCT FOR AN APPLICATION INVOLVING SERIOUS RISK TO LIFE OR PROPERTY OR IN LARGE QUANTITIES WITHOUT ENSURING THAT THE SYSTEM AS A WHOLE HAS BEEN DESIGNED TO ADDRESS THE RISKS, AND THAT THE OMRON PRODUCT(S) IS PROPERLY RATED AND INSTALLED FOR THE INTENDED USE WITHIN THE OVERALL EQUIPMENT OR SYSTEM.

Programmable Products.

Omron Companies shall not be responsible for the user's programming of a programmable Product, or any consequence thereof.

Performance Data.

Data presented in Omron Company websites, catalogs and other materials is provided as a guide for the user in determining suitability and does not constitute a warranty. It may represent the result of Omron's test conditions, and the user must correlate it to actual application requirements. Actual performance is subject to the Omron's Warranty and Limitations of Liability.

Change in Specifications.

Product specifications and accessories may be changed at any time based on improvements and other reasons. It is our practice to change part numbers when published ratings or features are changed, or when significant construction changes are made. However, some specifications of the Product may be changed without any notice. When in doubt, special part numbers may be assigned to fix or establish key specifications for your application. Please consult with your Omron's representative at any time to confirm actual specifications of purchased Product.

Errors and Omissions. Information presented by Omron Companies has been checked and is believed to be accurate; however, no responsibility is assumed for clerical, typographical or proofreading errors or omissions.

2022.1

In the interest of product improvement, specifications are subject to change without notice.

