MSKSEMI















ESD

TVS

TSS

MOV

GDT

PLED

Broduct data sheet





SOD-523



BAT54X Schottky Barrier Diode

FEATURES

- Extremely Fast Switching Speed
- Low Forward Voltage

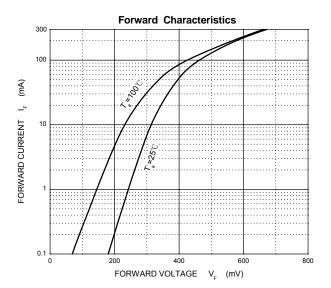
Maximum Ratings @Ta=25℃

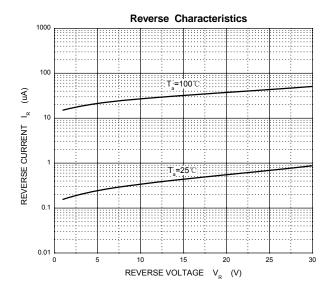
Parameter	Symbol	Limit	Unit
Non-repetitive peak reverse voltage	V_{RM}	30	V
DC blocking voltage	V _R	21	V
Average rectified output current	Io	100	mA
Forward continuous current	I _F	200	mA
Repetitive peak forward current	I _{FRM}	300	mA
Bcb!fYdYrjrjj Y'DYU_'Forward surge current 4 hi, " a g	I _{FSM}	600	mA
Power dissipation	Pd	150	mW
Thermal resistance junction to ambient	R ₀ JA	667	°C/W
Junction temperature	TJ	125	$^{\circ}$
Storage temperature range	T _{STG}	-55~+150	$^{\circ}$

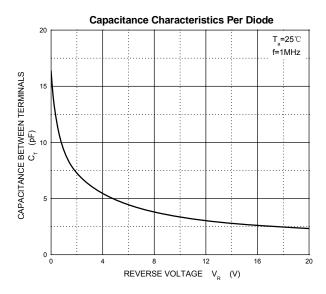
Electrical Characteristics @Ta=25℃

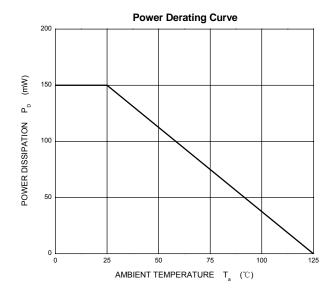
Parameter	Symbol	Conditions	Min	Тур	Max	Unit
Reverse breakdown voltage	V _(BR)	I _R =100μA	30			V
	V_{F1}	I _F =0.1mA			240	mV
	V_{F2}	I _F =1.0mA			320	mV
Forward voltage	V_{F3}	I _F =10mA			400	mV
	V_{F4}	I _F =30mA			500	mV
	V_{F5}	I _F =100mA			1000	mV
Reverse current	I_R	V _R =25V			2.0	uA
Reverse recovery time	t _{rr}	I_F =10mA, I_R =10mA to 1mA ,			5.0	ns
The second secon	71	R _L =100 Ω			0.0	
Capacitance between terminals	Ст	V _R =1V,f=1MHz			10	pF





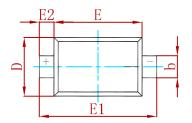


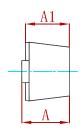


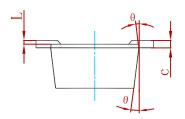




PACKAGE MECHANICAL DATA

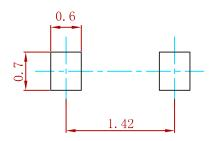






Symbol	Dimensions In Millimeters		Dimensions In Inches		
Symbol	Min	Max	Min	Max	
Α	0.510	0.770	0.020	0.031	
A1	0.500	0.700	0.020	0.028	
b	0.250	0.350	0.010	0.014	
С	0.080	0.150	0.003	0.006	
D	0.750	0.850	0.030	0.033	
Е	1.100	1.300	0.043	0.051	
E1	1.500	1.700	0.059	0.067	
E2	0.200 REF		0.008	REF	
L	0.010	0.070	0.001	0.003	
θ	7° F	REF	7° I	REF	

Suggested Pad Layout



Note:

- 1.Controlling dimension:in millimeters.
- 2.General tolerance:±0.05mm.
 3.The pad layout is for reference purposes only.

REEL SPECIFICATION

P/N	PKG	QTY
BAT54X	SOD-523	3000



Attention

- Any and all MSKSEMI Semiconductor products described or contained herein do not have specifications that can handle applications that require extremely high levels of reliability, such as life-support systems, aircraft's control systems, or other applications whose failure can be reasonably expected to result in serious physical and/or material damage. Consult with your MSKSEMI Semiconductor representative nearest you before using any MSKSEMI Semiconductor products described or contained herein in such applications.
- MSKSEMI Semiconductor assumes no responsibility for equipment failures that result from using products at values that exceed, even momentarily, rated values (such as maximum ratings, operating condition ranges, or other parameters) listed in products specificationsof any andall MSKSEMI Semiconductor products described orcontained herein.
- Specifications of any and all MSKSEMI Semiconductor products described or contained herein stipulate the performance, characteristics, and functions of the described products in the independent state, and are not guarantees of the performance, characteristics, and functions of the described products as mounted in the customer's products or equipment. To verify symptoms and states that cannot be evaluated in an independent device, the customer should always evaluate and test devices mounted in the customer's products or equipment.
- MSKSEMI Semiconductor. strives to supply high-quality high-reliability products. However, any and all semiconductor products fail with someprobability. It is possiblethat these probabilistic failures could give rise to accidents or events that could endanger human lives, that could give rise to smoke or fire, or that could cause damage to other property. When designing equipment, adopt safety measures so that these kinds of accidents or events cannot occur. Such measures include but are not limited to protective circuits anderror prevention circuitsfor safedesign, redundant design, and structural design.
- In the event that any or all MSKSEMI Semiconductor products(including technical data, services) described or contained herein are controlled under any of applicable local export control laws and regulations, such products must not be exported without obtaining the export license from theauthorities concerned in accordance with the above law.
- No part of this publication may be reproduced or transmitted in any form or by any means, electronic or mechanical, including photocopying and recording, or any information storage or retrieval system, or otherwise, without the prior written permission of MSKSEMI Semiconductor.
- Information (including circuit diagrams and circuit parameters) herein is for example only; it is not guaranteed for volume production. MSKSEMI Semiconductor believes information herein is accurate and reliable, but no guarantees are made or implied regarding its use or any infringementsof intellectual property rights or other rightsof third parties.
- Any and all information described or contained herein are subject to change without notice due to product/technology improvement, etc. Whendesigning equipment, referto the "Delivery Specification" for the MSKSEMI Semiconductor product that you intend to use.