1. Features

MMBD4148 SERIES

• High stability and high reliability

Fast switching device (Trr<4.0ns)

• Low reverse leakage

2. Mechanical Data

MMBD4148CC

3

- SOT-23 Small Outline Plastic Package
- Epoxy UL: 94V-0
- Mounting Position: Any

3. Marking and Circuit

MMBD4148A

3

MMBD4148CA

3

4. Specification

Absolute Maximum Rating & Thermal Characteristics

Ratings at 25 °C ambient temperature unless otherwise specified.

Parameters	Symbol	Limit	Unit
Reverse voltage	VR	75	V
Peak Repetitive Reverse Voltage	V _{RRM}	100	V
Power Dissipation	PD	350	mW
Average Rectified Current	lo	200	mA
Peak forward surge current @tp=8.3ms; TA=25°C	I _{FSM}	2.0	А
Operating junction temperature	Tj	150	°C
Storage temperature range	T _{STG}	-55~150	°C
Typical thermal resistance from junction to ambient	R ₀ JA	357	°C/W
Valid provided that electrodes are kept at ambient temperature	2	•	•

Valid provided that electrodes are kept at ambient temperature.

MMBD4148SE

3

1)4

www.elecsuper.com

Rev-1.1

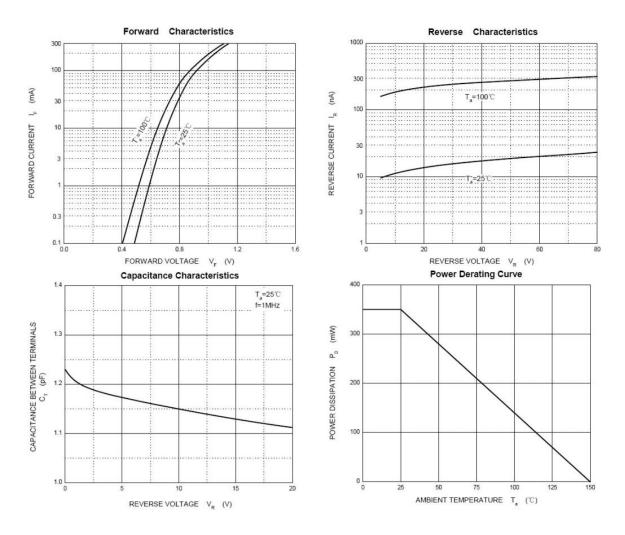
SuperDiode - 4nS, 350mW, 200mA SOT-23 Plastic-Encapsulate Switching Diode

Electrical Characteristics

At TA = 25°C unless otherwise specified

Parameter	Symbol	Conditions	Min.	Тур.	Max.	Units
Forward voltage	VF	I _F =10mA			1.00	V
Reverse breakdown voltage	VR	I _R =100uA	75			V
Reverse leakage current	I _R	V _R =75V			5.0	uA
		V _R =25V			25	nA
Type junction capacitance	Cj	V _R =0V, f=1MHz			4	pF
Reverse recovery time	T _{RR}	I _F =I _R =10mA Irr=0.1 x IR, R∟=100Ω			4	ns

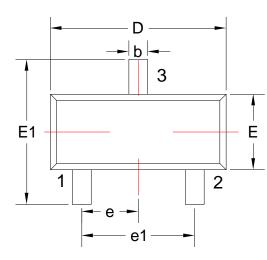
5. Typical Characteristic

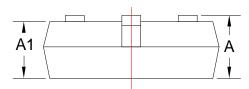


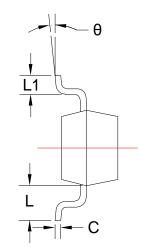


Rev-1.1

6. Dimension and Patterns (SOT-23)



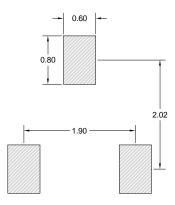






Units: mm

Symbol -	Dimensions		Symbol	Dimensions		
	Min.	Max.	Symbol	Min.	Max.	
A	0.900	1.150	E1	2.250	2.550	
A1	0.900	1.050	е	0.950TYP		
b	0.300	0.500	e1	1.800	2.000	
С	0.080	0.150	L	0.550REF		
D	2.800	3.00	L1	0.300	0.500	
E	1.200	1.400	θ	0°	8°	



Note:

- 1. Controlling dimension: in millimeters
- 2. General tolerance: ± 0.05 mm
- 3. The pad layout is for reference only
- 4. Unit: mm

DISCLAIMER

ELECSUPER PROVIDES TECHNICAL AND RELIABILITY DATA (INCLUDING DATASHEETS), DESIGN RESOURCES (INCLUDING REFERENCE DESIGNS), APPLICATION OR OTHER DESIGN ADVICE, SAFETY INFORMATION, AND OTHER RESOURCES "AS IS" AND WITH ALL FAULTS, AND DISCLAIMS ALL WARRANTIES, EXPRESS AND IMPLIED, INCLUDING WITHOUT LIMITATION ANY IMPLIED WARRANTIES OF MERCHANTABILITY, FITNESS FOR A PARTICULAR PURPOSE OR NON-INFRINGEMENT OF THIRD PARTY INTELLECTUAL PROPERTY RIGHTS.

These resources are intended for skilled developers designing with ElecSuper products. You are solely responsible for

(1) selecting the appropriate ElecSuper products for your application;

(2) designing, validating and testing your application;

(3) ensuring your application meets applicable standards, and any other safety, security, or other requirements.

These resources are subject to change without notice. ElecSuper grants you permission to use these resources only for development of an application that uses the ElecSuper products described in the resource. Other reproduction and display of these resources are prohibited. No license is granted to any other ElecSuper intellectual property right or to any third party intellectual property right. ElecSuper disclaims responsibility for, and you will fully indemnify ElecSuper and its representatives against, any claims, damages, costs, losses, and liabilities arising out of your use of these resources. ElecSuper's products are provided subject to ElecSuper's Terms of Sale or other applicable terms available either on www.elecsuper.com or provided in conjunction with such ElecSuper products. ElecSuper's provision of these resources does not expand or otherwise alter ElecSuper's applicable warranties or warranty disclaimers for ElecSuper products.

