


www.vishay.com

Vishay Dale

Zero Ohm Jumper (0.0002 Ω Max.), Solid Copper Strip, Surface-Mount Device



FEATURES

- All copper construction with solderable terminations
- Encapsulated with high temperature coating
- Very low inductance (< 2 nH)
- Material categorization: for definitions of compliance please see www.vishay.com/doc?99912







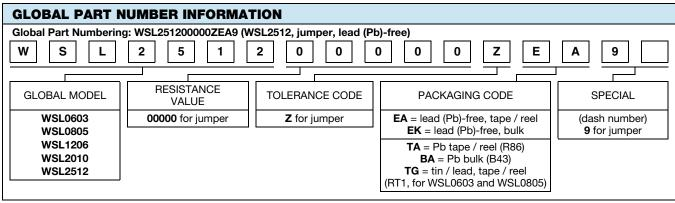
HALOGEN
FREE
Available

GREEN (5-2008) Available

Note

* This datasheet provides information about parts that are RoHS-compliant and/or parts that are non RoHS-compliant. For example, parts with lead (Pb) terminations are not RoHS-compliant. Please see the information / tables in this datasheet for details

STANDARD ELECTRICAL SPECIFICATIONS					
GLOBAL MODEL	SIZE	CURRENT RATING A	WEIGHT (typical) g/1000 pieces	RESISTANCE VALUE MAX. Ω	
WSL06039	0603	45	1.9	0.00025	
WSL08059	0805	50	4.8	0.0002	
WSL12069	1206	65	16.2	0.0002	
WSL20109	2010	75	38.9	0.0002	
WSL25129	2512	200	63.6	0.0002	



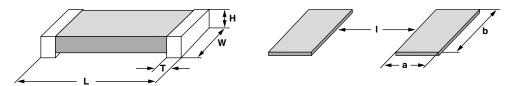
Notes

- WSL marking; <u>www.vishay.com/doc?30327</u>
- Per PCN-DR-00009-2022-REV-0, WSL marking will be removed effective March 1st, 2023

TECHNICAL SPECIFICATIONS				
PARAMETER	UNIT	RESISTOR CHARACTERISTICS		
Temperature coefficient	ppm/°C	3900		
Operating temperature range	°C	-65 to +170		
Maximum resistance value	Ω	0.0002 max.		



DIMENSIONS in inches (millimeters)



Note

• Surface-mount solder profile recommendations: <u>www.vishay.com/doc?31052</u>

MODEL -	DIMENSIONS				SOLDER PAD DIMENSIONS		
	L	W	н	т	а	b	I
WSL06039	0.060 ± 0.010	0.030 ± 0.010	0.013 ± 0.005	0.015 ± 0.010	0.040	0.040	0.020
	(1.52 ± 0.254)	(0.76 ± 0.254)	(0.330 ± 0.127)	(0.381 ± 0.254)	(1.01)	(1.01)	(0.50)
WSL08059	0.080 ± 0.010	0.050 ± 0.010	0.013 ± 0.005	0.015 ± 0.010	0.040	0.050	0.020
	(2.03 ± 0.254)	(1.27 ± 0.254)	(0.330 ± 0.127)	(0.381 ± 0.254)	(1.02)	(1.27)	(0.50)
WSL12069	0.126 ± 0.010	0.063 ± 0.010	0.025 ± 0.010	0.020 ± 0.010	0.062	0.070	0.030
	(3.20 ± 0.254)	(1.60 ± 0.254)	(0.635 ± 0.254)	(0.508 ± 0.254)	(1.57)	(1.78)	(0.76)
WSL20109	0.200 ± 0.010	0.100 ± 0.010	0.025 ± 0.010	0.020 ± 0.010	0.055	0.120	0.130
	(5.08 ± 0.254)	(2.54 ± 0.254)	(0.635 ± 0.254)	(0.508 ± 0.254)	(1.40)	(3.05)	(3.30)
WSL25129	0.250 ± 0.010	0.125 ± 0.010	0.025 ± 0.010	0.030 ± 0.010	0.065	0.145	0.160
	(6.35 ± 0.254)	(3.18 ± 0.254)	(0.635 ± 0.254)	(0.762 ± 0.254)	(1.65)	(3.68)	(4.06)

PACKAGING					
MODEL	REEL				
	TAPE WIDTH	DIAMETER	PIECES/REEL	CODE	
WSL06039	8 mm / punched paper	178 mm / 7"	5000	EA	
WSL08059	8 mm / punched paper	178 mm / 7"	5000	EA	
WSL12069	8 mm / embossed plastic	178 mm / 7"	4000	EA	
WSL20109	12 mm / embossed plastic	178 mm / 7"	4000	EA	
WSL25129	12 mm / embossed plastic	178 mm / 7"	2000	EA	

Note

• Embossed carrier tape per EIA-481



Legal Disclaimer Notice

Vishay

Disclaimer

ALL PRODUCT, PRODUCT SPECIFICATIONS AND DATA ARE SUBJECT TO CHANGE WITHOUT NOTICE TO IMPROVE RELIABILITY, FUNCTION OR DESIGN OR OTHERWISE.

Vishay Intertechnology, Inc., its affiliates, agents, and employees, and all persons acting on its or their behalf (collectively, "Vishay"), disclaim any and all liability for any errors, inaccuracies or incompleteness contained in any datasheet or in any other disclosure relating to any product.

Vishay makes no warranty, representation or guarantee regarding the suitability of the products for any particular purpose or the continuing production of any product. To the maximum extent permitted by applicable law, Vishay disclaims (i) any and all liability arising out of the application or use of any product, (ii) any and all liability, including without limitation special, consequential or incidental damages, and (iii) any and all implied warranties, including warranties of fitness for particular purpose, non-infringement and merchantability.

Statements regarding the suitability of products for certain types of applications are based on Vishay's knowledge of typical requirements that are often placed on Vishay products in generic applications. Such statements are not binding statements about the suitability of products for a particular application. It is the customer's responsibility to validate that a particular product with the properties described in the product specification is suitable for use in a particular application. Parameters provided in datasheets and / or specifications may vary in different applications and performance may vary over time. All operating parameters, including typical parameters, must be validated for each customer application by the customer's technical experts. Product specifications do not expand or otherwise modify Vishay's terms and conditions of purchase, including but not limited to the warranty expressed therein.

Hyperlinks included in this datasheet may direct users to third-party websites. These links are provided as a convenience and for informational purposes only. Inclusion of these hyperlinks does not constitute an endorsement or an approval by Vishay of any of the products, services or opinions of the corporation, organization or individual associated with the third-party website. Vishay disclaims any and all liability and bears no responsibility for the accuracy, legality or content of the third-party website or for that of subsequent links.

Except as expressly indicated in writing, Vishay products are not designed for use in medical, life-saving, or life-sustaining applications or for any other application in which the failure of the Vishay product could result in personal injury or death. Customers using or selling Vishay products not expressly indicated for use in such applications do so at their own risk. Please contact authorized Vishay personnel to obtain written terms and conditions regarding products designed for such applications.

No license, express or implied, by estoppel or otherwise, to any intellectual property rights is granted by this document or by any conduct of Vishay. Product names and markings noted herein may be trademarks of their respective owners.