

Microprocessor Reset Circuits

Features

- Precision Voltage Monitor for 3V, 3.3V, or 5V Power Supplies
- + /RESET Remains Valid with $\rm V_{CC}$ as Low as 1.4V for the SOT-23
- + /RESET Remains Valid with V_{CC} as Low as 1V for the SC-70
- Typically Less Than 15 µA Supply Current for the SOT-23
- 5 µA Typical Supply Current for the SC-70
- 140 ms Minimum Reset Pulse Width Available
- Available in 3-Lead SOT-23 and SC-70 Packages

Applications

- · Portable Equipment
- Intelligent Instruments
- Critical Microprocessor Power Monitoring
- Printers/Computers
- Controllers

General Description

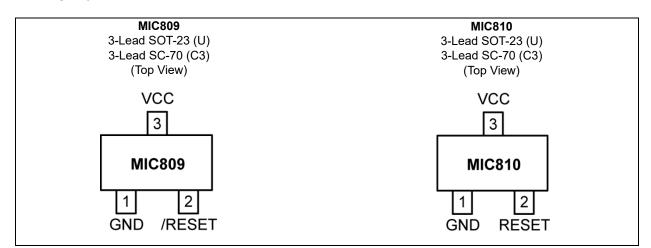
The MIC809 and MIC810 are inexpensive microprocessor supervisory circuits that monitor power supplies in microprocessor-based systems.

The function of these devices is to assert a reset if the power supply drops below a designated reset threshold level. Several different reset threshold levels are available to accommodate 3V, 3.3V, or 5V powered systems.

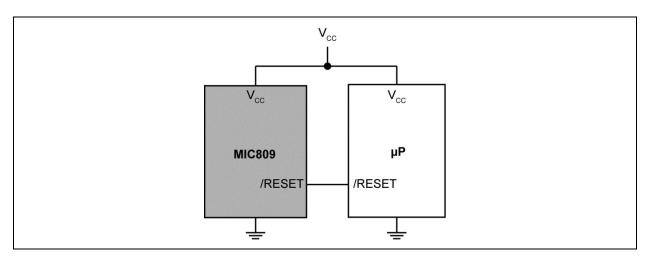
The MIC809 has an active-low /RESET output, while the MIC810 offers an active-high RESET output. The reset output is guaranteed to remain asserted for a minimum of 140 ms after V_{CC} has risen above the designated reset threshold level. Having a push-pull output stage, the MIC809/810 do not require a pull-up resistor at the output. The MIC809/810 come in a 3-lead SOT-23 and SC-70 package.

The MIC809 is also available with a shorter reset timeout (30 ms, minimum).

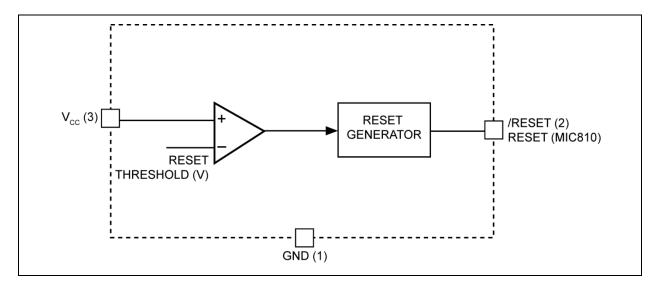
Package Types



Typical Application Circuit



Functional Block Diagram



1.0 ELECTRICAL CHARACTERISTICS

Absolute Maximum Ratings †

Terminal Voltage (V _{CC})	–0.3V to +6.0V
Input Current (V _{CC} , /MR)	
Output Current (/RESET, RESET)	
Rate of Rise (V _{CC})	
ESD Rating, SC-70 (Note 1)	

Operating Ratings ‡

Power Dissipation ($T_{\Delta} = +70^{\circ}$ C)

† Notice: Stresses above those listed under "Absolute Maximum Ratings" may cause permanent damage to the device. This is a stress rating only and functional operation of the device at those or any other conditions above those indicated in the operational sections of this specification is not intended. Exposure to maximum rating conditions for extended periods may affect device reliability.

‡ Notice: The device is not guaranteed to function outside its operating rating.

Note 1: Devices are ESD sensitive. Handling precautions are recommended. Human body model, 1.5 k Ω in series with 100 pF.

ELECTRICAL CHARACTERISTICS

Electrical Characteristics: For typical values, $V_{CC} = 5V$ for MIC8_L/M/J, $V_{CC} = 3.3V$ for MIC8_S/T, $V_{CC} = 3V$ for MIC8_R; $T_A = +25^{\circ}C$, **bold** values valid for $-40^{\circ}C$ to $\leq T_A \leq +85^{\circ}C$; unless noted. (Note 1)

Parameter	Symbol	Min.	Тур.	Max.	Units	Conditions
	V _{CC}	1.4		5.5		T _A = 0°C to 70°C (SOT-23)
Operating Voltage Range		1.6		5.5	V	T _A = –40°C to 85°C (SOT-23)
		1.0		5.5		T _A = –40°C to 85°C (SC-70)
	Icc	_	9	15	μA	MIC809L/M/J, MIC810L/M/J (SOT-23)
Supply Current		_	5	15		MIC809L/M/J, MIC810L/M/J (SC-70)
		_	6	10		V _{CC} < 3.6V, MIC809R/S/T, MIC810R/S/T (SOT-23)
		_	5	10		V _{CC} < 3.6V, MIC809R/S/T, MIC810R/S/T (SC-70)
	V _{TH}	4.50	4.63	4.75		MIC809L, MIC810L
		4.25	4.38	4.50		MIC809M, MIC810M
Reset Voltage Threshold		3.89	4.00	4.10	v	MIC809J, MIC810J
		3.00	3.08	3.15	v	MIC809T, MIC810T
		2.85	2.93	3.00		MIC809S, MIC810S
		2.55	2.63	2.70		MIC809R, MIC810R
Reset Timeout Period	t _{RST}	140	240	560	ms	—

Note 1: Specification for packaged product only.

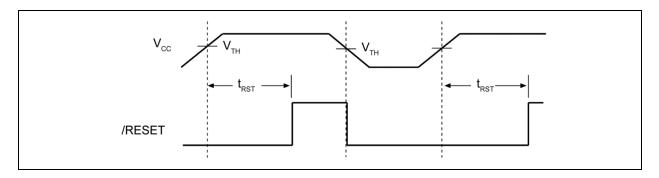
ELECTRICAL CHARACTERISTICS (CONTINUED)

Electrical Characteristics: For typical values, $V_{CC} = 5V$ for MIC8_L/M/J, $V_{CC} = 3.3V$ for MIC8_S/T, $V_{CC} = 3V$ for MIC8_R; $T_A = +25^{\circ}$ C, **bold** values valid for -40° C to $\leq T_A \leq +85^{\circ}$ C; unless noted. (Note 1)

Parameter	Symbol	Min.	Тур.	Max.	Units	Conditions
/RESET Output Voltage	V _{OH}	V _{CC} – 1.5V			V	I _{SOURCE} = 800 μA, MIC809L/M/J
(MIC809)		0.8 x V _{CC}				I _{SOURCE} = 500 μA, MIC809R/S/T
/RESET Output Voltage (MIC809)	V _{OL}	_	_	0.4	V	V _{CC} = V _{TH} (minimum), I _{SINK} = 3.2 mA, MIC809L/M/J
		—	_	0.3		V _{CC} = V _{TH} (minimum)., I _{SINK} = 1.2 mA, MIC809R/S/T
		_		0.3		V _{CC} > 1.4V, I _{SINK} = 50 μA, T _A = 0°C to +70°C
		_		0.3		V _{CC} = 1V, I _{SINK} = 50 μA, T _A = -40°C to +85°C (SC-70)
		_	_	0.3		V _{CC} > 1.6V, I _{SINK} = 50 μA, T _A = -40°C to +85°C
RESET Output Voltage (MIC810)	V _{OH}	0.8 x V _{CC}	_	_	V	1.8V < V _{CC} < V _{TH} (minimum), I _{SOURCE} = 150 μA
RESET Output Voltage	N/	_		0.4	v	I _{SINK} = 3.2 mA, MIC810L/M/J
(MIC810)	V _{OL}	_	—	0.3	V	I _{SINK} = 1.2 mA, MIC810R/S/T

Note 1: Specification for packaged product only.

Reset Timing Diagram



TEMPERATURE SPECIFICATIONS

Parameters	Sym.	Min.	Тур.	Max.	Units	Conditions
Temperature Ranges						
Operating Temperature Range	T _A	-40	—	+85	°C	Note 1
Storage Temperature Range	Τ _S	-65	_	+150	°C	—
Lead Temperature		—		+300	°C	Soldering, 10 sec.

Note 1: The maximum allowable power dissipation is a function of ambient temperature, the maximum allowable junction temperature and the thermal resistance from junction to air (i.e., T_A, T_J, θ_{JA}). Exceeding the maximum allowable power dissipation will cause the device operating junction temperature to exceed the maximum +85°C rating. Sustained junction temperatures above +85°C can impact the device reliability.

2.0 PIN DESCRIPTIONS

The descriptions of the pins are listed in Table 2-1.

TADLE 2-1.	FINITUNCIN		
Pin Number MIC809	Pin Number MIC810	Pin Name	Description
1	1	GND	IC Ground Pin.
2	N/A	/RESET	/RESET goes low if V _{CC} falls below the reset threshold and remains asserted for one reset timeout period (140 ms min.) after V _{CC} exceeds the reset threshold.
N/A	2	RESET	RESET goes high if V_{CC} falls below the reset threshold and remains asserted for one reset timeout period (140 ms min.) after V_{CC} exceeds the reset threshold.
3	3	VCC	Power Supply Input.

TABLE 2-1: PIN FUNCTION TABLE

3.0 APPLICATION INFORMATION

3.1 Microprocessor Reset

The /RESET (or RESET) pin is asserted whenever V_{CC} falls below the reset threshold voltage. The /RESET pin remains asserted for a period of 140 ms after V_{CC} has risen above the reset threshold voltage. The reset function ensures that the microprocessor is properly reset and powers up in a known condition after a power failure. /RESET will remain valid with V_{CC} as low as 1.4V for the SOT-23 package and as low as 1V for the SC-70 package.

3.2 V_{CC} Transients

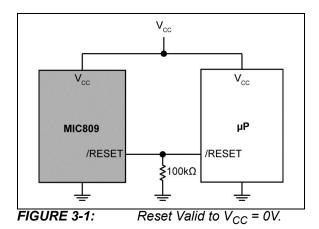
The MIC809/810 are relatively immune to negative-going V_{CC} glitches below the reset threshold. Typically, a negative-going transient 125 mV below the reset threshold with a duration of 2 μ s or less (SC-70 package) will not cause a reset.

3.3 Interfacing to Bidirectional Reset Pins

The MIC809/810 can interface with microprocessors with bidirectional reset pins by connecting a 4.7 k Ω resistor in series with the MIC809/810 output and the microprocessor reset pin.

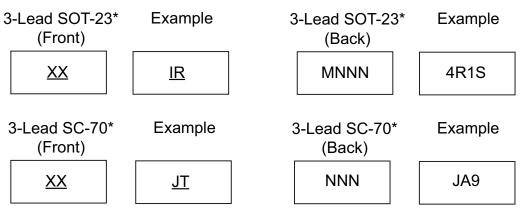
3.4 /RESET Valid at Low Voltage

A resistor can be added from the /RESET pin to ground to ensure the /RESET output remains low with V_{CC} down to 0V. A 100 k Ω resistor connected from the /RESET to ground is recommended. The value of the resistor should be small enough to pull-down any stray leakage currents and large enough not to load the reset output.



4.0 PACKAGING INFORMATION

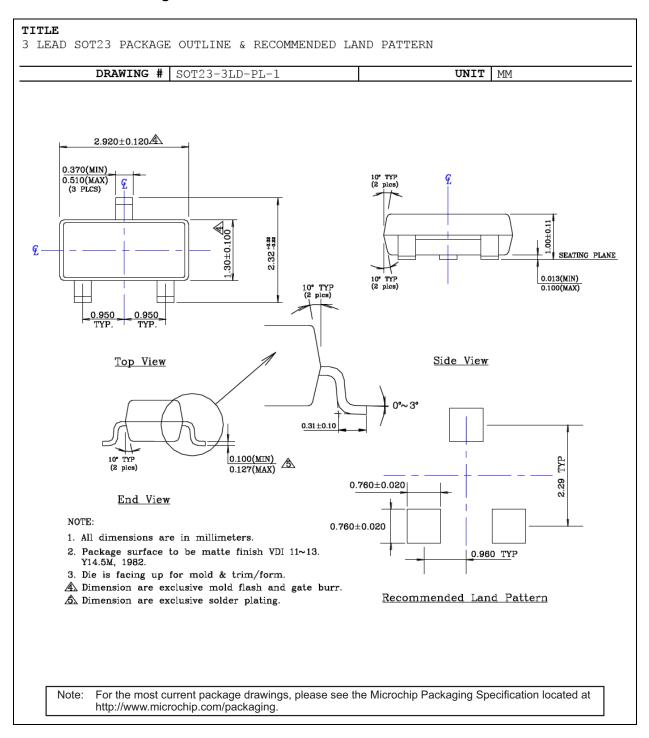
4.1 Package Marking Information



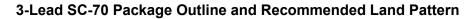
Legend	Y YY WW NNN @3 *	Product code or customer-specific information Year code (last digit of calendar year) Year code (last 2 digits of calendar year) Week code (week of January 1 is week '01') Alphanumeric traceability code Pb-free JEDEC [®] designator for Matte Tin (Sn) This package is Pb-free. The Pb-free JEDEC designator (e3) can be found on the outer packaging for this package.
Note:	be carried characters the corpor	nt the full Microchip part number cannot be marked on one line, it will d over to the next line, thus limiting the number of available s for customer-specific information. Package may or may not include rate logo. (_) and/or Overbar (⁻) symbol may not be to scale.

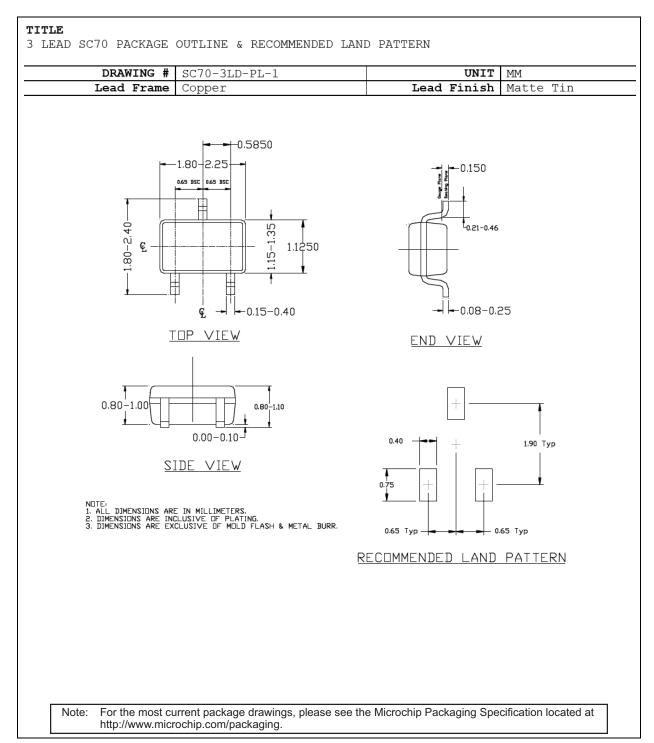
TABLE 4-1: MARKING CODES

SOT-23 Part Number	SC-70 Part Number	Marking Code	Threshold Voltage
MIC809LUY	MIC809LYC3	<u>L</u>	4.63V
MIC809MUY	MIC809MYC3	IM	4.38V
MIC809JUY	MIC809JYC3	IJ	4.00V
MIC809TUY	MIC809TYC3	IT	3.08V
MIC809SUY	MIC809SYC3	<u>IS</u>	2.93V
MIC809RUY	MIC809RYC3	<u>IR</u>	2.63V
MIC810LUY	MIC810LYC3	<u>JL</u>	4.63V
MIC810MUY	MIC810MYC3	JM	4.38V
MIC810JUY	MIC810JYC3	<u>JJ</u>	4.00V
MIC810TUY	MIC810TYC3	<u>JT</u>	3.08V
MIC810SUY	MIC810SYC3	<u>JS</u>	2.93V
MIC810RUY	MIC810RYC3	JR	2.63V



3-Lead SOT-23 Package Outline and Recommended Land Pattern





APPENDIX A: REVISION HISTORY

Revision A (August 2022)

- Converted Micrel document MIC809/MIC810 to Microchip data sheet template DS20006707A.
- Minor grammatical text changes throughout.

NOTES:

PRODUCT IDENTIFICATION SYSTEM

To order or obtain information, e.g., on pricing or delivery, contact your local Microchip representative or sales office.

	Examples:	
MIC809LUY-TR	a) MIC809RUY-TR:	MIC809, 2.63V Threshold Voltage, 3-Lead SOT-23, –40°C to +85°C Temp. Range, 3,000/Reel
MIC809: Microprocessor Reset VOLTAGE U = 3-Lead Y = -40°C to +85°C TR = 3,000/Reel MIC810: Microprocessor Reset R = 2.63V SOT-23 SOT-23 MIC810: Microprocessor Reset S = 2.93V T = 3.08V J = 4.00V	b) MIC809JYC3-TR:	MIC809, 4.00V Threshold Voltage, 3-Lead SC-70, -40°C to +85°C Temp. Range, 3,000/Reel
M = 4.38V L = 4.63V	c) MIC809TUY-TR:	MIC809, 3.08V Threshold Voltage, 3-Lead SOT-23, –40°C to +85°C Temp. Range, 3,000/Reel
	d) MIC810SYC3-TR:	MIC810, 2.93V Threshold Voltage, 3-Lead SC-70, –40°C to +85°C Temp. Range, 3,000/Reel
$\begin{array}{c c c c c c c c c c c c c c c c c c c $	e) MIC810LUY-TR:	MIC810, 4.63V Threshold Voltage, 3-Lead SOT-23, –40°C to +85°C Temp. Range, 3,000/Reel
J = 4.00V M = 4.38V L = 4.63V	f) MIC810MYC3-TR:	MIC810, 4.38V Threshold Voltage, 3-Lead SC-70, -40°C to +85°C Temp. Range, 3,000/Reel
	catalog part nun used for orderin the device pack	dentifier only appears in the nber description. This identifier is g purposes and is not printed on age. Check with your Microchip package availability with the option.

NOTES:

Note the following details of the code protection feature on Microchip products:

- Microchip products meet the specifications contained in their particular Microchip Data Sheet.
- Microchip believes that its family of products is secure when used in the intended manner, within operating specifications, and under normal conditions.
- Microchip values and aggressively protects its intellectual property rights. Attempts to breach the code protection features of Microchip product is strictly prohibited and may violate the Digital Millennium Copyright Act.
- Neither Microchip nor any other semiconductor manufacturer can guarantee the security of its code. Code protection does not
 mean that we are guaranteeing the product is "unbreakable" Code protection is constantly evolving. Microchip is committed to
 continuously improving the code protection features of our products.

This publication and the information herein may be used only with Microchip products, including to design, test, and integrate Microchip products with your application. Use of this information in any other manner violates these terms. Information regarding device applications is provided only for your convenience and may be superseded by updates. It is your responsibility to ensure that your application meets with your specifications. Contact your local Microchip sales office for additional support or, obtain additional support at https:// www.microchip.com/en-us/support/design-help/client-supportservices.

THIS INFORMATION IS PROVIDED BY MICROCHIP "AS IS". MICROCHIP MAKES NO REPRESENTATIONS OR WAR-RANTIES OF ANY KIND WHETHER EXPRESS OR IMPLIED, WRITTEN OR ORAL, STATUTORY OR OTHERWISE, RELATED TO THE INFORMATION INCLUDING BUT NOT LIMITED TO ANY IMPLIED WARRANTIES OF NON-INFRINGEMENT, MERCHANTABILITY, AND FITNESS FOR A PARTICULAR PURPOSE, OR WARRANTIES RELATED TO ITS CONDITION, QUALITY, OR PERFORMANCE.

IN NO EVENT WILL MICROCHIP BE LIABLE FOR ANY INDI-RECT, SPECIAL, PUNITIVE, INCIDENTAL, OR CONSE-QUENTIAL LOSS, DAMAGE, COST, OR EXPENSE OF ANY KIND WHATSOEVER RELATED TO THE INFORMATION OR ITS USE, HOWEVER CAUSED, EVEN IF MICROCHIP HAS BEEN ADVISED OF THE POSSIBILITY OR THE DAMAGES ARE FORESEEABLE. TO THE FULLEST EXTENT ALLOWED BY LAW, MICROCHIP'S TOTAL LIABILITY ON ALL CLAIMS IN ANY WAY RELATED TO THE INFORMATION OR ITS USE WILL NOT EXCEED THE AMOUNT OF FEES, IF ANY, THAT YOU HAVE PAID DIRECTLY TO MICROCHIP FOR THE INFORMATION.

Use of Microchip devices in life support and/or safety applications is entirely at the buyer's risk, and the buyer agrees to defend, indemnify and hold harmless Microchip from any and all damages, claims, suits, or expenses resulting from such use. No licenses are conveyed, implicitly or otherwise, under any Microchip intellectual property rights unless otherwise stated.

Trademarks

The Microchip name and logo, the Microchip logo, Adaptec, AVR, AVR logo, AVR Freaks, BesTime, BitCloud, CryptoMemory, CryptoRF, dsPIC, flexPWR, HELDO, IGLOO, JukeBlox, KeeLoq, Kleer, LANCheck, LinkMD, maXStylus, maXTouch, MediaLB, megaAVR, Microsemi, Microsemi logo, MOST, MOST logo, MPLAB, OptoLyzer, PIC, picoPower, PICSTART, PIC32 logo, PolarFire, Prochip Designer, QTouch, SAM-BA, SenGenuity, SpyNIC, SST, SST Logo, SuperFlash, Symmetricom, SyncServer, Tachyon, TimeSource, tinyAVR, UNI/O, Vectron, and XMEGA are registered trademarks of Microchip Technology Incorporated in the U.S.A. and other countries.

AgileSwitch, APT, ClockWorks, The Embedded Control Solutions Company, EtherSynch, Flashtec, Hyper Speed Control, HyperLight Load, Libero, motorBench, mTouch, Powermite 3, Precision Edge, ProASIC, ProASIC Plus, ProASIC Plus logo, Quiet- Wire, SmartFusion, SyncWorld, Temux, TimeCesium, TimeHub, TimePictra, TimeProvider, TrueTime, and ZL are registered trademarks of Microchip Technology Incorporated in the U.S.A.

Adjacent Key Suppression, AKS, Analog-for-the-Digital Age, Any Capacitor, AnyIn, AnyOut, Augmented Switching, BlueSky, BodyCom, Clockstudio, CodeGuard, CryptoAuthentication, CryptoAutomotive, CryptoCompanion, CryptoController, dsPICDEM, dsPICDEM.net, Dynamic Average Matching, DAM, ECAN, Espresso T1S, EtherGREEN, GridTime, IdealBridge, In-Circuit Serial Programming, ICSP, INICnet, Intelligent Paralleling, IntelliMOS, Inter-Chip Connectivity, JitterBlocker, Knob-on-Display, KoD, maxCrypto, maxView, memBrain, Mindi, MiWi, MPASM, MPF, MPLAB Certified logo, MPLIB, MPLINK, MultiTRAK, NetDetach, Omniscient Code Generation, PICDEM, PICDEM.net, PICkit, PICtail, PowerSmart, PureSilicon, QMatrix, REAL ICE, Ripple Blocker, RTAX, RTG4, SAM-ICE, Serial Quad I/O, simpleMAP, SimpliPHY, SmartBuffer, SmartHLS, SMART-I.S., storClad, SQI, SuperSwitcher, SuperSwitcher II, Switchtec, SynchroPHY, Total Endurance, Trusted Time, TSHARC, USBCheck, VariSense, VectorBlox, VeriPHY, ViewSpan, WiperLock, XpressConnect, and ZENA are trademarks of Microchip Technology Incorporated in the U.S.A. and other countries

SQTP is a service mark of Microchip Technology Incorporated in the U.S.A.

The Adaptec logo, Frequency on Demand, Silicon Storage Technology, and Symmcom are registered trademarks of Microchip Technology Inc. in other countries.

GestIC is a registered trademark of Microchip Technology Germany II GmbH & Co. KG, a subsidiary of Microchip Technology Inc., in other countries.

All other trademarks mentioned herein are property of their respective companies.

 $\ensuremath{\textcircled{\text{C}}}$ 2022, Microchip Technology Incorporated and its subsidiaries.

All Rights Reserved.

ISBN: 978-1-6683-1030-4

For information regarding Microchip's Quality Management Systems, please visit www.microchip.com/quality.



Worldwide Sales and Service

AMERICAS

Corporate Office 2355 West Chandler Blvd. Chandler, AZ 85224-6199 Tel: 480-792-7200 Fax: 480-792-7277 Technical Support: http://www.microchip.com/ support

Web Address: www.microchip.com

Atlanta Duluth, GA Tel: 678-957-9614 Fax: 678-957-1455

Austin, TX Tel: 512-257-3370

Boston Westborough, MA Tel: 774-760-0087 Fax: 774-760-0088

Chicago Itasca, IL Tel: 630-285-0071 Fax: 630-285-0075

Dallas Addison, TX Tel: 972-818-7423 Fax: 972-818-2924

Detroit Novi, MI Tel: 248-848-4000

Houston, TX Tel: 281-894-5983

Indianapolis Noblesville, IN Tel: 317-773-8323 Fax: 317-773-5453 Tel: 317-536-2380

Los Angeles Mission Viejo, CA Tel: 949-462-9523 Fax: 949-462-9608 Tel: 951-273-7800

Raleigh, NC Tel: 919-844-7510

New York, NY Tel: 631-435-6000

San Jose, CA Tel: 408-735-9110 Tel: 408-436-4270

Canada - Toronto Tel: 905-695-1980 Fax: 905-695-2078

ASIA/PACIFIC

Australia - Sydney Tel: 61-2-9868-6733

China - Beijing Tel: 86-10-8569-7000 China - Chengdu

Tel: 86-28-8665-5511 China - Chongqing Tel: 86-23-8980-9588

China - Dongguan Tel: 86-769-8702-9880

China - Guangzhou Tel: 86-20-8755-8029

China - Hangzhou Tel: 86-571-8792-8115

China - Hong Kong SAR Tel: 852-2943-5100

China - Nanjing Tel: 86-25-8473-2460

China - Qingdao Tel: 86-532-8502-7355

China - Shanghai Tel: 86-21-3326-8000

China - Shenyang Tel: 86-24-2334-2829

China - Shenzhen Tel: 86-755-8864-2200

China - Suzhou Tel: 86-186-6233-1526

China - Wuhan Tel: 86-27-5980-5300

China - Xian Tel: 86-29-8833-7252

China - Xiamen Tel: 86-592-2388138 China - Zhuhai

Tel: 86-756-3210040

ASIA/PACIFIC

India - Bangalore Tel: 91-80-3090-4444

India - New Delhi Tel: 91-11-4160-8631 India - Pune

Tel: 91-20-4121-0141

Japan - Osaka Tel: 81-6-6152-7160

Japan - Tokyo Tel: 81-3-6880- 3770

Korea - Daegu Tel: 82-53-744-4301

Korea - Seoul Tel: 82-2-554-7200

Malaysia - Kuala Lumpur Tel: 60-3-7651-7906

Malaysia - Penang Tel: 60-4-227-8870

Philippines - Manila Tel: 63-2-634-9065

Singapore Tel: 65-6334-8870

Taiwan - Hsin Chu

Tel: 886-3-577-8366 Taiwan - Kaohsiung Tel: 886-7-213-7830

Taiwan - Taipei Tel: 886-2-2508-8600

Thailand - Bangkok Tel: 66-2-694-1351

Vietnam - Ho Chi Minh Tel: 84-28-5448-2100

Tel: 31-416-690399 Fax: 31-416-690340

Italy - Padova

EUROPE

Austria - Wels

Tel: 43-7242-2244-39

Tel: 45-4485-5910

Fax: 45-4485-2829

Tel: 358-9-4520-820

Tel: 33-1-69-53-63-20

Fax: 33-1-69-30-90-79

Germany - Garching

Tel: 49-2129-3766400

Germany - Heilbronn

Germany - Karlsruhe

Tel: 49-7131-72400

Tel: 49-721-625370

Germany - Munich

Tel: 49-89-627-144-0

Fax: 49-89-627-144-44

Germany - Rosenheim

Tel: 49-8031-354-560

Israel - Ra'anana

Italy - Milan

Tel: 972-9-744-7705

Tel: 39-0331-742611

Fax: 39-0331-466781

Tel: 39-049-7625286

Netherlands - Drunen

Tel: 49-8931-9700

Germany - Haan

Finland - Espoo

France - Paris

Fax: 43-7242-2244-393

Denmark - Copenhagen

Norway - Trondheim Tel: 47-7288-4388

Poland - Warsaw Tel: 48-22-3325737

Romania - Bucharest Tel: 40-21-407-87-50

Spain - Madrid Tel: 34-91-708-08-90 Fax: 34-91-708-08-91

Sweden - Gothenberg Tel: 46-31-704-60-40

Sweden - Stockholm Tel: 46-8-5090-4654

UK - Wokingham Tel: 44-118-921-5800 Fax: 44-118-921-5820