

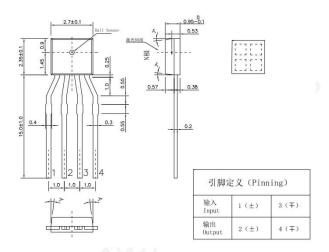
# MW922 InSb Hall Element

Ultra High-sensitivity InSb Hall element

Thin-type SIP Package

Shipped in Bulk by Pack (500Pcs devices per pack)

# Dimensional Drawing (Unit: mm)



## Absolute Maximum Rating

Operating Temperature Range Storage Temperature Range Maximum Input Voltage Icmax

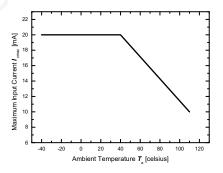


Figure 1. Maximum input current Icmax

Copy Right Reserved JZWI-DS-011 Version 2.0 Matrixopto.Co.,Ltd is the owner of the trademarks used in this document, which has the exclusive right to prevent



## Electrical Characteristics (RT=25°C)

Table 1. Electrical Characteristics of MW922.

Item	Symbol	Test Condi.	Min.	Тур.	Max.	Unit
Hall Voltage	<b>V</b> <sub>H</sub>	$B = 50 \text{mT}, V_C = 1 \text{V}$ $T_a = \text{RT}$	310		415	mV
Input Resistance	<b>R</b> in	$B = 0mT, I_C = 0.1mA$ $T_a = RT$	240		550	Ω
Output Resistance	<b>R</b> out	$B = 0mT, I_C = 0.1mA$ $T_a = RT$	240		550	Ω
Offset Voltage	<b>V</b> os	$\boldsymbol{B}$ = 0mT, $\boldsymbol{V}_{C}$ = 1V $\boldsymbol{T}_{a}$ = RT	-7		+7	mV
Temp. Coeffi. of $V_{H}$	α <b>V</b> <sub>H</sub>	$B = 50 \text{mT}, I_C = 1 \text{mA},$ $T_a = 0 ^{\circ}\text{C} \sim 40 ^{\circ}\text{C}$		-1.8		%/°C
Temp. Coeffi. of <b>R</b> <sub>in</sub>	α <b>R</b> in	$B = 50 \text{mT}, I_C = 5 \text{mA},$ $T_a = 0 ^{\circ}\text{C} \sim 40 ^{\circ}\text{C}$		-1.8		%/°C
Dielectric strength		100V D.C	1.0			МΩ

#### Note:

1.  $V_{\rm H} = V_{\rm H-M} - V_{\rm os}$ 

In which  $V_{\text{H-M}}$  is the Output Hall Voltage,  $V_{\text{H}}$  is the Hall Voltage and  $V_{\text{os}}$  is the offset Voltage under the identical electrical stimuli.

2. 
$$\alpha V_H = \frac{1}{V_H(T_1)} \times \frac{V_H(T_3) - V_H(T_2)}{(T_3 - T_2)} \times 100$$

3. 
$$\alpha R_{in} = \frac{1}{R_{in}(T_1)} \times \frac{R_{in}(T_3) - R_{in}(T_2)}{(T_3 - T_2)} \times 100$$

$$T_1 = 20$$
°C,  $T_2 = 0$ °C,  $T_3 = 40$ °C

# Classification of Output Hall Voltage ( $V_H$ )

Table 2. Classification of Hall Voltage

Rank	<b>V</b> <sub>H</sub> [mV]	Conditions	
G	310 ~ 370	D	
Н	360 ~ 415	B=50mT, <b>V</b> c=1V	

Copy Right Reserved JZWI-DS-011 Version 2.0 Matrixopto.Co.,Ltd is the owner of the trademarks used in this document, which has the exclusive right to prevent



## **Characteristic Curves**

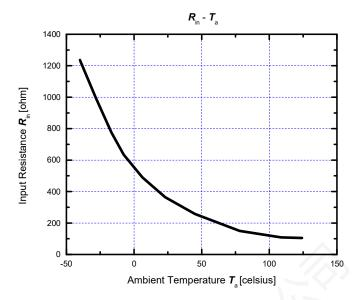


Figure 2. Input resistance  $R_{in}$  as a function of ambient temperature  $T_{a.}$ 

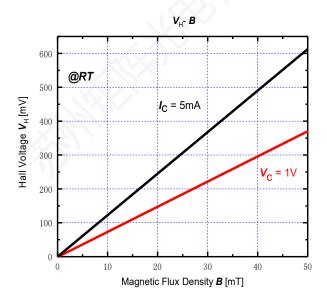


Figure 3. Hall voltage  $V_H$  as a function of magnetic flux density B.

Copy Right Reserved JZWI-DS-011 Version 2.0



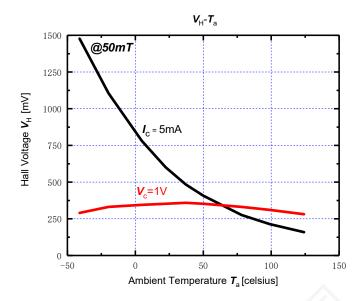


Figure 4. Hall voltage  $V_H$  as a function of ambient temperature  $T_{a.}$ 

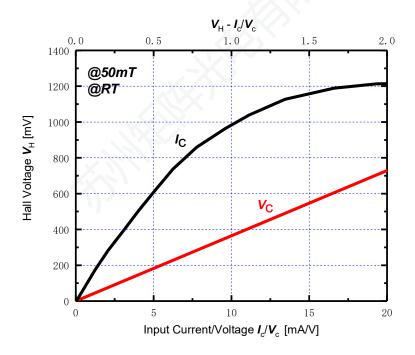


Figure 5. Hall voltage  $V_H$  as a function of electrical stimuli  $I_c/V_c$ .

any third parties not having the owner's consent from using in the course of trade identical or similar signs for goods or services where such use would result in a likelihood of confusion.



# Reliability Test Terms

**Table 2.** Reliability Test Terms, Conditions and Duration.

No.	Terms	Conditions	Duration
1	High Temperature Storage (HTS)	[JEITA EIAJ ED-4701]  T <sub>a</sub> =150 ( 0 ~ +10 ) °C	1000 hrs
2	Heat Cycle (HC)	[JEITA EIAJ ED-4701] $T_a = -55^{\circ}\text{C} \sim 150  ^{\circ}\text{C}$ high temp normal temp low temp. $30  \text{min}  -  5  \text{min}  -  30  \text{min}$	30 cycles
3	Temp. Humidity Storage (THS)	[JEITA EIAJ ED-4701] $T_a = 85 \pm 3 ^{\circ}\text{C}$ , $R_H = 85 \pm 5 ^{\circ}\text{M}$	1000 hrs
4	Resist. to Hand Soldering Heat (RHSH)	[JEITA EIAJ ED-4701]  Dipped in the 300±5 °C  solder up to the 1 mm part from the body	5 sec
5	High Temp. Operating (HTO)	$\mathcal{T}_{a}$ =120 °C , $\mathcal{V}_{c}$ =1V	1000 hrs

### Criteria:

- Variation of Hall Voltage  $\it V_{\rm H}$  and input/output resistances  $\it R_{\rm in/out}$  are less than 20%.
- Variation of offset voltage  $V_{os}$  is less than  $\pm 16$ mV.
- Other parameters in Table 1. are still within their ranges stated in Table 1.

any third parties not having the owner's consent from using in the course of trade identical or similar signs for goods or services where such use would result in a likelihood of confusion.



# Matrix Opto. Co., Ltd -MW922 InSb Hall Element-

## **Soldering Conditions**

The following conditions should be preserved. Solder ability should be checked by yourself, because it is depend on solder paste material and other parameters.

### Material of solder flux

- Use the resin based flux and refrain from using organic or inorganic acid based and water-soluble one.

### Cleansing of solder flux conditions

- Use Ethanol or Isopropyl alcohol as cleansing material.
- Process temperature should be 50 °C or less.
- Duration should be 5 minutes or less.

### Hand soldering conditions

- Apart from the mold resin more than 1mm.
- Solder at temperature 300 °C for less than 5s.

### Wave soldering conditions

- Temperature in Pre-heating zone should be lower than 150°C.
- Temperature in Soldering zone should be lower than 280°C.



# **Precautions for ESD**

This product is the device that is sensitive to ESD (Electrostatic Discharge). Handling Hall Elements with the ESD-Caution mark under the environment in which

- Static electrical charge is unlikely to arise (Ex: Relative Humidity over 40%RH).
- Wearing the anti-static suit and wristband when handling the devices.
- Implementing measures against ESD as for containers that directly touch the devices.

## **Precautions for Storage**

- Products should be stored at an appropriate temperature and humidity (5°C to 35°C, 40%RH to 60%RH) after the unsealing of the MBB. Keeping products away from chlorine and corrosive gas.
- For storage longer than 2 years

Products are sealed in MBB with a desiccant. It is recommended to store in nitrogen atmosphere with MBB sealed. Oxygen and  $H_2O$  of atmosphere oxidizes leads of products and lead solder ability get worse.

# **Precautions for Safety**

- Do not alter the form of this product into a gas, powder or liquid through burning, crushing or chemical processing.
- Observe laws and company regulations when discarding this product.