

JIANGSU CHANGJING ELECTRONICS TECHNOLOGY CO., LTD.

AD-DTC144E Series Digital Transistor (Built-In Resistors)

AD-DTC144EM/DTC144EE/DTC144EUA/DTC144EKA/DTC144ECA/DTC144ESA Digital transistor (NPN)

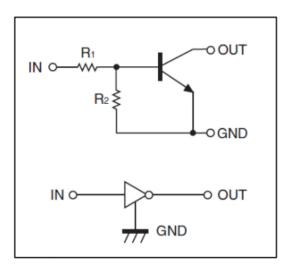
FEATURES

- Built-in bias resistors enable the configuration of an inverter circuit without connecting external input resistors (see equivalent circuit)
- The bias resistors consist of thin-film resistors with complete isolation to allow negative biasing of the input. They also have the advantage of almost completely eliminating parasitic effects.
- Only the on/off conditions need to be set for operation, making device design easier
- AEC-Q101 qualified

PIN CONNECTIONS

AD-DTC144EM	SOT-723	AD-DTC144EE	SOT-523
	1. IN 2. GND 3. OUT		1. IN 2. GND 3. OUT
AD-DTC144EUA	SOT-323	AD-DTC144EKA	SOT-23-3L
	1. IN 2. GND 3. OUT	1 2	1. IN 2. GND 3. OUT
AD-DTC144ECA 3	SOT-23	AD-DTC144ESA	TO-92S
1 2	1.IN 2.GND 3.OUT	1 2 3	1. GND 2. OUT 3. IN

EQUIVALENT CIRCUIT



ORDERING INFORMATION

Part number	Marking	Package	Packing method	Pack quantity
AD-DTC144EM	<u>-</u> 26	SOT-723	Reel	8000pcs/reel
AD-DTC144EE	<u>-</u> 26	SOT-523	Reel	3000pcs/reel
AD-DTC144EUA	<u>-</u> 26	SOT-323	Reel	3000pcs/reel
AD-DTC144EKA	<u>-</u> 26	SOT-23-3L	Reel	3000pcs/reel
AD-DTC144ECA	<u>2</u> 6	SOT-23	Reel	3000pcs/reel
AD-DTC144ESA	C144 E XXX ¹⁾	TO-92S	Bulk	1000pcs/bag
AD-DTC144ESA-TA	C144 E XXX ¹⁾	TO-92S	Таре	3000pcs/box

¹⁾ XXX = Date code

MAXIMUM RATINGS (T_j = 25°C unless otherwise specified)

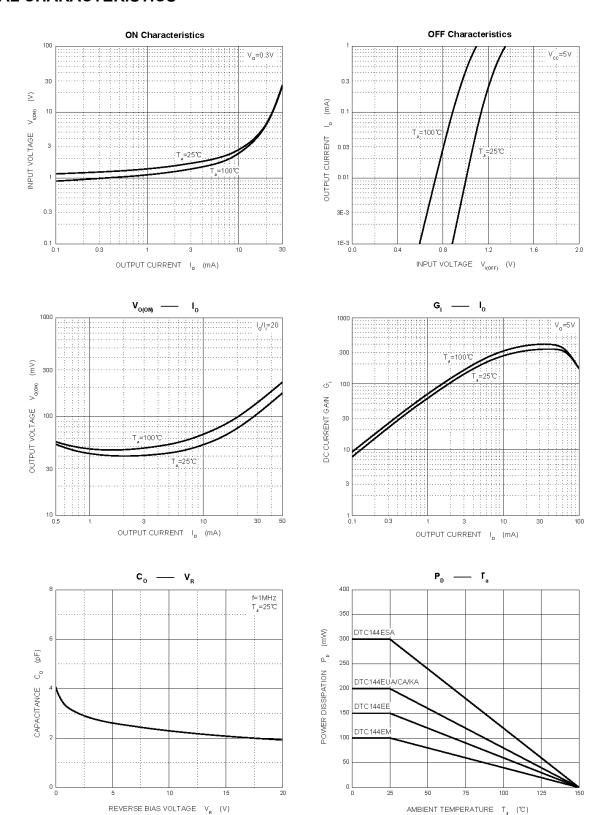
Parameter	Symbol			Va	lue			Unit
		М	Е	UA	CA	KA	SA	
Supply voltage	Vcc	50						V
Input voltage	V _{IN}	-10 ~ 40						V
Output current	lo 1)	30						mA
Peak collector current	Ісм	100						mA
Maximum power dissipation	P _D 1)	100	150	200	200	200	300	mW
Operating junction and storage temperature range	T _j , T _{stg}	-55 ~ 150						°C

ELECTRICAL CHARACTERISTICS ($T_j = 25^{\circ}C$ unless otherwise specified)

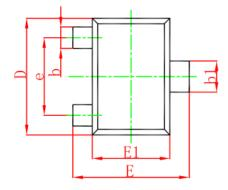
Parameter	Symbol	Test condition	Min	Тур	Max	Unit
Input voltage	$V_{I(off)}$	V _{CC} = 5V, I _O = 100μA	0.5	-	-	V
Input voltage	V _{I(on)}	$V_0 = 0.3V$, $I_0 = 2mA$	-	-	3	V
Output voltage	$V_{O(on)}$	I _O /I _I = 10mA/0.5mA	-	-	0.3	V
Input current	l _l	V _I = 5V	-	-	0.18	mA
Output current	I _{O(off)}	V _{CC} = 50V, V _I = 0V	-	-	0.5	μΑ
DC current gain	Gı	V _O = 5V, I _O = 5mA	68	-	-	-
Input resistance	R ₁		32.9	47	61.1	kΩ
Resistance ratio	R ₂ /R ₁		8.0	1	1.2	
Transition frequency	f⊤	Vo = 10V, Io = 5mA, f = 100MHz	-	250	-	MHz

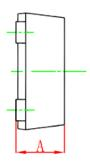
¹⁾ Maximum allowed temperature T_j = 25°C.

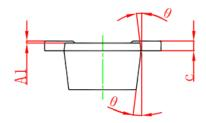
TYPICAL CHARACTERISTICS



SOT-723 PACKAGE OUTLINE DIMENSIONS

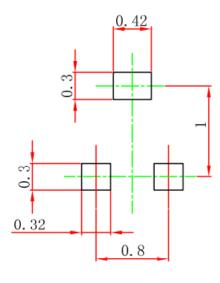






Symbol	Dimensions	In Millimeters	Dimension	Dimensions In Inches			
Symbol	Min.	Max.	Min.	Max.			
Α	0.430	0.500	0.017	0.020			
A1	0.000	0.050	0.000	0.002			
b	0.170	0.270	0.007	0.011			
b1	0.270	0.370	0.011	0.015			
С	0.080	0.150	0.003	0.006			
D	1.150	1.250	0.045	0.049			
E	1.150	1.250	0.045	0.049			
E1	0.750	0.850	0.030	0.033			
е	0.80	OTYP.	0.031TYP.				
θ	7° F	REF.	7° I	REF.			

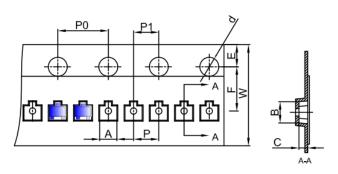
SOT-723 SUGGESTED PAD LAYOUT



- 1. Controlling dimension in millimeters.
- 2. General tolerance: ±0.05mm.
- 3. The pad layout is for reference purpose only.

SOT-723 TAPE AND REEL

SOT-723 Embossed Carrier Tape

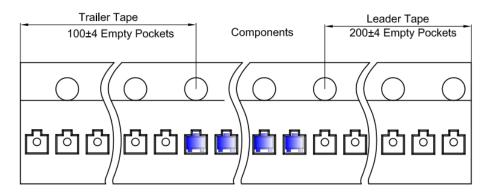


Packaging Description:

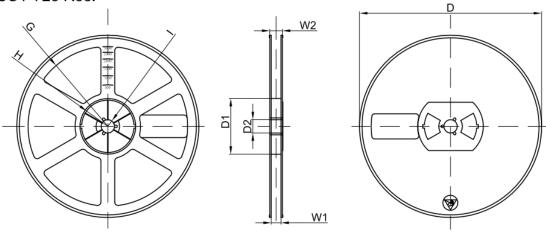
SOT-723 parts are shipped in tape. The carrier tape is made from a dissipative (carbon filled) polycarbonate resin. The cover tape is a multilayer film (Heat Activated Adhesive in nature) primarily composed of polyester film, adhesive layer, sealant, and anti-static sprayed agent. These reeled parts in standard option are shipped with 8,000 units per 7" or 17.8cm diameter reel. The reels are clear in color and is made of polystyrene plastic (anti-static coated).

	Dimensions are in millimeter									
Pkg type	Α	В	С	d	E	F	P0	Р	P1	W
SOT-723	1.33	1.45	0.61	Ø1.50	1.75	3.50	4.00	2.00	2.00	8.00

SOT-723 Tape Leader and Trailer



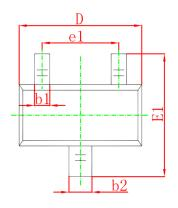
SOT-723 Reel

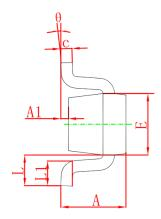


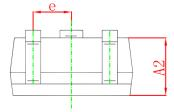
	Dimensions are in millimeter										
Reel Option	D	D1	D2	G	Н	I	W1	W2			
7"Dla	Ø178.00	54.40	13.00	R78.00	R25.60	R6.50	9.50	12.30			

REEL	Reel Size	Вох	Box Size(mm)	Carton	Carton Size(mm)	G.W.(kg)
8000 pcs	7 inch	120,000 pcs	203×203×195	480,000 pcs	438×438×220	

SOT-523 PACKAGE OUTLINE DIMENSIONS

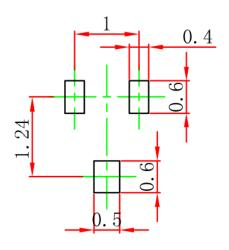






Cumbal	Dimensions	In Millimeters	Dimensions In Inches			
Symbol	Min.	Max.	Min.	Max.		
Α	0.700	0.900	0.028	0.035		
A1	0.000	0.100	0.000	0.004		
A2	0.700	0.800	0.028	0.031		
b1	0.150	0.250	0.006	0.010		
b2	0.250	0.350	0.010	0.014		
С	0.100	0.200	0.004	0.008		
D	1.500	1.700	0.059	0.067		
E	0.700	0.900	0.028	0.035		
E1	1.450	1.750	0.057	0.069		
е	0.500	TYP.	0.020	TYP.		
e1	0.900	1.100	0.035	0.043		
L	0.400	REF.	0.016 REF.			
L1	0.260	0.460	0.010	0.018		
θ	0°	8°	0°	8°		

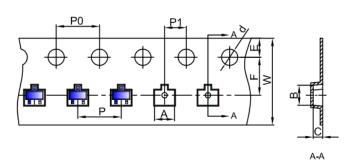
SOT-523 SUGGESTED PAD LAYOUT



- 1. Controlling dimension in millimeters.
- 2. General tolerance: ±0.05mm.
- 3. The pad layout is for reference purpose only.

SOT-523 TAPE AND REEL

SOT-523 Embossed Carrier Tape

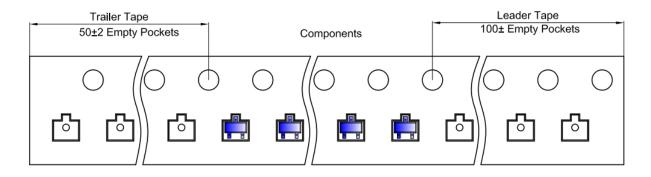


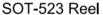
Packaging Description:

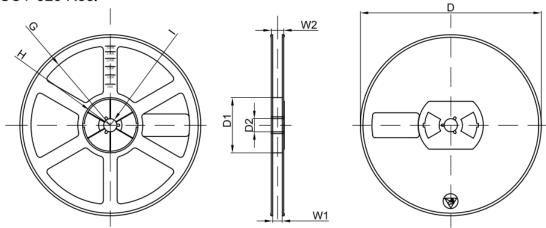
SOT-523 parts are shipped in tape. The carrier tape is made from a dissipative (carbon filled) polycarbonate resin. The cover tape is a multilayer film (Heat Activated Adhesive in nature) primarily composed of polyester film, adhesive layer, sealant, and anti-static sprayed agent. These reeled parts in standard option are shipped with 3,000 units per 7" or 17.8cm diameter reel. The reels are clear in color and is made of polystyrene plastic (anti-static coated).

	Dimensions are in millimeter										
Pkg type	Α	В	С	d	E	F	P0	Р	P1	W	
SOT-523	1.85	1.85	0.875	Ø1.50	1.75	3.50	4.00	4.00	2.00	8.00	

SOT-523 Tape Leader and Trailer



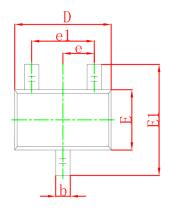


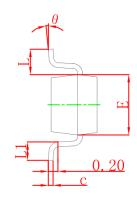


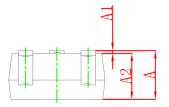
	Dimensions are in millimeter										
Reel Option	D	D1	D2	G	Н	I	W1	W2			
7"Dia	Ø178.00	54.40	13.00	R78.00	R25.60	R6.50	9.50	12.30			

REEL	Reel Size	Вох	Box Size(mm)	Carton	Carton Size(mm)	G.W.(kg)
3000 pcs	7 inch	45,000 pcs	203×203×195	180,000 pcs	438×438×220	

SOT-323 PACKAGE OUTLINE DIMENSIONS

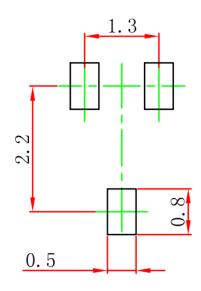






Cumbal	Dimensions	In Millimeters	Dimension	s In Inches
Symbol	Min	Max	Min	Max
Α	0.900	1.100	0.035	0.043
A1	0.000	0.100	0.000	0.004
A2	0.900	1.000	0.035	0.039
b	0.200	0.400	0.008	0.016
С	0.080	0.150	0.003	0.006
D	2.000	2.200	0.079	0.087
Е	1.150	1.350	0.045	0.053
E1	2.150	2.450	0.085	0.096
е	0.650) TYP	0.026	6 TYP
e1	1.200	1.400	0.047	0.055
L	0.52	REF	0.021	1 REF
L1	0.260	0.460	0.010	0.018
θ	0°	8°	0°	8°

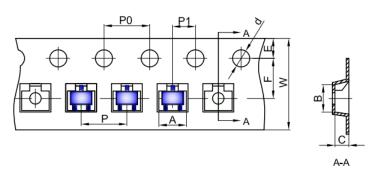
SOT-323 SUGGESTED PAD LAYOUT



- 1. Controlling dimension in millimeters.
- 2. General tolerance: ±0.05mm.
- 3. The pad layout is for reference purpose only.

SOT-323 TAPE AND REEL

SOT-323 Embossed Carrier Tape

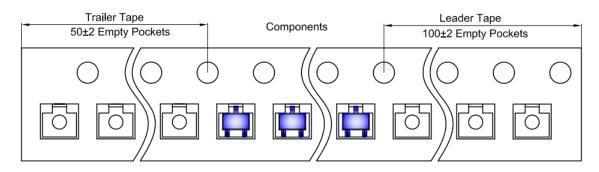


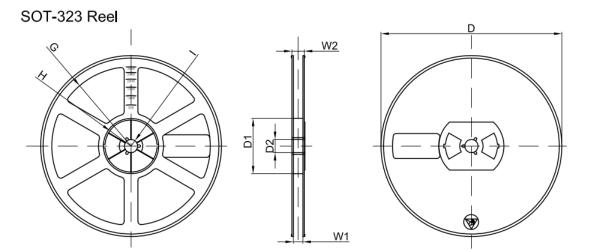
Packaging Description:

SOT-323 parts are shipped in tape. The carrier tape is made from a dissipative (carbon filled) polycarbonate resin. The cover tape is a multilayer film (Heat Activated Adhesive in nature) primarily composed of polyester film, adhesive layer, sealant, and anti-static sprayed agent. These reeled parts in standard option are shipped with 3,000 units per 7" or 17.8cm diameter reel. The reels are clear in color and is made of polystyrene plastic (anti-static coated).

	Dimensions are in millimeter									
Pkg type	Α	В	С	d	E	F	P0	Р	P1	W
SOT-323	2.25	2.55	1.19	Ø1.55	1.75	3.50	4.00	4.00	2.00	8.00

SOT-323 Tape Leader and Trailer

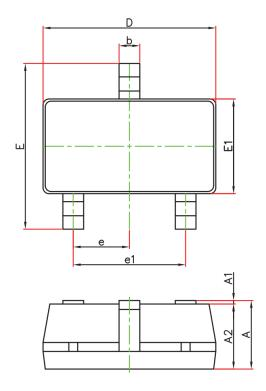


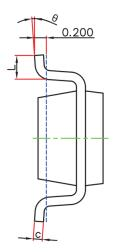


	Dimensions are in millimeter										
Reel Option	Reel Option D D1 D2 G H I W1 W2										
7"Dia	Ø178.00	54.40	13.00	R78.00	R25.60	R6.50	9.50	12.30			

REEL	Reel Size	Вох	Box Size(mm)	Carton	Carton Size(mm)	G.W.(kg)
3000 pcs	7 inch	45,000 pcs	203×203×195	180,000 pcs	438×438×220	

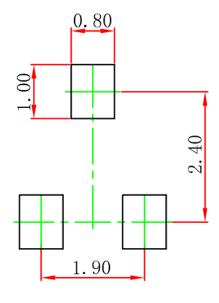
SOT-23-3L PACKAGE OUTLINE DIMENSIONS





Symbol	Dimensions In	n Millimeters	Dimension	s In Inches
Symbol	Min.	Max.	Min.	Max.
Α	1.050	1.250	0.041	0.049
A1	0.000	0.100	0.000	0.004
A2	1.050	1.150	0.041	0.045
b	0.300	0.500	0.012	0.020
С	0.100	0.200	0.004	0.008
D	2.820	3.020	0.111	0.119
E1	1.500	1.700	0.059	0.067
E	2.650	2.950	0.104	0.116
е	0.950(0.950(BSC)		(BSC)
e1	1.800	2.000	0.071	0.079
L	0.300	0.600	0.012	0.024
θ	0°	8°	0°	8°

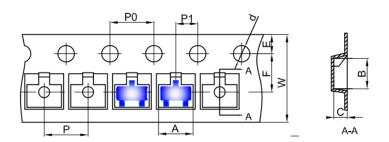
SOT-23-3L SUGGESTED PAD LAYOUT



- 1. Controlling dimension in millimeters.
- 2. General tolerance: ±0.05mm.
- 3. The pad layout is for reference purpose only.

SOT-23-3L TAPE AND REEL

SOT-23-3L Embossed Carrier Tape

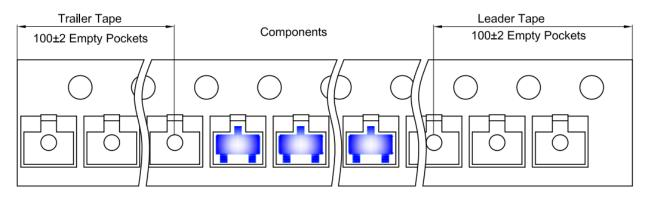


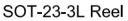
Packaging Description:

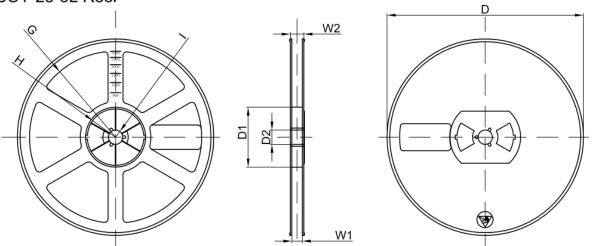
SOT-23-3L parts are shipped in tape. The carrier tape is made from a dissipative (carbon filled) polycarbonate resin. The cover tape is a multilayer film (Heat Activated Adhesive in nature) primarily composed of polyester film, adhesive layer, sealant, and anti-static sprayed agent. These reeled parts in standard option are shipped with 3,000 units per 7" or 18.0cm diameter reel. The reels are clear in color and is made of polystyrene plastic (anti-static coated).

	Dimensions are in millimeter									
Pkg type	Α	В	С	d	E	F	P0	Р	P1	W
SOT-23-3L	3.18	3.28	1.32	Ø1.50	1.75	3.50	4.00	4.00	2.00	8.00

SOT-23-3L Tape Leader and Trailer



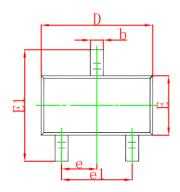


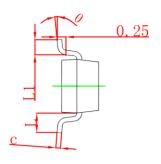


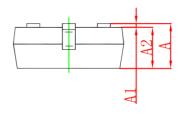
	Dimensions are in millimeter									
Reel Option D D1 D2 G H I W1 W2										
7"Dia	Ø180.00	60.00	13.00	R78.00	R25.60	R6.50	9.50	13.10		

REEL	Reel Size	Box	Box Size(mm)	Carton	Carton Size(mm)	G.W.(kg)
3000 pcs	7 inch	30,000 pcs	203×203×195	120,000 pcs	438×438×220	

SOT-23 PACKAGE OUTLINE DIMENSIONS

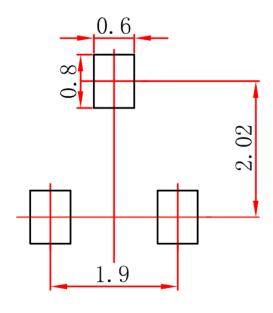






Cumbal	Dimensions	In Millimeters	Dimension	s In Inches
Symbol	Min	Max	Min	Max
Α	0.900	1.150	0.035	0.045
A1	0.000	0.100	0.000	0.004
A2	0.900	1.050	0.035	0.041
b	0.300	0.500	0.012	0.020
С	0.080	0.150	0.003	0.006
D	2.800	3.000	0.110	0.118
E	1.200	1.400	0.047	0.055
E1	2.250	2.550	0.089	0.100
е	0.950	TYP	0.037	7 TYP
e1	1.800	2.000	0.071	0.079
L	0.550	REF	0.022	REF
L1	0.300	0.500	0.012	0.020
θ	0°	8°	0°	8°

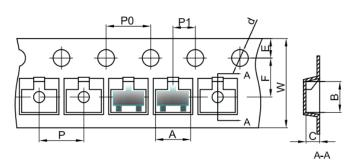
SOT-23 SUGGESTED PAD LAYOUT



- 1. Controlling dimension in millimeters.
- 2. General tolerance: ±0.05mm.
- 3. The pad layout is for reference purpose only.

SOT-23 TAPE AND REEL

SOT-23 Embossed Carrier Tape

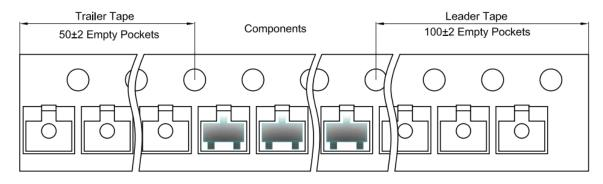


Packaging Description:

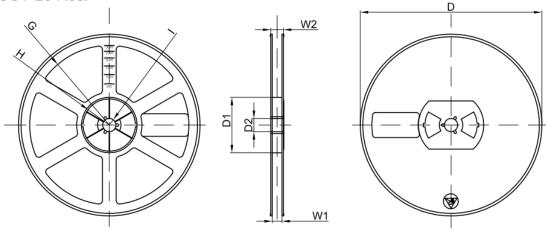
SOT-23 parts are shipped in tape. The carrier tape is made from a dissipative (carbon filled) polycarbonate resin. The cover tape is a multilayer film (Heat Activated Adhesive in nature) primarily composed of polyester film, adhesive layer, sealant, and anti-static sprayed agent. These reeled parts in standard option are shipped with 3,000 units per 7" or 17.8cm diameter reel. The reels are clear in color and is made of polystyrene plastic (anti-static coated).

	Dimensions are in millimeter										
Pkg type	Pkg type A B C d E F P0 P P1 W										
SOT-23	3.15	2.77	1.22	Ø1.50	1.75	3.50	4.00	4.00	2.00	8.00	

SOT-23 Tape Leader and Trailer



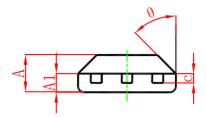


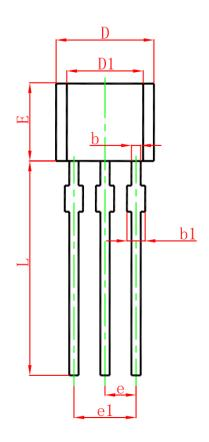


	Dimensions are in millimeter										
Reel Option D D1 D2 G H I W1 W2											
7"Dia	Ø178.00	54.40	13.00	R78.00	R25.60	R6.50	9.50	12.30			

REEL	Reel Size	Вох	Box Size(mm)	Carton	Carton Size(mm)	G.W.(kg)
3000 pcs	7 inch	45,000 pcs	203×203×195	180,000 pcs	438×438×220	

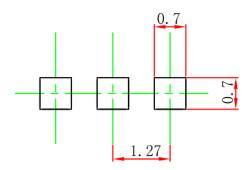
TO-92S PACKAGE OUTLINE DIMENSIONS





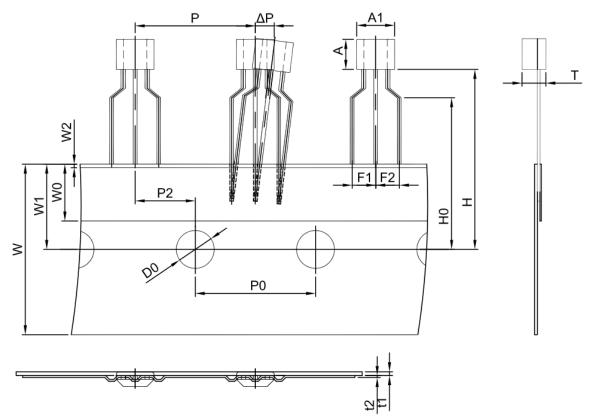
Symbol	Dimensions	In Millimeters	Dimensions In Inches		
	Min.	Max.	Min.	Max.	
Α	1.420	1.620	0.056	0.064	
A1	0.660	0.860	0.026	0.034	
b	0.330	0.480	0.013	0.019	
b1	0.400	0.510	0.016	0.020	
С	0.330	0.510	0.013	0.020	
D	3.900	4.100	0.154	0.161	
D1	2.280	2.680	0.090	0.106	
E	3.050	3.250	0.120	0.128	
е	1.270 TYP.		0.050 TYP.		
e1	2.440	2.640	0.096	0.104	
Ĺ	15.100	15.500	0.594	0.610	
θ	45° TYP.		45° TYP.		

TO-92S SUGGESTED PAD LAYOUT

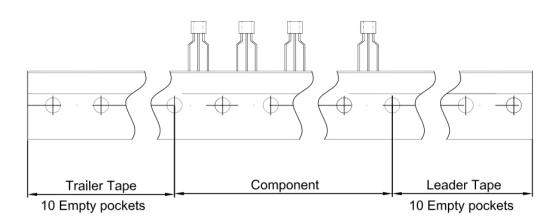


- 1. Controlling dimension in millimeters.
- 2. General tolerance: ±0.05mm.
- 3. The pad layout is for reference purpose only.

TO-92S PACKAGE TAPING DIMENSION



Dimiensions are in millimeter								
A1	Α	Т	Р	P0	P2	F1	F2	W
4.0	3.15	1.52	12.7	12.7	6.35	2.5	2.5	18.0
W0	W1	W2	Н	H0	D0	t1	t2	ΔΡ
6.0	9.0	1.0	19.0	16.0	4.0	0.4	0.2	0



Package	Вох	Box Size(mm)	Carton	Carton Size(mm)
TO-92S	3000 pcs	333×162×43	30,000 pcs	350×340×250

PUBLISHED BY

JIANGSU CHANGJING ELECTRONICS TECHNOLOGY CO., LTD.

13th Floor, C Block, Tengfei Building, Yan Chuang Yuan, Nanjing Jiangbei New Area, China

LEGAL DISCLAIMER

The information given in this document shall in no event be regarded as a guarantee of conditions or characteristics. With respect to any examples, hints or typical values stated herein and/or any information regarding the application of the device, JSCJ hereby disclaims any and all warranties and liabilities of any kind, including without limitation, warranties of non-infringement of intellectual property rights of any third party.

In addition, any information given in this document is subject to customer's compliance with its obligations stated in this document and any applicable legal requirements, norms and standards concerning customer's products and any use of the product of JSCJ in customer's applications.

The data contained in this document is exclusively intended for technically trained staff. It is the responsibility of customer's technical departments to evaluate the suitability of the product for the intended application and the completeness of the product information given in this document with respect to such application.

INFORMATION

For further information on technology, delivery terms and conditions as well as prices, please contact your nearest JSCJ office (www.jscj-elec.com).

WARNINGS

Due to technical requirements, products may contain dangerous substances. For information on the types in question, please contact your nearest JSCJ office.

Except as otherwise explicitly approved by JSCJ in a written document signed by authorized representatives of JSCJ, JSCJ's products may not be used in any applications where a failure of the product or any consequences of the use thereof can reasonably be expected to result in personal injury.