

Product Brief



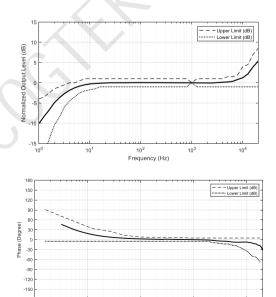
RA2718B

COMPACT ANALOG BOTTOM PORT MICROPHONE

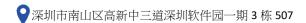
PRODUCT DESCRIPTION

The RA2718B features matched sensitivity, ultra-low cut-off frequency response, which is ideal for the use in compact portable devices. Its bottom port silicon analog microphone with high signal-to-noise ratio, tightened sensitivity, is suitable for near far pick-up application such as speaker phone, and smart speaker.

The RA2718B performs a flat low-frequency response with cut-off frequency down to 10 Hz. This makes RA2718B as an excellent choice for functions requiring precise phase matching, such as the straight noise cancellation (SNC), the active noise cancellation (ANC), the environmental noise cancellation (ENC) or the acoustic echo cancellation (AEC).



0755-26907580



PRODUCT FEATURES

- ✓ Flat Frequency Response
 - Low Frequency cut-off: <10Hz
 - High Frequency Flatness: 14KHz
- ✓ Sensitivity of -39 \pm 0.5 dBV/Pa
- ✓ High SNR of 64 dBV/Pa
- ✓ 127 dB SPL Acoustic Overload Point
- ✓ 2.75 x 1.85 x 0.95 mm Surface-Mount Package with Bottom Port

PRODUCT BENEFITS

- √ High Flatness: 10Hz(@-1dB) to 8KHz(@+1dB)
- +/-0.5dB uniformity to ensure product performance stability
- √ 3 passes IR reflow at 260°C
- ✓ Test# according to AEC-Q100-REV-G

TYPICAL APPLICATIONS

- ✓ Smartphone, earphone, speaker phone
- ✓ Wearable Intelligent Equipment
- ✓ True Wireless Stereo
- ✓ Smart Speaker, Conferencing Phone
- ✓ ANC/ENC Headsets

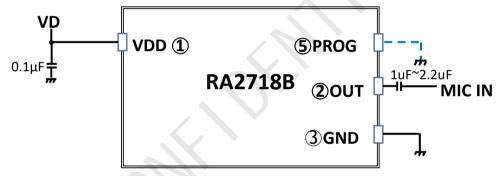
customers@recogtek.com

Acoustic Characteristics

Test Conditions: $T_A = 25\pm2^{\circ}C$, $55\%\pm20\%$ R.H., $V_{DD} = 2.5V$, no load, unless otherwise indicated

Parameter	Symbol	Values			Haita	Notes
		Min	Тур.	Max	Units	1,000
Supply Voltage	V_{DD}	1.6	2.5	3.6	٧	
Supply Current	I _{DD}		130		μΑ	
Sensitivity	SEN		-39		dBV/Pa	94dB SPL @1kHz, +/-0.5dB variation
Signal to Noise Ratio	SNR		64		dBV/Pa	94dB SPL @ 1kHz, A- weighted
Total Harmonic Distortion	THD		0.08		%	Measuring 2 nd to 5 th harmonic @1kHz
Acoustic Overload Point	AOP		127		dB SPL	THD = 10%, all operating modes
Low Freq. Cutoff Point	LFRO		3	6	Hz	-3dB relative to 1kHz
High Freq. Flatness	HFF		14	-	kHz	+3dB relative to 1kHz

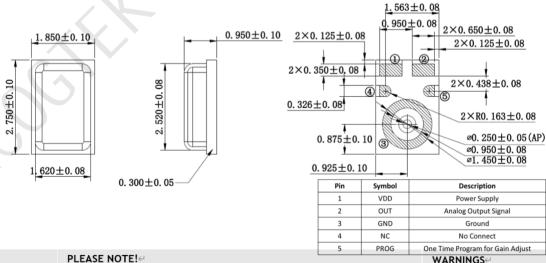
Typical Application



Note: 1. NC pin could be connected to GND or NC depends on SMT convenience.

2. PROM pin has internal pull-down resistor, which is either connected GND or NC.

PACKAGE INFORMATION



Published by

RECOGTEK Technologies←

@2020 RECOGTEK.←

ALL Rights Reserved. ←

PLEASE NOTE!←

The product brief is for information purposes of quickly understanding the key features, benefits. We kindly ask customers to refer to the relevant product datasheets provided by sales or marketing representatives. Our customers and their technical departments are required to evaluate the suitability of our products for the intended application. ←

RECOGTEK Technologies reserves the right to change the document and/or the information given herein at any time. ←

Excepts as otherwise explicitly approved written document signed by authorized representatives of RECOGTEK Technologies, our products may not be used in any life-endangering applications, including but not limited to nuclear, military, life-critical or any other applications where a failure of the product or any consequences of the use thereof can result in personal injury.