Digital transistors (built-in resistor) DTC614TU/DTC614TK

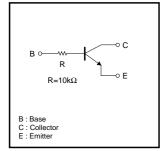
Features

- In addition to the features of regular digital transistors.
- 1) Low saturation voltage, typically
- VCE (sat) =40mV at Ic / IB=50mA / 2.5mA, makes these transistors ideal for muting circuits.
- 2) These transistors can be used at high current levels, Ic=600mA.

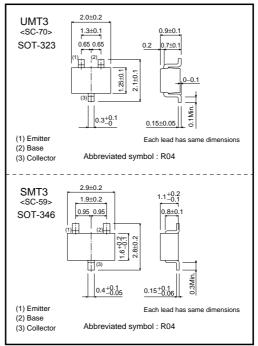
Structure

NPN digital transistor (Built-in resistor type)

Equivalent circuit



•External dimensions (Unit : mm)



•Absolute maximum ratings (Ta=25°C)

Parameter	Symbol	Limits	Unit
Collector-base voltage	Vcbo	20	V
Collector-emitter voltage	VCEO	20	V
Emitter-base voltage	VEBO	12	V
Collector current	lc	600	mA
Collector power dissipation	Pc	200	mW
Junction temperature	Tj	150	°C
Storage temperature	Tstg	-55 to +150	°C

Transistor

•Electrical characteristics (Ta=25°C)

Parameter	Symbol	Min.	Тур.	Max.	Unit	Conditions
Collector-base breakdown voltage	ВVсво	20	-	-	V	Ic=50μA
Collector-emitter breakdown voltage	BVCEO	20	-	-	V	Ic=1mA
Emitter-base breakdown voltage	ВУево	12	-	-	V	Ιε=50μΑ
Collector cutoff current	Ісво	-	-	0.5	μA	V _{CB} =20V
Emitter cutoff current	Іево	-	-	0.5	μA	V _{EB} =12V
Collector-emitter saturation voltage	VCE (sat)	-	40	150	mV	Ic / I _B =50mA / 2.5mA
DC current transfer ratio	hfe	820	-	2700	-	Vce=5V, Ic=50mA
Input resistance	R1	7	10	13	kΩ	_
Transition frequency	f⊤	-	150	-	MHz	V _{CE} =10V, I _E =-50mA, f=100MHz *
Output "ON" resistance	Ron	-	0.9	-	Ω	VI=5V, R∟=1kΩ, f=1KHz

*Transition frequency of the device.

Packaging specifications and hre

Turno	Package	UMT3	SMT3
	Packaging type	Taping	Taping
Туре	Code	T106	T146
	Basic ordering unit (pieces)	3000	3000
DTC614TU		0	_
DTC614TK		_	0

Electrical characteristic curves

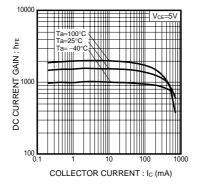


Fig.1 DC Current Gain vs. Collector Current

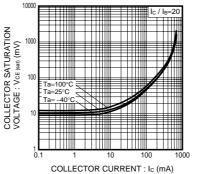


Fig.2 Collector-Emitter Saturation Voltage vs. Collector Current

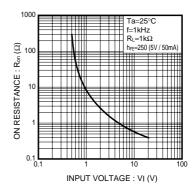


Fig.3 "ON" resistance vs. Input Voltage

•Ron measurement circuit

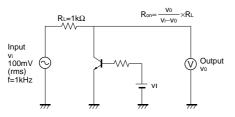


Fig.4 Output "ON" resistance (Ron) measurement circuit

Rohm

Notes

- No technical content pages of this document may be reproduced in any form or transmitted by any means without prior permission of ROHM CO.,LTD.
- The contents described herein are subject to change without notice. The specifications for the product described in this document are for reference only. Upon actual use, therefore, please request that specifications to be separately delivered.
- Application circuit diagrams and circuit constants contained herein are shown as examples of standard use and operation. Please pay careful attention to the peripheral conditions when designing circuits and deciding upon circuit constants in the set.
- Any data, including, but not limited to application circuit diagrams information, described herein are intended only as illustrations of such devices and not as the specifications for such devices. ROHM CO.,LTD. disclaims any warranty that any use of such devices shall be free from infringement of any third party's intellectual property rights or other proprietary rights, and further, assumes no liability of whatsoever nature in the event of any such infringement, or arising from or connected with or related to the use of such devices.
- Upon the sale of any such devices, other than for buyer's right to use such devices itself, resell or otherwise dispose of the same, no express or implied right or license to practice or commercially exploit any intellectual property rights or other proprietary rights owned or controlled by
- ROHM CO., LTD. is granted to any such buyer.
- Products listed in this document are no antiradiation design.

The products listed in this document are designed to be used with ordinary electronic equipment or devices (such as audio visual equipment, office-automation equipment, communications devices, electrical appliances and electronic toys).

Should you intend to use these products with equipment or devices which require an extremely high level of reliability and the malfunction of with would directly endanger human life (such as medical instruments, transportation equipment, aerospace machinery, nuclear-reactor controllers, fuel controllers and other safety devices), please be sure to consult with our sales representative in advance.

About Export Control Order in Japan

Products described herein are the objects of controlled goods in Annex 1 (Item 16) of Export Trade Control Order in Japan.

In case of export from Japan, please confirm if it applies to "objective" criteria or an "informed" (by MITI clause) on the basis of "catch all controls for Non-Proliferation of Weapons of Mass Destruction.

ROHM