

ES2A thru ES2K

Surface Mount Glass Passivated Superfast Rectifier Reverse Voltage 50 to 600V Forward Current 2A

Features

- · Glass passivated superfast recovery Rectifiers
- Low leakage current
- Moisture sensitivity: level 1, per J-STD-020
- Solder dip 260 °C, 10 s
- Plastic package has Underwriters Laboratory Flammability Classification 94V-0
- Halogen-free according to IEC 61249-2-21 definition

Typical Applications

For use of general purpose rectification in lighting, cellular phone, portable device, power supplies and other consumer applications.

Maximum Ratings (TA = 25 °C unless otherwise noted)

				,					
Parameter	Symbol	ES2A	ES2B	ES2C	ES2D	ES2F	ES2G	ES2J	Unit
Maximum repetitive peak reverse voltage	V _{RRM}	50	100	150	200	300	400	600	V
Maximum RMS voltage	V _{RMS}	35	70	105	140	210	280	420	V
Maximum DC blocking voltage	V _{DC}	50	100	150	200	300	400	600	V
Maximum average forward rectified current	I _{F(AV)}				2.0				А
Peak forward surge current 8.3 ms single half sine-wave superimposed on rated load	I _{FSM}				50				A
Rating for fusing(t<8.3ms)	l ² t				10.0				A ² sec
Operating junction and storage temperature range	T _J , T _{STG}			-:	55 to +15	50			°C

Electrical Ch	aracteristics	(TA = 2	5 °C un	less oth	nerwise	noted)				
Parameter	Test Conditions	Symbol	ES2A	ES2B	ES2C	ES2D	ES2F	ES2G	ES2J	Unit
Maximum instantaneous forward voltage	I _F =2.0A T _A =25℃	V _F		0.	95	1	1	.3	1.7	Volts
Maximum DC reverse	T _A =25℃	1	10.0							μA
current at rated DC blocking voltage	T _A =100℃	I _R	100							
Maximum reverse recovery time	I _F =0.5A,I _R =1.0A,I _{RR} =0.2 5A	t _{rr}				35				nS
Typical junction capacitance	4.0 V, 1 MHz	CJ	25 20				pF			
Thermal Cha	racteristics									
Parameter		Symbol	ES2A	ES2B	ES2C	ES2D	ES2F	ES2G	ES2J	Unit
		$R_{ extsf{ heta}JA}$				75				
Typical thermal resistance	e ⁽¹⁾	$R_{ extsf{ heta}JC}$				20				°C/W
		$R_{ extsf{ heta}JI}$				25				

Notes:1. The thermal resistance from junction to ambient, case or mount, mounted on P.C.B with 8x8mm copper pads, 2 OZ, FR4 PCB



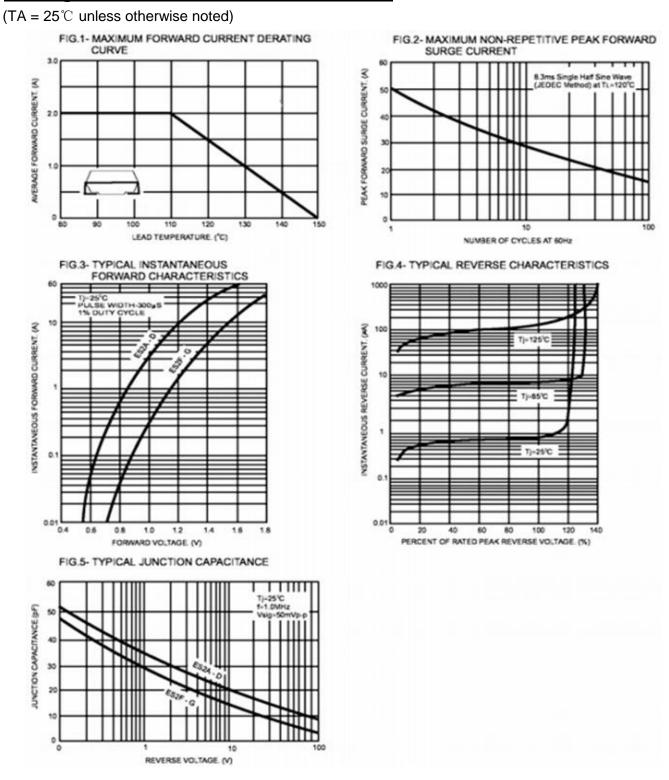
DO-214AA (SMB)



ES2A thru ES2K

Surface Mount Glass Passivated Superfast Rectifier Reverse Voltage 50 to 600V Forward Current 2A

Ratings and Characteristics Curves

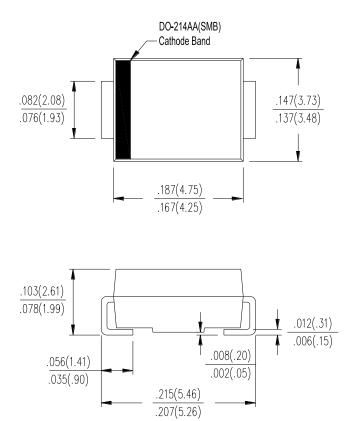


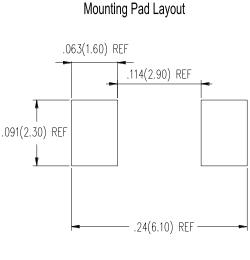


ES2A thru ES2K

Surface Mount Glass Passivated Superfast Rectifier Reverse Voltage 50 to 600V Forward Current 2A

Package Outline Dimensions

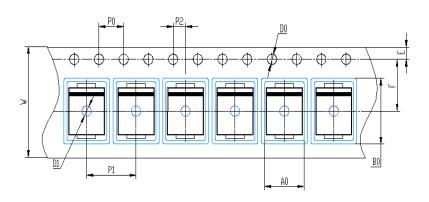




Packing Information

3000 pcs/Reel, 10 Reels/Box; 12mm Tape, 13" Reel

Tape & Reel Specification



Symbo	SMB (mm)
W	12 ± 0.2
Е	1.75 ± 0.1
F	5.5 \pm 0.05
DO	1.5 ± 0.1
D1	1.50 +0.1/-0
PO	4.0 ± 0.1
P1	8.0 ± 0.1
P2	2.0 ± 0.05
AO	3.95 ± 0.1
BO	5.74 \pm 0.1

Version

Revision content

Date



A

ES2A thru ES2K

Surface Mount Glass Passivated Superfast Rectifier

Reverse Voltage 50 to 600V Forward Current 2A

Initial version release

Jun-21

Disclaimers

These materials are intended as a reference to assist our customers in the selection of the Suzhou Good-Ark product best suited to the customer's application; they do not convey any license under any intellectual property rights, or any other rights, belonging to Suzhou Good-Ark Electronics Co., Ltd.or a third party.

Suzhou Good-Ark Electronics Co., Ltd. assumes no responsibility for any damage, or infringement of any third-party's rights, originating in the use of any product data, diagrams, charts, programs, algorithms, or circuit application examples contained in these materials.

All information contained in these materials, including product data, diagrams, charts, programs and algorithms represents information on products at the time of publication of these materials, and are subject to change by Suzhou Good-Ark Electronics Co., Ltd. without notice due to product improvements or other reasons. It is therefore recommended that customers contact Suzhou Good-Ark Electronics Co., Ltd. or an authorized Suzhou Good-Ark Electronics Co., Ltd. for the latest product information before purchasing a product listed herein. The information described here may contain technical inaccuracies or typographical errors. Suzhou Good-Ark Electronics Co., Ltd. assumes no responsibility for any damage, liability, or other loss rising from these inaccuracies or errors. Please also pay attention to information published by Suzhou Good-Ark Electronics Co., Ltd. by various means, including our website home page. (http://www.goodark.com)

When using any or all of the information contained in these materials, including product data, diagrams, charts, programs, and algorithms, Please be sure to evaluate all information as a total system before making a final decision on the applicability of the information and products. Suzhou Good-Ark Electronics Co., Ltd. assumes no responsibility for any damage, liability or other loss resulting from the information contained herein.

The prior written approval of Suzhou Good-Ark Electronics Co., Ltd. is necessary to reprint or reproduce in whole or in part these materials.

Please contact Suzhou Good-Ark Electronics Co., Ltd. or an authorized distributor for further details on these materials or the products contained herein.