

HESD5Z5V0C

Transient Voltage Suppressors for ESD protection

DESCRIPTION

The HESD5Z5V0C is designed to protect voltage sensitive components from ESD and transient voltage events. Excellent clamping capability, low leakage, and fast response time, make these parts ideal for ESD protection on designs where board space is at a premium.

This device has been specifically designed to protect sensitive components which are connected to data and transmission lines from overvoltage caused by ESD (electrostatic discharge), CDE (Cable Discharge Events), and EFT (electrical fast transients).

ORDERING INFORMATION


♦ Device: HESD5Z5V0C♦ Package: SOD-523

♦ Marking: ^{5C} ∞

♦ Material: Halogen free

- ♦Packing: Tape & Reel
- ♦Quantity per reel: 3,000pcs

PIN CONFIGURATION



FEATURES

- ♦IEC61000-4-2 (ESD) ±30kV (Contact), ±30kV (Air)
- ♦IEC61000-4-4 (EFT) 40A (5/50ηs)
- ♦Peak power dissipation: 75W (8/20µs)
- ♦Protects one I/O line
- ♦Low clamping voltage
- ♦Working voltages : 5V
- ♦Low leakage current

MACHANICAL DATA

- ♦ SOD-523 package
- ☆Terminals: Tin plated, solderable per MIL-STD-750, method 2026
- ♦Packaging: Tape and Reel
- ♦Reel size: 7 inch
- ∻MSL3

APPLICATIONS

- High Speed Line :USB1.0/2.0, VGA, DVI, SDI,
- ♦ Serial and Parallel Ports
- Notebooks, Desktops, Servers
- ♦Projection TV
- Cellular handsets and accessories
- ♦Portable instrumentation
- ♦Peripherals

PACKAGE OUTLINE





HESD5Z5V0C

Transient Voltage Suppressors for ESD protection

ABSOLUTE MAXIMUM RATING

Symbol	Parameter	Value	Units
V _{ESD}	ESD per IEC 61000-4-2 (Contact) ESD per IEC 61000-4-2 (Air)	±30 ±30	kV
P _{PP}	Peak Pulse Power (8/20µs)	75	W
T _{OPT}	Operating Temperature	-40~150	°C
T _{STG}	T _{STG} Storage Temperature		°C

ELECTRICAL CHARACTERISTICS (Tamb=25°C)

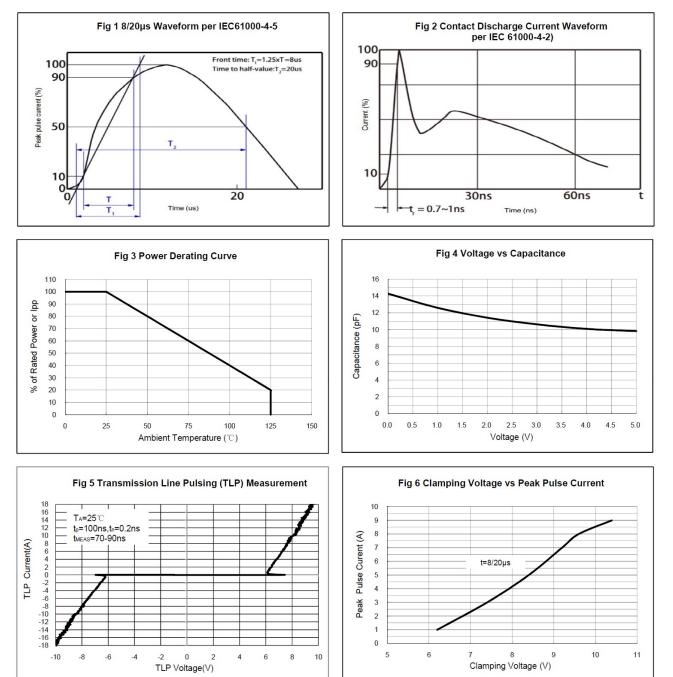
Symbol	Parameter	Test Condition	Min	Тур	Max	Units
V _{RWM}	Reverse Working Voltage				5.0	V
V _{BR}	Reverse Breakdown Voltage	I _T = 1mA	5.6		9.0	V
I _R	Reverse Leakage Current	V _{RWM} = 5V			1.0	μA
Vc	Clamping Voltage	I _{PP} = 1A, t _p = 8/20μs			9.5	V
Vc	Clamping Voltage	$I_{PPmax} = 5A$, $t_p = 8/20 \mu s$			15.0	V
CJ	Junction Capacitance	V _R = 0V, f = 1MHz			15	pF



HESD5Z5V0C

Transient Voltage Suppressors for ESD protection

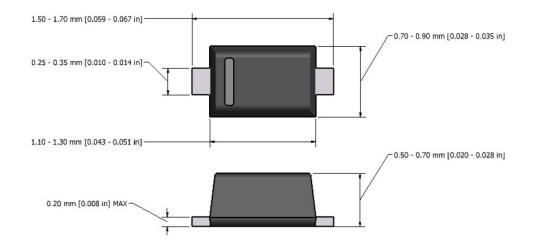
ELECTRICAL CHARACTERISTICS CURVE







SOD-523 PACKAGE OUTLINE DIMENSIONS



Note: Dimensions are exclusive of Burrs, Mold Flash & Tie Bar extrusions.