# LF Receiver Antenna







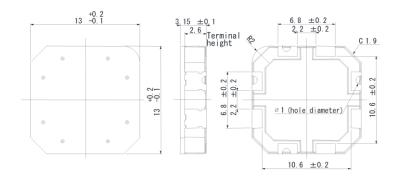
## Discription

- Compact LF receiver antenna (3D).
- Covered by over-molding.
- High Sensitivity and Reliability.
- L×W×H: 13.2×13.2x 3.25 mm Max.
- Product weight: 1.35 g Ref.
- Operating temperature range: -40°C~+85°C
- Storage temperature range: -40°C ~+85°C
- RoHS compliance.
- · Carrier Tape and Reel.
- Tape specification according to EIA481.
- 500pcs/reel.

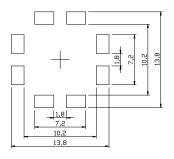
#### **Applications**

- PEPS, Smart key system.
- Security system

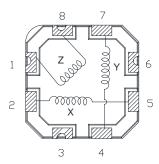
## Dimension - [mm]



#### Suggest PCB layout - [mm]



#### Schematic diagram



Note: This specification is subject to change without notice. Please contact your nearest sales office for updated information when placing an order.

Note: This specification is subject to change without notice. Please contact your nearest sales office for updated information when placing an order.



# LF Receiver Antenna







#### **Electrical Characteristics:**

Part number	Item	2-5 ( X-axis )	4-7 ( Y-axis )	1-8 ( Z-axis )
CAS13D31B-472	Inductance	4.7mH ± 4%	4.7mH ± 4%	7.2mH ± 4%
	Unloaded Q	27 Min.	27 Min.	25 Min.
	S.R.F	1.5MHz Min.	1.5MHz Min.	500kHz Min.
CAS13D31B-722	Inductance	7.2mH ± 4%	7.2mH ± 4%	10.6mH ± 4%
	Unloaded Q	27 Min.	27 Min.	25 Min.
	S.R.F	1MHz Min.	1MHz Min.	400kHz Min.

<sup>\*</sup>Measuring conditions: Inductance and Q at 125kHz,1V



For sales office information, please <u>click here</u> to visit our website.

Note: This specification is subject to change without notice. Please contact your nearest sales office for updated information when placing an order.