

Serial No. : 2022-0213 DATE: 2022/3/11

HONHEVER(HK)LIMITED

SPECIFICATION

Product Name	CRYSTAL RESONATOR	
Туре	DSX321G	
Nominal Frequency	16.384MHz	
Spec No.	7AD01638A0G	

If there is a change in this specifications, the specification number may be changed.

	RECEIPT	
DATE		
RECEIVED		(signature) (name)

General Manufacturer of Quartz Devices **DAISHINKU CORP.**

1389 Shinzaike, Hiraoka-cho, Kakogawa, Hyogo 675-0194 Japan

Phone: (81)79-425-3161 Fax.:(81)79-425-1134

 $http://www.kds.info/index_en.htm\\$

C.ENG.

ENG. γ

M.Nagaishi

1. ELECTRICAL CHARACTERISTICS

(This test shall be performed under the conditions of temp. at +25±3°C, Relative Humidity 60% max.)

(1) NOMINAL FREQUENCY

(2) OVERTONE ORDER Fundamental

(3) LOAD CAPACITANCE(CL) 12.5 pF

(4) FREQUENCY TOLERANCE ± 20 ppm (at $\pm 25 \pm 3$ °C)

(5) DRIVE LEVEL 10 \pm 2 μ W (200 μ W max.)

16.384 MHz

(6) SERIES RESISTANCE 80 Ω max. (at Series)

(7) OPERATING TEMPERATURE RANGE -40 ~ +85 °C

(8) FREQUENCY CHARACTERISTICS ± 50 ppm / -40 ~ +85 °C (ref. to +25°C)

OVER TEMPERATURE

(9) SHUNT CAPACITANCE 2.0 pF max.

(10) INSULATION RESISTANCE 500 M Ω min. / DC 100 \pm 15V

(11) STORAGE TEMPERATURE RANGE -40 ~ +85 °C

2. CONSTRUCTION

(1) DIMENSIONS AND MARKING Refer to 4.

3. OTHER SPECIFICATIONS

(1) EMBOSS CARRIER TAPE AND REEL Refer to 5.

(2) PACKING Refer to 6.

(3) REFLOW CONDITIONS (REFERENCE) Refer to 7.

(4) LAND PATTERN (REFERENCE) Refer to 8.

(5) RELIABILITY SPECIFICATION Refer to 9.~11.

(6) OTHER

HANDLING INSTRUCTIONS Refer to 12.

TITLE DSX321G TYPE QUARTZ CRYSTAL SPECIFICATION	REMARK		
DATE	SPEC. No.	REV.	PAGE
2022/03/11	7AD01638A0G		1 / 12

4. DIMENSIONS AND MARKING

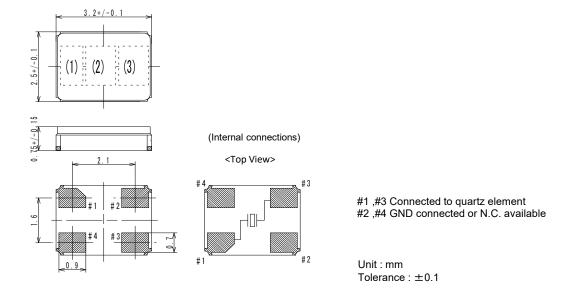


Figure-1

Logo(1) and Nominal Frequency (2) should be printed as follows by producing district

Made in CHINA --> Logo: D , Frequency: 16 : Top Bar with 16

Nominal Frequency (2) = Mark two digits from upper decimal point (ex. 16.384 MHz ----> 16)

Manufacturing lot No.(3)

Year: The last digit of the year

week: We gave the sequence of week numbers 01(first week) for production date.

there are starting from 1st of Jan. However, add $^{\circ}$ 0' figure to the first week during the nine weeks.

The week means are from Sunday to Saturday.

(ex. 2022/3/11 ---> 211)

Plating material of a terminal. : Ni Plating + Au Plating.

A clearance between the soldering terminal portion and a print circuit board side should be less than 0.1mm.

TITLE DSX321G TYPE QUARTZ CRYSTAL SPECIFICATION	REMARK		
DATE	SPEC. No.	REV.	PAGE
2022/03/11	7AD01638A0G		2 / 12

5. EMBOSS CARRIER TAPE AND REEL

(1) DIMENSIONS OF EMBOSSED CARRIER TAPE

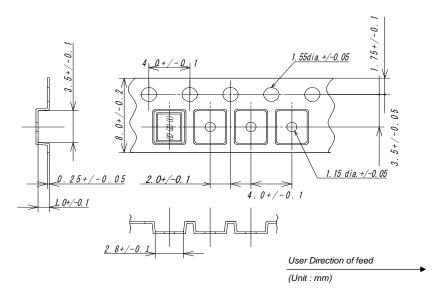


Figure-2

(2) DIMENSIONS OF TAPE REEL

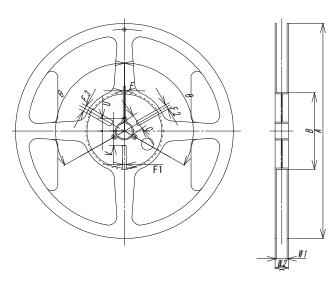


Figure-3

TITLE DSX321G TYPE QUARTZ CRYSTAL SPECIFICATION	REMARK		
DATE	SPEC. No.	REV.	PAGE
2022/03/11	7AD01638A0G		3 / 12

(Unit:mm)

				(Onic.mini)
ltem		Mark	Dimensions Angle	
	Diameter		Α	Ф180 +0.0 / -3.0
Florens	Inside	Inside of Flange		9.0 ± 0.3
Flange	Outsid	e of Flange	W2	11.4 ± 1.0
	Inside	Diameter	В	Ф60 +1.0 / -0.0
			F1	3.0 ± 0.2
	Center Core Slit	Width	F2	4.0 ± 0.2
			F3	5.0 ± 0.2
		Length	٧	11.9 +0.5 / -0.0
Center Core		Angle	θ	120°
	Spindle Diameter		С	Ф13 ± 0.2
		Width	Е	2.0 ± 0.5
	Key Seats	Length	U	10.5 ± 0.4
		Angle	θ	120°

(3) MATERIAL OF THE REEL

Dool	Polystyrene+Carbon(Black)
Reel	Polystyrene(White)

(4) STORAGE CONDITION

Temperature : +40°C max. Relative Humidity : 80% max.

(It is a guaranteed term because it obtains an excellent soldering: 6months)

(5) STANDARD PACKING QUANTITY

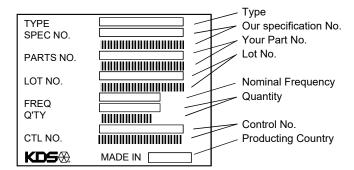
3,000pcs/reel

(6) MATERIAL OF THE TAPE

Tape	Material
Carrier tape	Polystyrene+Carbon
Cover tape	Polyester

TITLE DSX321G TYPE QUARTZ CRYSTAL SPECIFICATION	REMARK		
DATE	SPEC. No.	REV.	PAGE
2022/03/11	7AD01638A0G		4 / 12

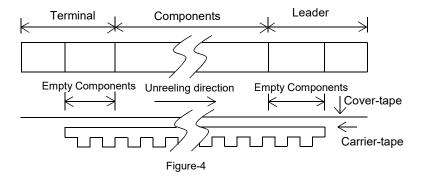
(7) LABEL CONTENTS



Stick a label on the each reel.

(8) TAPING DIMENSION

	Cover-tape	The length of cover-tape in the leader is more than 400mm
Leader		including empty embossed area.
	Carrier-tape	After all products were packaged, must remain more than twenty pieces
		or 400mm empty area, which should be sealed by cover-tape.
	Cover-tape	The tip of cover-tape shall be fixed temporary by paper tape and roll around
Terminal		the core of reel one round.
	Carrier-tape	The empty embossed area which are sealed by cover-tape must remain
		more than 40mm.



(9) JOINT OF TAPE

The carrier-tape and cover-tape should not be jointed.

(10) RELEASE STRENGTH OF COVER TAPE

It has to between 0.1~0.7N under following condition.

Pulling direction 165~180° Speed 300mm/min Otherwise unless specified.

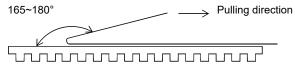


Figure-5

Other standards shall be based on JIS C 0806 ₋₁₉₉₀.

TITLE DSX321G TYPE QUARTZ CRYSTAL SPECIFICATION	REMARK		
DATE	SPEC. No.	REV.	PAGE
2022/03/11	7AD01638A0G		5 / 12

6. PACKING

(1) STORAGE METHOD

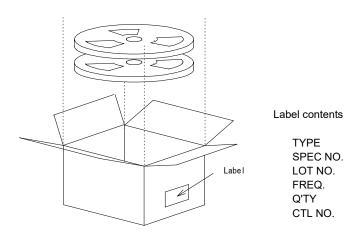


Figure-6

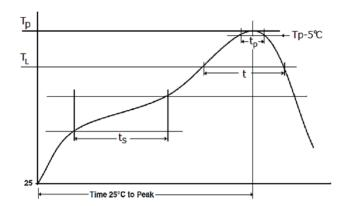
(2) BOX SIZE

From lot size packingsize shall be changed. In the upper and lower part and the opening in box it shall be protected products using aircushion sheets.

TITLE DSX321G TYPE QUARTZ CRYSTAL SPECIFICATION	REMARK		
DATE	SPEC. No.	REV.	PAGE
2022/03/11	7AD01638A0G		6 / 12

7. REFLOW CONDITIONS (REFERENCE)

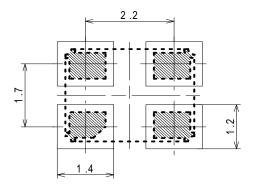
During the solder reflow process, please complete within following temperature, period. Reflow soldering shall be allowed only 3times.



ts	(°C)	150~200
ts time	(s)	60~120
T_L	(°C)	217
t time	(s)	60~150
Тр	(°C)	max. 260
tp	(s)	max. 30

Figure-7

8. LAND PATTERN (REFERENCE)



Unit: mm

Figure-8

TITLE DSX321G TYPE QUARTZ CRYSTAL SPECIFICATION	REMARK		
DATE	SPEC. No.	REV.	PAGE
2022/03/11	7AD01638A0G		7 / 12

9. MECHANICAL ENDURANCE

(1) SHOCK (ACCELERATION)

After the following test, parts shall conform specification 11.C 1000m/s² by 6ms X,Y,Z each axis (6directions), 10cycles

(2) SHOCK (MOUNTING DROP)

After the following test, parts shall conform specification 11.C

10cycles(60times) drop from 150cm heights to concrete.

Further, parts shall be solderd on substrate, fixed Aluminum materials (about 100g).

Substrate materials : FR-4, t=1.6mm

1 cycle : each 1 times of 6 directions

(3) VIBRATION

After the following test, parts shall conform specification 11.C

and no abnormal appearance shall be observed. Frequency of Vibration : 10~2000Hz

Amplitude(p-p) : Sine waves of 1.5mm ($10\sim55Hz$) and $200m/s^2$ ($55\sim2000Hz$)

Cycle : 20min Vibration axis : X,Y,Z

Vibration period : 2h for each axis

(4) SEAL

Less than 1.0×10⁻⁹Pa·m³/s by Helium leak detector.

(5) SOLDERABILITY

After the following test, more than 90% of terminal shall be covered by new solder.

3±0.5s dip in +245±5°C solder.

(Solder composition: Sn-3Ag-0.5Cu) (Use rosin type flux for solder.)

(6) RESISTANCE TO SOLDERING HEAT (REFLOW)

48h past at room temperature from following test, parts shall conform specification 11.D perform the attached Reflow conditions to reference.

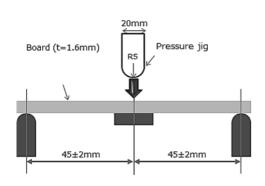
(7) SUBSTRATE BENDING

After the following test, parts shall conform specification 11.C and no abnormality shall be observed in external appearance and sealing tightness and others shall be based on ET-7403 of EIAJ.

Mount the specimen on substrate.

Apply the following pressure

Direction:see right figureSpeed:about 1.0mm/sHours:5±1sAmount of substrate:3mm max.Substrate materials:FR-4, t=1.6mm



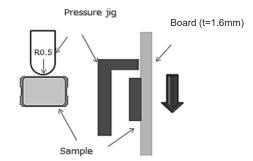
TITLE DSX321G TYPE QUARTZ CRYSTAL SPECIFICATION	REMARK		
DATE	SPEC. No.	REV.	PAGE
2022/03/11	7AD01638A0G		8 / 12

(8) SHEAR

After the following test, parts shall conform specification 11.C and no abnormality shall be observed in external appearance and sealing tightness and others shall be based on ET-7403 of EIAJ.

Mount the specimen on substrate.

Apply the following pressure



(9) BODY STRENGTH

After the following test, parts shall conform specification 11.C and no abnormality shall be observed in external appearance and sealing tightness and others shall be based on ET-7403 of EIAJ.

Mount the specimen on substrate.

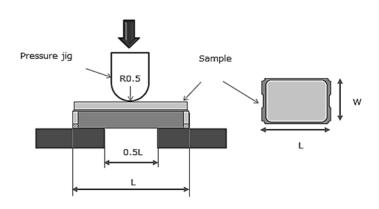
Apply the following pressure

 Pressure jig
 :
 R0.5

 Weight
 :
 10N

 Hours
 :
 10±1s

Direction : see right figure



TITLE DSX321G TYPE QUARTZ CRYSTAL SPECIFICATION	REMARK		
DATE	SPEC. No.	REV.	PAGE
2022/03/11	7AD01638A0G		9 / 12

10. ENVIRONMENTAL ENDURANCE

(1) LOW TEMPERATURE

2h past at room temperature after following test, parts shall conform specification 11.C 240h, - $40\pm2^{\circ}$ C.

(2) HUMIDITY

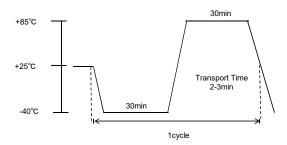
2h past at room temperature after following test, parts shall conform specification 11.C 240h, $+85\pm2^{\circ}$ C, relative humidity $85\pm5\%$.

(3) HIGH TEMPERATURE

2h past at room temperature after following test, parts shall conform specification 11.C 240h, +85 \pm 2°C.

(4) TEMPERATURE CYCLE

2h past at room temperature after 200cycles of following test, parts shall conform specification 11.C



11. SPECIFICATION

Frequency Variation and Equivalent Resistance shall be within Table below after the reliability test.

Spec.	ec. Frequency Variation Equivalent Resistance		
Α	±2ppm	±15% or ±2.0Ω (Use larger specification)	
В	±5ppm	±15% or ±2.0Ω (Use larger specification)	
С	±5ppm	±20% or ±3.0Ω (Use larger specification)	
D	±10ppm	±20% or ±3.0Ω (Use larger specification)	

TITLE DSX321G TYPE QUARTZ CRYSTAL SPECIFICATION	REMARK		
DATE	SPEC. No.	REV.	PAGE
2022/03/11	7AD01638A0G		10 / 12

12. DSX321G TYPE QUARTZ CRYSTAL HANDLING INSTRUCTIONS

(1) SOLDERING

Please perform the attached Reflow conditions to reference within 3times.

(2) MOUNT

Crystal products are designed to be compatible with automatic mounting. Be sure to have a mounting test in advance by using the actual mounting machine and check that the characteristics of the products are not damaged by the automatic mounting.

In the process where the board is warped, such as board separation process, be careful that the warping does not influence the characteristics and soldering of crystal products.

Since mounting by Ultrasonic welding and processing have a possibility of an excessive vibration spreading inside a crystal resonator and becoming the cause of characteristic deterioration and not oscillating, it does not recommend.

Underfilling Material for DSX321G Types, KDS considers underfilling material such as heat-cured resin would not affect the characteristics of the DSX321G crystal mounted, however, we recommend the crystal be tested and checked in such a case prior to use so that there are the possibility that the crystal may have a lid off or a crack in the ceramic base.

(3) WASHING

About use of the washing liquid of a basin system, an alcoholic system, and a chlorofluorocarbon-replacing material system, it is checking that it is satisfactory. However please consult in advance about other washing liquid. Although the check about ultrasonic washing is performed, since it is an examination with a crystal resonator simple substance, the check by the use state is recommended again.

(4) THE CAUTIONS ON USE

The piece of crystal it is processed very smaller than the conventional thing inside DSX321G series crystal unit may be damaged,

if excessive excitation electric power is applied.

Please use it below with the value specified on a catalog and specifications.

Please refrain from forming patterns between crystal land pattern's since there is a possibility to cause crack in base.

If the temperature is higher than +280°C, there is a possibility for the sealing glass to remelt. Avoid using the product at temperature higher than specified.

(5) HANDLING OF A PRODUCT

DSX321G series has sufficient intensity to fall and vibration. However when too much shock is added according to a certain cause, the use after a characteristic check is recommended.

(6) STORAGE

Since the soldering nature of a terminal may be degraded, please avoid storage in high temperature and a humid place. Please keep it in the place which direct rays do not hit and dew condensation does not generate.

TITLE DSX321G TYPE QUARTZ CRYSTAL SPECIFICATION	REMARK		
DATE	SPEC. No.	REV.	PAGE
2022/03/11	7AD01638A0G		11 / 12

2022-0213 REVISION RECORD

Rev. No	Date	Reason	Contents	Approved	Checked	Drawn
-	2022/03/11		The first edition.		S.Yamagata	
-	2022/03/11	-	The first edition.	1.IVIIUI a	5. I alliayata	IVI.INAYAISIII