

APPROVAL SHEET

TFCPL0605 Series – RoHS Compliance

Dual-band COUPLER

Halogens Free Product

2400 ~ 2500 / 5150 ~ 5850 MHz Working Frequency

P/N: TFCPL0605030L28Q1C

*Contents in this sheet are subject to change without prior notice.



FEATURES

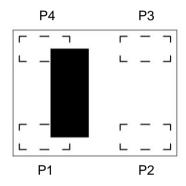
- 1. Miniature footprint: 0.65 X 0.5 X 0.35 mm³
- 2. Low Insertion loss
- 3. High Isolation
- 4. Thin Film Process

APPLICATIONS

1. 2400 ~ 2500 / 5150 ~ 5850 MHz working frequency

CONSTRUCTION

Top view



PIN	Connection	
P1	Coupling	
P2	Terminate	
P3	Output	
P4	Input	

DIMENSIONS

	Figure	Symbol	Dimension (mm)
L T		L	0.65 ± 0.04
Top view		W	0.50 ± 0.04
>		Т	0.35 ± 0.05
	Side view	А	0.20 ± 0.04
Side view	Side view	В	0.20 ± 0.04
A B C		С	0.025 ± 0.025
Bottom view		D	0.10 ± 0.04
	<u> </u>	E	0.25 ± 0.04
	<u> </u>	F	0.025 ± 0.025



ELECTRICAL CHARACTERISTICS

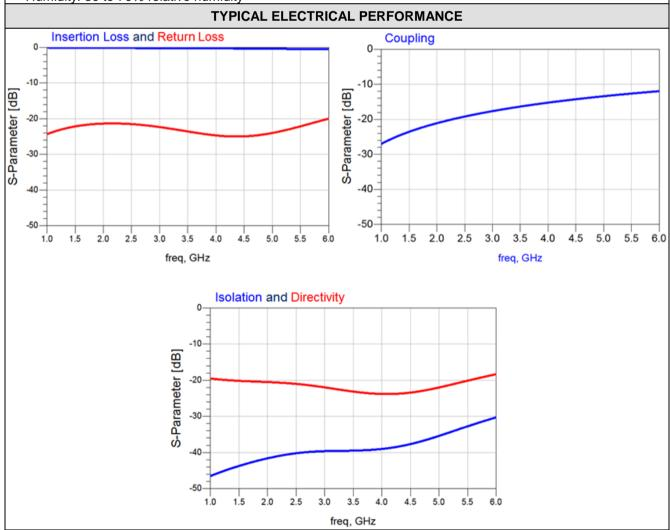
TFCPL0605030L28Q1C	Specification		
Frequency range	2400 ~ 2500 MHz 5150 ~ 5850 MHz		
Insertion Loss	0.20 dB max. at +25°C	0.50 dB max. at +25℃	
Insertion Loss	0.25 dB max. at -40 ~ +85℃	0.55 dB max. at -40 ~ +85℃	
Coupling Factor	19.3 ± 0.7 dB 13 ± 1.5 dB		
Directivity	15 dB min.		
VSWR	1.3 max.		
Impedance	50 Ω		
Power Capacity	2W max.		
Moisture sensitivity levels	MSL is LEVEL 1 (Refer to : IPC/JEDEC J-STD-020)		
HBM ESD	Pass 1KV on all pins (Base on AEC-Q200-002)		
MM ESD	Pass 200V (Base on EIA/JESD22-A115)		

Operating & Storage Condition (Component)

Operation Temperature Range: -40 \sim +85 $^{\circ}$ C Storage Temperature Range: -40 \sim +85 $^{\circ}$ C

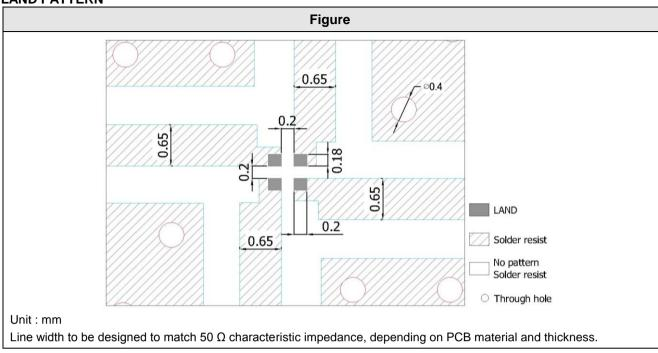
Storage Condition before Soldering (Included packaging material)

Storage Temperature Range: +5 \sim +40 $^{\circ}$ C Humidity: 30 to 70% relative humidity





LAND PATTERN





RELIABILITY TEST

Test item	Test condition / Test method	Specification
Solderability	*Solder bath temperature : 235 ± 5°C	At least 95% of a surface of each terminal
JIS C 0050-4.6	*Immersion time : 2 ± 0.5 sec	electrode must be covered by fresh solder.
JESD22-B102D	Solder : Sn3Ag0.5Cu for lead-free	
Resistance to soldering heat	*Preheating temperature : 120~150℃,	No mechanical damage.
JIS C 0050-5.4	1 minute.	Electrical specification shall satisfy the
	*Solder temperature: 270±5°C	descriptions in electrical characteristics under
	*Immersion time: 10±1 sec	the operational temperature range within -40 ~ 85°C.
	Solder : Sn3Ag0.5Cu for lead-free	Loss of metallization on the edges of each
	Measurement to be made after keeping at	electrode shall not exceed 25%.
	room temperature for 24±2 hrs	Globilodo Gridii Hot Gaessa 2070.
Drop Test	*Height: 75 cm	No mechanical damage.
JIS C 0044	*Test Surface : Rigid surface of concrete or	Electrical specification shall satisfy the
Customer's specification.	steel.	descriptions in electrical characteristics under
	*Times: 6 surfaces for each units; 2 times	the operational temperature range within -40
	for each side.	~ 85°C.
Vibration	*Frequency: 10Hz~55Hz~10Hz(1min)	No mechanical damage.
JIS C 0040	*Total amplitude: 1.5mm	Electrical specification shall satisfy the
	*Test times: 6hrs.(Two hrs each in three	descriptions in electrical characteristics under
	mutually perpendicular directions)	the operational temperature range within -40
	mutually perpendicular affections)	~ 85°C.
Adhesive Strength	*Pressurizing force :	No remarkable damage or removal of the
of Termination	2N(≤0603 ; 1.6 x 0.8 mm) ;	termination.
JIS C 0051- 7.4.3	10N(>0603 ; 1.6 x 0.8 mm)	
	*Test time: 5±1 sec	
Bending test	The middle part of substrate shall be	No mechanical damage.
JIS C 0051- 7.4.1	pressurized by means of the pressurizing rod	Electrical specification shall satisfy the
	proceduzed by means of the proceduzing rea	
	at a rate of about 1 mm/s per second until the	
		descriptions in electrical characteristics under
	at a rate of about 1 mm/s per second until the	descriptions in electrical characteristics under the operational temperature range within -40
	at a rate of about 1 mm/s per second until the deflection becomes 1mm/s and then pressure	descriptions in electrical characteristics under

Temperature cycle JIS C 0025	 30±3 minutes at -40°C±3°C, 10~15 minutes at room temperature, 30±3 minutes at +85°C±3°C, 	No mechanical damage. Electrical specification shall satisfy the descriptions in electrical characteristics
	 10~15 minutes at room temperature, Total 100 continuous cycles Measurement to be made after keeping at room temperature for 24±2 hrs 	under the operational temperature range within -40 ~ 85°C.
High temperature JIS C 0021	*Temperature: 85°C±2°C *Test duration: 1000+24/-0 hours Measurement to be made after keeping at room temperature for 24±2 hrs	No mechanical damage. Electrical specification shall satisfy the descriptions in electrical characteristics under the operational temperature range within -40 ~ 85°C.
Humidity (steady conditions) JIS C 0022	*Humidity: 90% to 95% R.H. *Temperature: 40±2°C *Time: 1000+24/-0 hrs. Measurement to be made after keeping at room temperature for 24±2 hrs % 500hrs measuring the first data then 1000hrs data	No mechanical damage. Electrical specification shall satisfy the descriptions in electrical characteristics under the operational temperature range within -40 ~ 85°C.
Low temperature JIS C 0020	*Temperature : -40°C±2°C *Test duration : 1000+24/-0 hours Measurement to be made after keeping at room temperature for 24±2 hrs	No mechanical damage. Electrical specification shall satisfy the descriptions in electrical characteristics under the operational temperature range within -40 ~ 85°C.



SOLDERING CONDITION

Typical examples of soldering processes that provide reliable joints without any damage are given in Fig 2,

This product could sustain by reflow process three times, and the temperature below 260 $^{\circ}\!\!$ C.

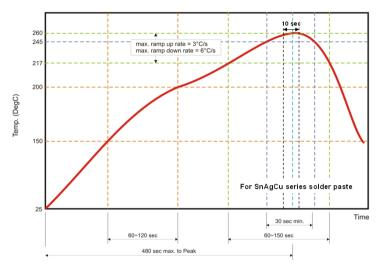


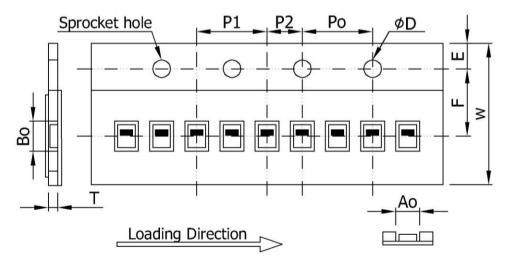
Fig 2. Infrared soldering profile

ORDERING CODE

TF	CPL	060503	0	L	28Q1C
Walsin	Product	Dimension code	Unit of	Application	Specification
RF device	Code:	Per 2 digits of Length,	dimension	L: 2400 ~ 2500 MHz /	Design Code
	CPL:Coupler	Width, Thickness:	0:0.1 mm	5150 ~ 5850 MHz	
		e.g. :	1 : 1.0 mm		
		060503 =			
		Length 06,			
		Width 05,			
		Thickness 03			

Minimum Ordering Quantity: 4000 pcs per reel.

PACKAGING

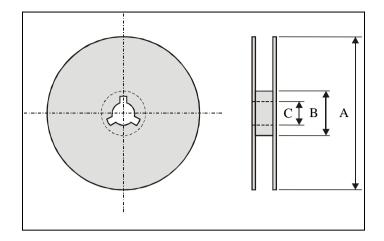


Paper Tape specifications (unit :mm)

Index	Ao	Во	ΦD	Т	W
Dimension (mm)	0.61 ± 0.10	0.78 ± 0.10	1.55 ± 0.05	0.60 ± 0.10	8.00 ± 0.10
Index	E	F	Po	P1	P2
Dimension (mm)	1.75 ± 0.10	3.50 ± 0.05	4.00 ± 0.10	2.00 ± 0.05	2.00 ± 0.05



Reel dimensions



Index	Α	В	С
Dimension (mm)	Ф178.0	Ф60.0	Ф13.0

Taping Quantity: 4000 pieces per 7" reel

CAUTION OF HANDLING

Limitation of Applications

Please contact us before using our products for the applications listed below which require especially high reliability for the prevention of defects, which might directly cause damage to the third party's life, body or property.

- (1) Aircraft equipment
- (2) Aerospace equipment
- (3) Undersea equipment
- (4) Medical equipment
- (5) Disaster prevention / crime prevention equipment
- (6) Traffic signal equipment
- (7) Transportation equipment (vehicles, trains, ships, etc.)
- (8) Applications of similar complexity and /or reliability requirements to the applications listed in the above.

Storage condition

- (1) Products should be used in 6 months from the day of WALSIN outgoing inspection.
- (2) Storage environment condition.
 - Products should be storage in the warehouse on the following conditions.

■ Temperature : +5 to +40°C

Humidity : 30 to 70% relative humidity

- Don't keep products in corrosive gases such as sulfur. Chlorine gas or acid or it may cause oxidization of electrode, resulting in poor solderability.
- Products should be storage on the palette for the prevention of the influence from humidity, dust and so on.
- Products should be storage in the warehouse without heat shock, vibration, direct sunlight and so on.
- Products should be storage under the airtight packaged condition.