

# Multilayer Low Pass Filter

For 1710-2690MHz

# DEA162690LT-5057C1

1.6x0.8mm [EIA 0603]\*

\* Dimensions Code JIS[EIA]



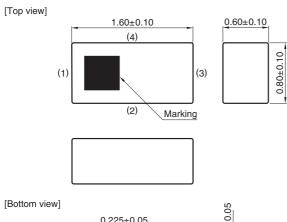
### **Multilayer Low Pass Filter**

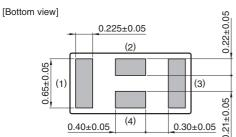
For 1710-2690MHz

#### Conformity to RoHS Directive

## **DEA162690LT-5057C1**

### SHAPES AND DIMENSIONS

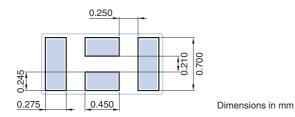




Te	rminal functions
1	Input / Output Port
2	GND
3	Output / Input Port
4	GND

Dimensions in mm

### ■ RECOMMENDED LAND PATTERN



OROHS Directive Compliant Product: See the following for more details.https://product.tdk.com/info/en/environment/rohs/index.html

<sup>•</sup> All specifications are subject to change without notice.

<sup>•</sup> Before using these products, be sure to request the delivery specifications.



### DEA162690LT-5057C1

### **ELECTRICAL CHARACTERISTICS**

Item	Frequency Range (MHz)	Min.	Тур.	Max.
	1710 to 1980	_	0.12	0.35
Incomtion Loop (dD)	2025 to 2690	_	0.35	0.50
nsertion Loss (dB)	1710 to 1980	_	_	0.45 (-40 to +85°C)
	2025 to 2690	_	_	0.60 (-40 to +85°C)
Return Loss (dB)	1710 to 2690	15	22.4	_
	3296 to 3339	5	12.4	_
	3420 to 3570	17	21.9	_
	3700 to 3820	12	20.2	_
	3840 to 3960	16	20.7	<del></del>
	4120 to 4245	14	24.0	_
	4400 to 4574	14	30.1	<del>_</del>
Attenuation (dB)	4944 to 5094	21	37.6	<del>_</del>
	5130 to 5335	30	35.3	_
	5550 to 5730	30	35.8	_
	5760 to 5845	30	38.3	<del></del>
	5846 to 5940	17	40.1	_
	6160 to 6405	4	32.7	_
	6590 to 8250	_	10.0	_
Power Handling (dBm)		_	_	35
Characteristic Impedance (Ω)			50 (Nominal)	

<sup>·</sup> Ta: +25±5°C

### **■TEMPERATURE RANGE**

Operating temperature	Storage temperature	
(°C)	(°C)	
-40 to +85	-40 to +85	

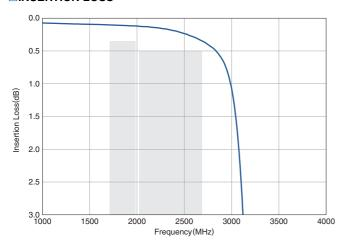
All specifications are subject to change without notice.Before using these products, be sure to request the delivery specifications.



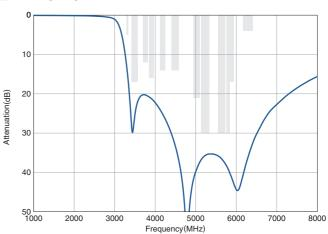
### DEA162690LT-5057C1

### **■ FREQUENCY CHARACTERISTICS**

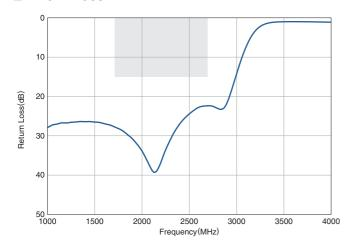
### **□INSERTION LOSS**



#### **ATTENUATION**



#### □RETURN LOSS



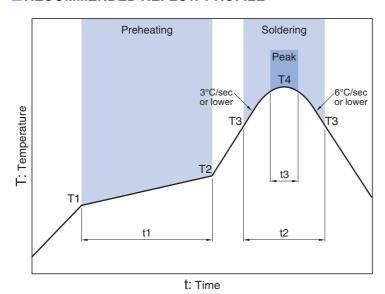
<sup>•</sup> All specifications are subject to change without notice.

<sup>•</sup> Before using these products, be sure to request the delivery specifications.



### DEA162690LT-5057C1

### ■ RECOMMENDED REFLOW PROFILE



Preheating			Soldering Critical zone (T3 to T4) Peak			
Temp.		Time	Temp.	Time	Temp.	Time
T1	T2	t1	T3	t2	T4	t3*
150°C	200°C	60 to 120sec	217°C	60 to 120sec	240 to 260°C	30sec max.

<sup>\*</sup>t3: Time within 5°C of actual peak temperature

The maximum number of reflow is 3.

All specifications are subject to change without notice.Before using these products, be sure to request the delivery specifications.



### REMINDERS FOR USING THESE PRODUCTS

Before using these products, be sure to request the delivery specifications.

### SAFETY REMINDERS

Please pay sufficient attention to the warnings for safe designing when using these products.

### **⚠** REMINDERS

The products listed on this catalog are intended for use in general electronic equipment (AV equipment, telecommunications equipment, home appliances, amusement equipment, computer equipment, personal equipment, office equipment, measurement equipment, industrial robots) under a normal operation and use condition.

The products are not designed or warranted to meet the requirements of the applications listed below, whose performance and/or quality require a more stringent level of safety or reliability, or whose failure, malfunction or trouble could cause serious damage to society, person or property.

Please understand that we are not responsible for any damage or liability caused by use of the products in any of the applications below or for any other use exceeding the range or conditions set forth in this catalog.

- (1) Aerospace/Aviation equipment
- (2) Transportation equipment (cars, electric trains, ships, etc.)
- (3) Medical equipment
- (4) Power-generation control equipment
- (5) Atomic energy-related equipment
- (6) Seabed equipment
- (7) Transportation control equipment

- (8) Public information-processing equipment
- (9) Military equipment
- (10) Electric heating apparatus, burning equipment
- (11) Disaster prevention/crime prevention equipment
- (12) Safety equipment
- (13) Other applications that are not considered general-purpose applications

When using this product in general-purpose applications, you are kindly requested to take into consideration securing protection circuit/equipment or providing backup circuits, etc., to ensure higher safety.

All specifications are subject to change without notice.

<sup>•</sup> Before using these products, be sure to request the delivery specifications.