

Features

- Thick film technology
- Power rating up to 3 watts @ 70 °C

CHP Series Ultra-High Power Chip Resistors

- High power surge withstanding
- RoHS compliant*
- Halogen free**

Applications

- Power supplies
- Digital meters
- Consumer electronics
- LED lighting
- Industry control boards

Electrical Characteristics

	Model								
Characteristic	CHP0603	CHP0805	CHP1206	CHP2512					
Power Rating @ 70 °C	0.33 W	0.5 W	0.75 W	3 W					
Operating Temperature Range	-55 °C to +155 °C								
Derated to Zero Load at		+15	5 °C						
Maximum Working Voltage 1 ohm to 1 megohm 0.1 ohm to 0.91 ohm	75 V	200 V _	250 V _	250 V 1652 mV					
Maximum Overload Voltage 1 ohm to 1 megohm 0.1 ohm to 0.91 ohm	125 V	300 V -	500 V -	500 V 3695 mV					
Resistance Tolerance	±1 %, ±5 %								
Temperature Coefficient									
1 ohm to 9.76 ohms (±1 %, E24 & E96 Series)	±200 ppm/°C	±150 ppm/°C***	±100 ppm/°C	±100 ppm/°C					
10 ohms to 1 megohm (±1 %, E24 & E96 Series)	±100 ppm/°C	±100 ppm/°C	±100 ppm/°C	±100 ppm/°C					
1 ohm to 1 megohm (±5 %, E24 Series	±200 ppm/°C	±200 ppm/°C	±200 ppm/°C	±200 ppm/°C					
0.1 ohm to 0.91 ohm (±1 %, E24 Series)	-	-	-	±100 ppm/°C					
0.1 ohm to 0.91 ohm (±5 %, E24 Series)	-	_	_	±200 ppm/°C					

***TCR code assigned as "X" - see How to Order chart.

Note: Solder pad and trace size should be evaluated and board surface temperature should not exceed +105 °C when applying full rated power.

For Standard Values Used in Capacitors, Inductors and Resistors, click here.

BOURNS

Asia-Pacific: Tel: +886-2 2562-4117 • Email: asiacus@bourns.com EMEA: Tel: +36 88 885 877 • Email: eurocus@bourns.com The Americas: Tel: +1-951 781-5500 • Email: americus@bourns.com www.bourns.com



WARNING Cancer and Reproductive Harm - <u>www.P65Warnings.ca.gov</u>

* RoHS Directive 2015/863, Mar 31, 2015 and Annex.

** Bourns considers a product to be "halogen free" if (a) the Bromine (Br) content is 900 ppm or less; (b) the Chlorine (Cl) content is 900 ppm or less; and (c) the total Bromine (Br) and Chlorine (Cl) content is 1500 ppm or less.
Specifications are subject to change without notice.

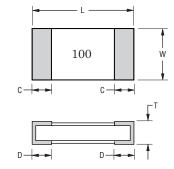
Users should verify actual device performance in their specific applications.

The products described herein and this document are subject to specific legal disclaimers as set forth on the last page of this document, and at <u>www.bourns.com/docs/legal/disclaimer.pdf</u>.

BOURNS

Product Dimensions

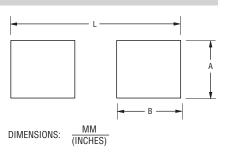
Model	L	W	С	D	Т
CHP0603	$\frac{1.60 \pm 0.10}{(0.063 \pm 0.004)}$	$\frac{0.80 \pm 0.10}{(0.031 \pm 0.004)}$	$\frac{0.30 \pm 0.20}{(0.012 \pm 0.008)}$	$\frac{0.30 \pm 0.30}{(0.012 \pm 0.008)}$	$\frac{0.45 \pm 0.10}{(0.018 \pm 0.004)}$
CHP0805	CHP0805 $\frac{2.00 \pm 0.10}{(0.079 \pm 0.004)}$		$\frac{0.40 \pm 0.20}{(0.016 \pm 0.008)}$	$\frac{0.40 \pm 0.20}{(0.016 \pm 0.008)}$	$\frac{0.50 \pm 0.10}{(0.020 \pm 0.04)}$
CHP1206	$\frac{3.10 \pm 0.10}{(0.122 \pm 0.004)}$	$\frac{1.60 \pm 0.10}{(0.063 \pm 0.004)}$	$\frac{0.50 \pm 0.25}{(0.020 \pm 0.010)}$	$\frac{0.50 \pm 0.25}{(0.020 \pm 0.010)}$	$\frac{0.55 \pm 0.10}{(0.022 \pm 0.004)}$
CHP2512	$\frac{6.40 \pm 0.20}{(0.252 \pm 0.008)}$	$\frac{3.10 \pm 0.20}{(0.122 \pm 0.008)}$	$\frac{0.45 \pm 0.25}{(0.018 \pm 0.010)}$	$\frac{1.80 \pm 0.25}{(0.071 \pm 0.010)}$	$\frac{1.10 \pm 0.20}{(0.043 \pm 0.008)}$



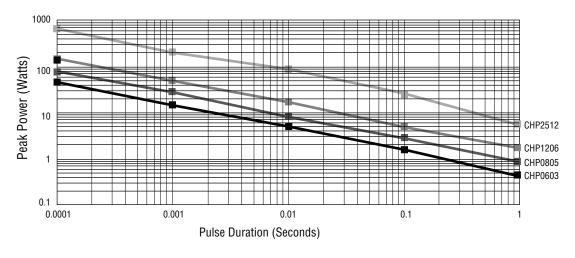
 $\frac{\mathsf{MM}}{(\mathsf{INCHES})}$ DIMENSIONS:

Recommended Solder Pad Layout

Model	Α	В	L
CHP0603	<u>0.90</u>	<u>1.00</u>	<u>3.00</u>
	(0.035)	(0.039)	(0.118)
CHP0805	<u>1.30</u>	<u>1.15</u>	<u>3.50</u>
	(0.051)	(0.045)	(0.138)
CHP1206	<u>1.80</u>	<u>1.30</u>	<u>4.70</u>
	(0.071)	(0.051)	(0.185)
CHP2512	<u>3.70</u>	<u>2.45</u>	<u>7.60</u>
	(0.146)	(0.096)	(0.299)



Surge Performance



Specifications are subject to change without notice. Users should verify actual device performance in their specific applications. The products described herein and this document are subject to specific legal disclaimers as set forth on the last page of this document, and at <u>www.bourns.com/docs/legal/disclaimer.pdf</u>.

Construction

Rated Voltage

The rated voltage is calculated by the following formula:

 $V = \sqrt{P \times R}$

V: Rated Voltage (V) P: Rated Power (W) R: Resistance Value (Ω)

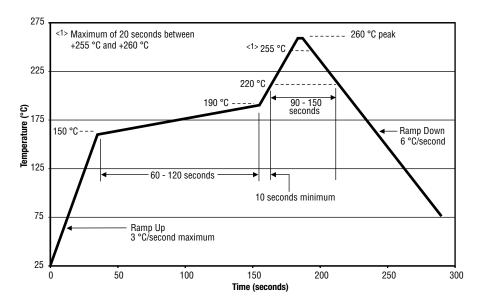
BOURNS

Environmental Characteristics

Moisture Sensitivity Level..... 1

Derating Curve

Soldering Profile



Specifications are subject to change without notice.

Users should verify actual device performance in their specific applications.

The products described herein and this document are subject to specific legal disclaimers as set forth on the last page of this document, and at www.bourns.com/docs/legal/disclaimer.pdf.

BOURNS

...

....

~

How to Order

	CHP	0603 -	F)	(- 10)02 I	E LF
Model — CHP = High Power Surge Resistor						
Size						
Resistance Tolerance $F = \pm 1 \%$ J = $\pm 5 \%$						
TCR (See Electrical Characteristics chart) W = ±200 PPM/°C X = ±100 PPM/°C (also includes CHP0805: 1 ohm to 9.76 ohms = ±150 PPM/°C)						
Resistance Value						
<u>5 % Tolerance:</u> <10 ohms"R" represents decimal point <i>(example: 4R7 = 4.7 ohms)</i> ≥10 ohmsFirst two digits are significant, third digit represents number of zeros to follow <i>(example: 474 = 470K ohms)</i>						
Packaging E = 5,000 pieces on 180 mm (7 inch) plastic reel, paper tape - CHP0603, CHP0805, CHP1206 3,000 pieces on 180 mm (7 inch) reel, plastic tape - CHP2512]

Termination -

LF = Tin-plated (RoHS Compliant)

Performance Characteristics

Test	Procedure (IEC 60115-1)	Test Limits ∆R		
Short Time Overload	5 times rated power for 5 seconds	1 % Tolerance $\leq \pm 1$ % 5 % Tolerance $\leq \pm 2$ %		
Temperature Cycling	Repeat 5 cycles as follows: -55 °C (30 min.)> 25 °C (2-3 min.)> 155 °C (30 min.)> 25 °C (2~2 min.)	1 % Tolerance $\leq \pm 0.5$ % 5 % Tolerance $\leq \pm 1$ %		
Load Life	1.5 hours at rated voltage followed by a pause of 0.5 hour at 70 \pm 2 °C; Cycle repeated for 1000 hours	1 % Tolerance $\leq \pm 1$ % 5 % Tolerance $\leq \pm 3$ %		
Load Life with Humidity	40 \pm 2 °C with 90~95 % relative humidity; DC rated voltage for 1.5 hours "ON", 0.5 hour "OFF"; Cycle repeated for 1000 hours	1 % Tolerance $\leq \pm 1$ % 5 % Tolerance $\leq \pm 3$ %		
Resistance to Solder Heat	260 ±5 °C for 10 ±1 seconds	1 % Tolerance $\leq \pm 0.5$ % 5 % Tolerance $\leq \pm 1$ %		
Solderability	After immersing flux, dip in 245 \pm 2 °C molten solder bath for 3 \pm 0.5 seconds	At least 95 % of termination must be covered with solder		
Board Flex	Bending 2 mm	1 % Tolerance $\leq \pm 0.5$ % 5 % Tolerance $\leq \pm 1$ %		

Specifications are subject to change without notice. Users should verify actual device performance in their specific applications. The products described herein and this document are subject to specific legal disclaimers as set forth on the last page of this document, and at <u>www.bourns.com/docs/legal/disclaimer.pdf</u>.

Typical Part Marking

±5 % (E24):

CHP0603, CHP0805, CHP1206, CHP2512

301

Resistance value is expressed by 3 digits. The first two digits represent the significant figures of the nominal resistance value in ohms; the third digit represents the exponent for a base of 10.

Example: 301 = 30 x 101 = 300 ohms

±1 % (E24/E96): CHP0805, CHP1206, CHP2512



Resistance value is expressed by 4 digits. The first three digits represent the significant figures of the nominal resistance value in ohms; the third digit represents the exponent for a base of 10.

Example: 1542 = 154 x 10² = 15.4K ohms



CHP0603

Resistance value is expressed by 3 digits. The first two digits represent the significant figures of the nominal resistance value in ohms; the third digit represents the exponent for a base of 10.

Example: 222 = 22 x 10² = 2.2K ohms



CHP0603

Resistance value is expressed by 2 digits followed by an alpha character multiplier. (Refer to marking table below.)

Example: 01B = 100 x 10¹ = 1K ohms

Code	R Value														
01	100	13	133	25	178	37	237	49	316	61	422	73	562	85	750
02	102	14	137	26	182	38	243	50	324	62	432	74	576	86	768
03	105	15	140	27	187	39	249	51	332	63	442	75	590	87	787
04	107	16	143	28	191	40	255	52	340	64	453	76	604	88	806
05	110	17	147	29	196	41	261	53	348	65	464	77	619	89	825
06	113	18	150	30	200	42	267	54	357	66	475	78	634	90	845
07	115	19	154	31	205	43	274	55	365	67	487	79	649	91	866
08	118	20	158	32	210	44	280	56	374	68	499	80	665	92	887
09	121	21	162	33	215	45	287	57	383	69	511	81	681	93	909
10	124	22	165	34	221	46	294	58	392	70	523	82	698	94	931
11	127	23	169	35	226	47	301	59	402	71	536	83	715	95	953
12	130	24	174	36	232	48	309	60	412	72	549	84	732	96	976

This table shows the first two digits for the three-digit E96 part marking scheme. The third character is a letter multiplier: A=10⁰ B=10¹ C=10² D=10³ E=10⁴ F=10⁵ G=10⁻⁶ H=10⁻⁷ X=10⁻¹ Y=10⁻² Z=10⁻³

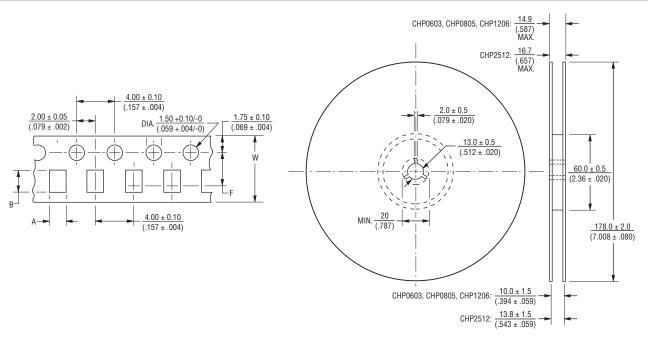
Specifications are subject to change without notice.

Users should verify actual device performance in their specific applications.

The products described herein and this document are subject to specific legal disclaimers as set forth on the last page of this document, and at www.bourns.com/docs/legal/disclaimer.pdf.

BOURNS

Packaging Dimensions (Conforms to EIA RS-481A)



Model	Таре Туре	Pieces per Reel	А	В	w	F
CHP0603			1.10 ± 0.20	1.90 ± 0.20		
011-0003			(.043 ± .008)	(.075 ± .008)		
CHP0805	Paper	5,000	1.65 ± 0.20	2.40 ± 0.20	8.00 ± 0.30	3.50 ± 0.05
CHF0005	гареі	5,000	(.065 ± .008)	(.094 ± .008)	(.315 ± .012)	(.138 ± .002)
CHP1206			2.00 ± 0.20	3.60 ± 0.20		
UNF 1200			(.079 ± .008)	(.142 ± .008)		
CHP2512	Plastic	3,000	3.50 ± 0.20	6.70 ± 0.20	12.00 ± 0.30	5.50 ± 0.05
0052012	FIASLIC	3,000	(.138 ± .008)	(.264 ± .008)	(.472 ± .012)	(.217 ± .002)

DIMENSIONS: $\frac{MM}{(INCHES)}$

The products described herein and this document are subject to specific legal disclaimers as set forth on the last page of this document, and at www.bourns.com/docs/legal/disclaimer.pdf.

Legal Disclaimer Notice

This legal disclaimer applies to purchasers and users of Bourns[®] products manufactured by or on behalf of Bourns, Inc. and its affiliates (collectively, "Bourns").

Unless otherwise expressly indicated in writing, Bourns[®] products and data sheets relating thereto are subject to change without notice. Users should check for and obtain the latest relevant information and verify that such information is current and complete before placing orders for Bourns[®] products.

The characteristics and parameters of a Bourns[®] product set forth in its data sheet are based on laboratory conditions, and statements regarding the suitability of products for certain types of applications are based on Bourns' knowledge of typical requirements in generic applications. The characteristics and parameters of a Bourns[®] product in a user application may vary from the data sheet characteristics and parameters due to (i) the combination of the Bourns[®] product with other components in the user's application, or (ii) the environment of the user application itself. The characteristics and parameters of a Bourns[®] product also can and do vary in different applications and actual performance may vary over time. Users should always verify the actual performance of the Bourns[®] product in their specific devices and applications, and make their own independent judgments regarding the amount of additional test margin to design into their device or application to compensate for differences between laboratory and real world conditions.

Unless Bourns has explicitly designated an individual Bourns[®] product as meeting the requirements of a particular industry standard (e.g., ISO/TS 16949) or a particular qualification (e.g., UL listed or recognized), Bourns is not responsible for any failure of an individual Bourns[®] product to meet the requirements of such industry standard or particular qualification. Users of Bourns[®] products are responsible for ensuring compliance with safety-related requirements and standards applicable to their devices or applications.

Bourns[®] products are not recommended, authorized or intended for use in nuclear, lifesaving, life-critical or life-sustaining applications, nor in any other applications where failure or malfunction may result in personal injury, death, or severe property or environmental damage. Unless expressly and specifically approved in writing by two authorized Bourns representatives on a case-by-case basis, use of any Bourns[®] products in such unauthorized applications might not be safe and thus is at the user's sole risk. Life-critical applications include devices identified by the U.S. Food and Drug Administration as Class III devices and generally equivalent classifications outside of the United States.

Bourns expressly identifies those Bourns[®] standard products that are suitable for use in automotive applications on such products' data sheets in the section entitled "Applications." Unless expressly and specifically approved in writing by two authorized Bourns representatives on a case-by-case basis, use of any other Bourns[®] standard products in an automotive application might not be safe and thus is not recommended, authorized or intended and is at the user's sole risk. If Bourns expressly identifies a sub-category of automotive application in the data sheet for its standard products (such as infotainment or lighting), such identification means that Bourns has reviewed its standard product and has determined that if such Bourns[®] standard product is considered for potential use in automotive applications, it should only be used in such sub-category of automotive applications. Any reference to Bourns[®] standard product in the data sheet as compliant with the AEC-Q standard or "automotive grade" does not by itself mean that Bourns has approved such product for use in an automotive application.

Bourns[®] standard products are not tested to comply with United States Federal Aviation Administration standards generally or any other generally equivalent governmental organization standard applicable to products designed or manufactured for use in aircraft or space applications. Bourns expressly identifies Bourns[®] standard products that are suitable for use in aircraft or space applications on such products' data sheets in the section entitled "Applications." Unless expressly and specifically approved in writing by two authorized Bourns representatives on a case-by-case basis, use of any other Bourns[®] standard product in an aircraft or space application might not be safe and thus is not recommended, authorized or intended and is at the user's sole risk.

The use and level of testing applicable to Bourns[®] custom products shall be negotiated on a case-by-case basis by Bourns and the user for which such Bourns[®] custom products are specially designed. Absent a written agreement between Bourns and the user regarding the use and level of such testing, the above provisions applicable to Bourns[®] standard products shall also apply to such Bourns[®] custom products.

Users shall not sell, transfer, export or re-export any Bourns[®] products or technology for use in activities which involve the design, development, production, use or stockpiling of nuclear, chemical or biological weapons or missiles, nor shall they use Bourns[®] products or technology in any facility which engages in activities relating to such devices. The foregoing restrictions apply to all uses and applications that violate national or international prohibitions, including embargos or international regulations. Further, Bourns[®] products and Bourns technology and technical data may not under any circumstance be exported or re-exported to countries subject to international sanctions or embargoes. Bourns[®] products may not, without prior authorization from Bourns and/or the U.S. Government, be resold, transferred, or re-exported to any party not eligible to receive U.S. commodities, software, and technical data.

To the maximum extent permitted by applicable law, Bourns disclaims (i) any and all liability for special, punitive, consequential, incidental or indirect damages or lost revenues or lost profits, and (ii) any and all implied warranties, including implied warranties of fitness for particular purpose, non-infringement and merchantability.

For your convenience, copies of this Legal Disclaimer Notice with German, Spanish, Japanese, Traditional Chinese and Simplified Chinese bilingual versions are available at:

Web Page: <u>http://www.bourns.com/legal/disclaimers-terms-and-policies</u> PDF: <u>http://www.bourns.com/docs/Legal/disclaimer.pdf</u>