

Inductors for decoupling circuits **Multilayer ferrite MLZ** series (for automotive)











## MLZ1608 type













### **FEATURES**

- The MLZ series include inductors for decoupling circuits that have top-class DC superimposition characteristics and low DC resistance.
- They are compatible with wide frequency band noise, from low to high frequency.
- OW type products are the new standard type products that have both large current and low resistance.
- L type products have a resistance up to 60% lower than W type products.
- Operating temperature range: -55 to +125°C (including self-temperature rise)
- Ocompliant with AEC-Q200

### APPLICATION

O Automotive equipment, smart phones, tablet terminals, note PCs, various modules such as camera modules, DSCs, video games, portable memory audio devices, navigation systems, PNDs, WLANs, SSDs

### ■ PART NUMBER CONSTRUCTION

MLZ		_Z	16	808		)	R	10		)	٦	Γ	D	25
			1 . 38/ I . al	Imanalana	D		lus als sa							
Series name		name		imensions ×0.8 mm	Prod			tance H)	Characte	ristic type	Packagi	ng style	Interna	al code

### CHARACTERISTICS SPECIFICATION TABLE

Туре	L		L measuring	conditions	DC resistance	Rated current	Reference value	Part No.
			Frequency	Current		(Isat)*1	(Itemp)*2	
	(µH)	Tolerance	(MHz)	(mA)	(Ω)±30%	(mA)max.	(mA)typ.	
High	0.10	±20%	25	1.0	0.14	700	850	MLZ1608DR10DTD25
frequency	0.22	±20%	25	1.0	0.27	550	600	MLZ1608DR22DTD25
nequency	0.47	±20%	25	1.0	0.42	400	500	MLZ1608DR47DTD25
	1.0	±20%	10	1.0	0.15	190	600	MLZ1608A1R0WTD25
	1.5	±20%	10	1.0	0.21	160	550	MLZ1608A1R5WTD25
	2.2	±20%	10	1.0	0.25	130	500	MLZ1608A2R2WTD25
Lorgo	3.3	±20%	2	0.2	0.33	120	400	MLZ1608M3R3WTD25
Large current	4.7	±20%	2	0.2	0.5	120	350	MLZ1608M4R7WTD25
Current	6.8	±20%	2	0.2	0.74	100	300	MLZ1608M6R8WTD25
	10	±20%	2	0.2	1.05	90	250	MLZ1608M100WTD25
	15	±20%	2	0.2	1.5	70	200	MLZ1608M150WTD25
	22	±20%	2	0.2	2.4	55	150	MLZ1608M220WTD25
	1.0	±20%	2	0.2	0.11	140	700	MLZ1608N1R0LTD25
	1.5	±20%	2	0.2	0.14	130	600	MLZ1608N1R5LTD25
	2.2	±20%	2	0.2	0.18	110	500	MLZ1608N2R2LTD25
Low	3.3	±20%	2	0.2	0.27	85	450	MLZ1608N3R3LTD25
resistance	4.7	±20%	2	0.2	0.32	80	400	MLZ1608N4R7LTD25
resistance	6.8	±20%	2	0.2	0.5	80	350	MLZ1608N6R8LTD25
	10	±20%	2	0.2	0.6	60	300	MLZ1608N100LTD25
	15	±20%	2	0.2	1.02	55	250	MLZ1608N150LTD25
	22	±20%	2	0.2	1.65	50	190	MLZ1608N220LTD25

<sup>\*1</sup> Current assumed when inductance ratio has decreased by 50% max..

• •		
Measurement item	Product No.	Manufacturer
L	4294A+16034G	Keysight Technologies
DC resistance	Type-7561	Yokogawa

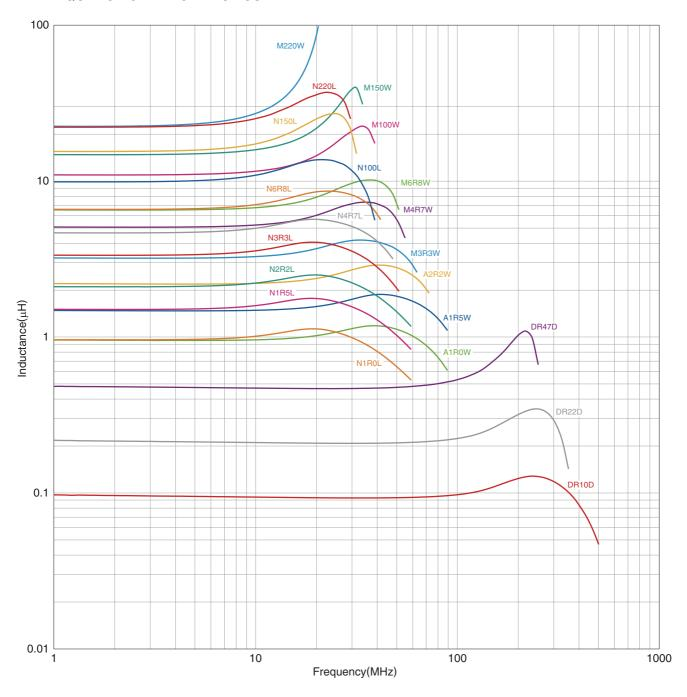
<sup>\*</sup> Equivalent measurement equipment may be used.



<sup>\*2</sup> Current assumed when temperature has risen to 20°C typ. (reference value). Operating temperature environment at this time: 105°C max.



## L FREQUENCY CHARACTERISTICS

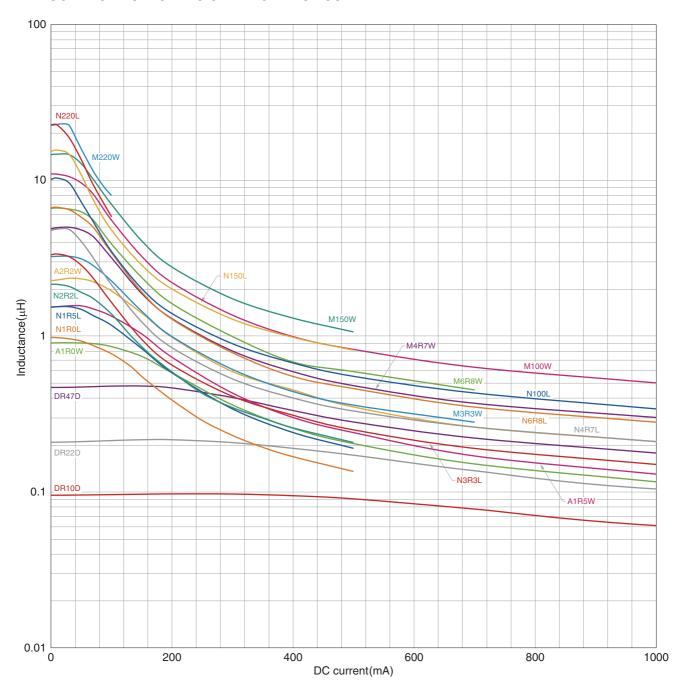


• •	
Product No.	Manufacturer
E4991A+16192A	Keysight Technologies

<sup>\*</sup> Equivalent measurement equipment may be used.



### ■INDUCTANCE VS. DC BIAS CHARACTERISTICS

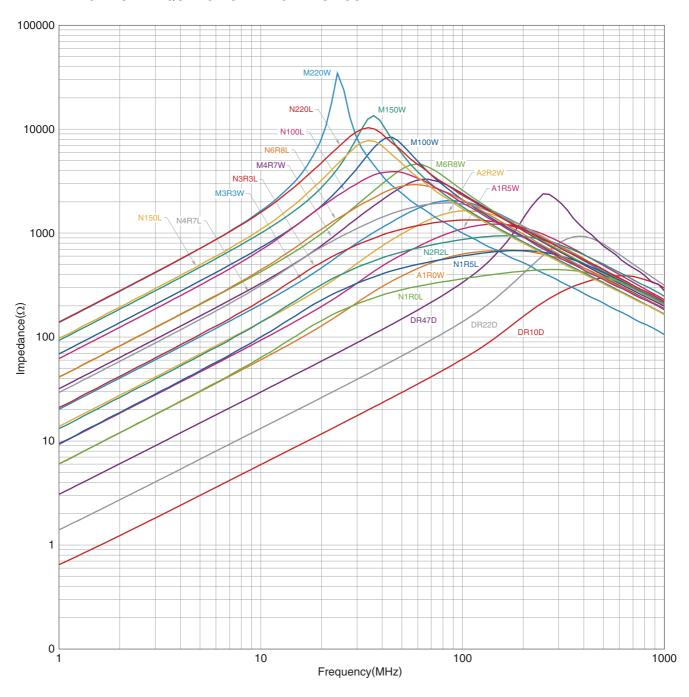


Product No.	Manufacturer
4291B+16200A+16192A	Keysight Technologies

<sup>\*</sup> Equivalent measurement equipment may be used.



## ■IMPEDANCE VS. FREQUENCY CHARACTERISTICS

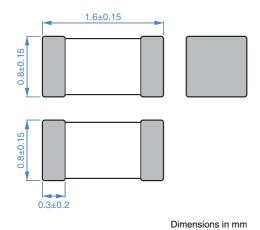


Product No.	Manufacturer
E4991A+16192A	Keysight Technologies

<sup>\*</sup> Equivalent measurement equipment may be used.

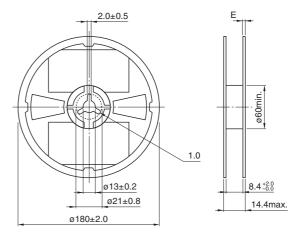


### **SHAPE & DIMENSIONS**



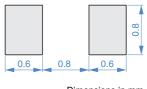
### **■ PACKAGING STYLE**

#### **REEL DIMENSIONS**



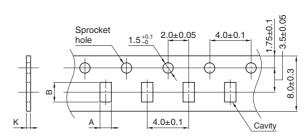
Dimensions in mm

### ■ RECOMMENDED LAND PATTERN



Dimensions in mm

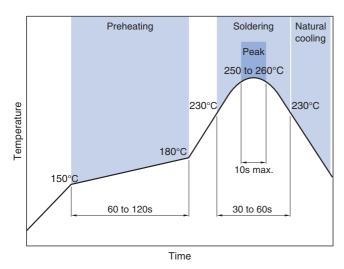
#### **TAPE DIMENSIONS**



Dimensions in mm

Type	Α	В	K
MI 71608	1 1+0 2	1 9+0 2	1 1 max

## ■ RECOMMENDED REFLOW PROFILE



## 160min. **Taping** 200min 300min. Drawing direction

Dimensions in mm

### **PACKAGE QUANTITY**

Package quantity	4000 pcs/reel

## **TEMPERATURE RANGE, INDIVIDUAL WEIGHT**

Operating temperature range*	Storage temperature range**	Individual weight
−55 to +125 °C	−55 to +125 °C	4 mg

<sup>\*</sup> Operating temperature range includes self-temperature rise.

<sup>\*\*</sup> The storage temperature range is for after the assembly.



## REMINDERS FOR USING THESE PRODUCTS

Before using these products, be sure to request the delivery specifications.

## SAFETY REMINDERS

Please pay sufficient attention to the warnings for safe designing when using this products.

⚠ REMINDERS
The storage period is within 12 months. Be sure to follow the storage conditions (temperature: 5 to 40°C, humidity: 10 to 75% RH c less).
If the storage period elapses, the soldering of the terminal electrodes may deteriorate.
On not use or store in locations where there are conditions such as gas corrosion (salt, acid, alkali, etc.).
Before soldering, be sure to preheat components.  The preheating temperature should be set so that the temperature difference between the solder temperature and chip temperature does not exceed 150°C.
Soldering corrections after mounting should be within the range of the conditions determined in the specifications. If overheated, a short circuit, performance deterioration, or lifespan shortening may occur.
When embedding a printed circuit board where a chip is mounted to a set, be sure that residual stress is not given to the chip due to the overall distortion of the printed circuit board and partial distortion such as at screw tightening portions.
Self heating (temperature increase) occurs when the power is turned ON, so the tolerance should be sufficient for the set therma design.
Carefully lay out the coil for the circuit board design of the non-magnetic shield type.  A malfunction may occur due to magnetic interference.
Use a wrist band to discharge static electricity in your body through the grounding wire.
On one expose the products to magnets or magnetic fields.
On on tuse for a purpose outside of the contents regulated in the delivery specifications.
The products listed on this catalog are intended for use in general electronic equipment (AV equipment, telecommunications equipment, home appliances, amusement equipment, computer equipment, personal equipment, office equipment, measurement equipment, industrial robots) under a normal operation and use condition.
The products are not designed or warranted to meet the requirements of the applications listed below, whose performance and/or quaity require a more stringent level of safety or reliability, or whose failure, malfunction or trouble could cause serious damage to society

- (1) Aerospace/aviation equipment
- (2) Transportation equipment (electric trains, ships, etc.)

set forth in the each catalog, please contact us.

(3) Medical equipment

person or property.

- (4) Power-generation control equipment
- (5) Atomic energy-related equipment
- (6) Seabed equipment
- (7) Transportation control equipment

- (8) Public information-processing equipment
- (9) Military equipment
- (10) Electric heating apparatus, burning equipment
- (11) Disaster prevention/crime prevention equipment
- (12) Safety equipment
- (13) Other applications that are not considered general-purpose applications

When designing your equipment even for general-purpose applications, you are kindly requested to take into consideration securing protection circuit/device or providing backup circuits in your equipment.

If you intend to use the products in the applications listed below or if you have special requirements exceeding the range or conditions