Click here for production status of specific part numbers.

### MAX16923

## Automotive 4-Output Display Power Solution with Watchdog

### **General Description**

The MAX16923 is a 4-channel power-management IC designed to accommodate the main rails used in modern automotive TFT displays. The MAX16923 and the MAX20069 TFT power supply and LED backlight driver combine to provide a two-chip solution to all automotive display power supply requirements.

The MAX16923 integrates a high-voltage buck converter that transforms battery voltages into a 5V or 3.3V intermediate rail. In addition, a high-voltage, always-on, low quiescent current linear regulator supplies power at 3.3V.

The low-voltage section consists of a fully-integrated DC/DC converter and an LDO running off the intermediate rail. Section output power is available in several low-voltage combinations (see the Ordering Information table). In addition, an integrated watchdog timer guards against runaway code.

A single START control pin initiates the start-up sequence, thereby simplifying device control. The MAX16923's external pMOSFET control block allows battery voltage to be switched to a downstream device, such as a backlight boost converter.

The MAX16923 is available in a TQFN package and operates in the -40°C to 105°C temperature range.

## **Applications**

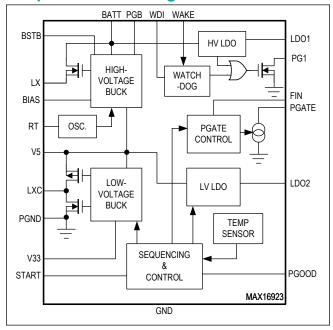
- Infotainment Displays
- Central Information Displays
- Instrument Clusters

#### **Benefits and Features**

- High Integration
  - Complete Display Power Solution from Automotive Battery
  - One High-Voltage 2.1A Buck Converter (5V or 3.3V)
  - One High-Voltage 100mA Low-I<sub>Q</sub> Linear Regulator (3.3V)
  - One Low-Voltage 1.6A Buck Converter (3.3V, 1.8V, 1.2V, or 1.1V)
  - One Low-Voltage Linear Regulator (3.3V, 1.8V, 1.5V, or 1.0V)
    - MAX16923GTPB: 75mA
    - MAX16923GTPC/MAX16923GTPE: 175mA
    - All other variants: 180mA
  - Power-Good Outputs
- Integrated Watchdog Timer
- · Robust and Low EMI
- Programmable Switching Frequency
  - Internal Spread Spectrum Oscillator
  - · Slew-Rate Controlled Switching
  - Thermal Shutdown Protection
- Compact TQFN20 4mm x 4mm Package

Ordering Information appears at end of datasheet.

### Simplified Block Diagram



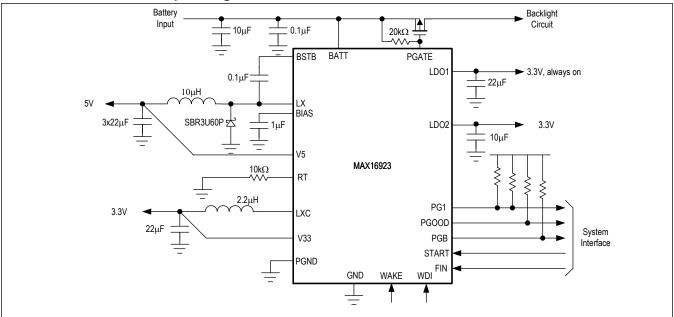


# Automotive 4-Output Display Power Solution with Watchdog

- 2. Keep the high-current paths short, especially at the ground terminals. This practice is essential for stable, jitter-free operation. The high current path—consisting of the input capacitor, the MAX16923 internal FETs, the inductor, the external diode, and the output capacitor—should be as short as possible.
- 3. Keep the power traces and load connections short. This practice is essential to achieving high efficiency. Use thick copper PCBs (2oz as opposed to 1oz) to enhance full-load efficiency.
- 4. Place the BIAS bypass capacitor as close as possible to the BIAS pin.
- 5. Refer to the MAX16923EVKIT evaluation kit for an example of an optimal layout template.

## **Typical Application Circuits**

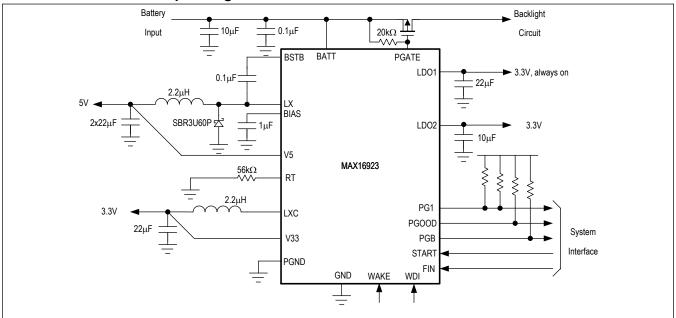
### MAX16923A - HV Buck Operating at 400KHz



www.maximintegrated.com Maxim Integrated | 19

## **Typical Application Circuits (continued)**

### MAX16923A - HV Buck Operating at 2MHz



## **Ordering Information**

PART NUMBER	TEMP RANGE	PIN_PACKAGE	V5 SETTING	V33 SETTING	LDO2 SETTING
MAX16923GTPA/V+	-40°C to +105°C	20 TQFN-EP	5V	3.3V	3.3V
MAX16923GTPB/V+**	-40°C to +105°C	20 TQFN-EP	3.3V	1.2V	3.3V
MAX16923GTPC/V+	-40°C to +105°C	20 TQFN-EP	3.3V	1.1V	1.8V
MAX16923GTPD/V+**	-40°C to +105°C	20 TQFN-EP	5V	1.1V	1.8V
MAX16923GTPE/V+**	-40°C to +105°C	20 TQFN-EP	3.3V	1.8V	1.8V
MAX16923GTPF/V+**	-40°C to +105°C	20 TQFN-EP	3.3V	1.8V	1V
MAX16923GTPG/V+**	-40°C to +105°C	20 TQFN-EP	3.3V	1.8V	1.5V

<sup>+</sup> Denotes a lead(Pb)-free/RoHS-compliant package.

www.maximintegrated.com Maxim Integrated | 20

T Denotes tape-and-reel.

<sup>/</sup>V Denotes an automotive qualified part

<sup>\*\*</sup> Future product - contact factory for availability