

DB301S THRU DB307S SINGLE PHASE 3.0 AMP SURFACE MOUNT BRIDGE RECTIFIERS

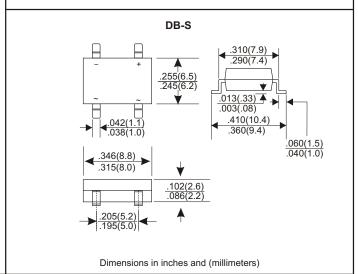


FEATURES

- * Ideal for printed circuit board
- * Reliable low cost construction utilizing molded plastic technique
- * High surge current capability
- * Polarity: marked on body
- * Mounting position: Any
- * Weight: 1.0 grams

VOLTAGE RANGE 50 to 1000 Volts CURRENT

3.0 Ampere



MAXIMUM RATINGS AND ELECTRICAL CHARACTERISTICS

Rating 25°C ambient temperature unless otherwies specified. Single phase half wave, 60Hz, resistive or inductive load. For capacitive load, derate current by 20%.

TYPE NUMBER		DB301S	DB302S	DB303S	DB304S	DB305S	DB306S	DB307S	UNITS
Maximum Recurrent Peak Reverse Voltage		50	100	200	400	600	800	1000	V
Maximum RMS Voltage		35	70	140	280	420	560	700	V
Maximum DC Blocking Voltage		50	100	200	400	600	800	1000	V
Maximum Average Forward Rectified Current						•			
.375"(9.5mm) Lead Length at Ta=25°C			3.0						
Peak Forward Surge Current, 8.3 ms single half sine-wave									
superimposed on rated load (JEDEC method)			60						
Maximum Forward Voltage Drop per Bridge Element at 3.0A.			1.1						
Maximum DC Reverse Current	Ta=25℃				5				μА
at Rated DC Blocking Voltage	Ta=125°C				500				μА
Operating Temperature Range, T _J			-65—+150						
Storage Temperature Range, Tsтс			-65 —+150						

REV 1.0 2018 JAN PAGE:1/2

RATING AND CHARACTERISTIC CURVES (DB301S THRU DB307S)

FIG.1-TYPICAL FORWARD CURRENT DERATING CURVE

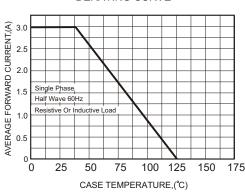


FIG.2-MAXIMUM NON-REPETITIVE FORWARD SURGE CURRENT

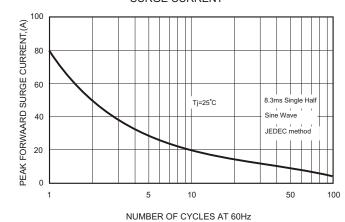


FIG.3-TYPICAL FORWARD

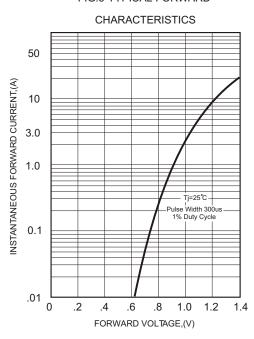


FIG.4-TYPICAL REVERSE

