ESD5Z3V3/ESD5Z5V0/ESD5Z7V0



ESD5Z3V3/ESD5Z5V0/ESD5Z7V0 Transient Voltage Suppressors ESD Protection Diode

General description

Silicon Diode in a SOD-523 Plastic Package.

FEATURES

- Stand-off Voltage: 3.3V/5.0V/7.0V
- Low Leakage Current
- Response Time is Typically < 1ns
- IEC61000-4-2 Level 4 ESD Protection
- RoHS Compliant
- Green EMC
- Matte Tin(Sn) Lead Finish
- · Band Indicates Cathode

Absolute Maximum Ratings (T_A = 25°C unless otherwise noted)

Symbol	Parameter	Value	Units
PD	Total Power Dissipation on FR-5 Broad	150	mW
TL	Max Lead Solder Temperature range (10 Second Duration)	260	°C
T _{stg}	Storage Temperature Range	-55 to +150	°C
TJ	Junction Temperature	+150	°C
ESD	IEC61000-4-2 Air Discharge Contact Discharge	±30 ±30	KV
ESD	Per Human Body Model Per Machine Model	16 400	KV V

Symbol	Parameter				
Vc	Clamping Voltage @ I _{PP}				
I _{PP}	Peak Pulse Current				
V_{BR}	Breakdown Voltage @ I _T				
I _T	Test Current				
I _R	Reverse Leakage Current @ V _{RWM}				
V _{RWM}	Reverse Standoff Voltage				
V _F	Forward Voltage@ I _F				
I _F	Forward Current				

Green Product

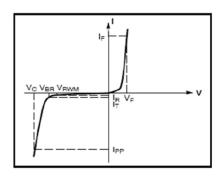


SOD-523 Flat Lead



Device Marking:

Device Type	Marking		
ESD5Z3V3	ZE		
ESD5Z5V0	ZF		
ESD5Z7V0	ZH		



V-I characteristics for a uni-directional TVS

Electrical Characteristics (T_A = 25°C unless otherwise noted)

Device Type	V _{RWM} (Volts)	Iα @ V rwm (μΑ)	V _{BR} @ Iτ (Note 1) (Volts)	I _T (mA)	Vc @ IPP+ = 5A (Volts)	I PP+ (A)	Vc @ Max IPP+ (Volts)	P _{PK+} (W)	C @ $\mathbf{V}_{R} = 0V, f = 1MHz$ (pF)
	Max	Max	Min		Тур.	Max	Max	Max	Тур.
ESD5Z3V3	3.3	1	5.0	1.0	8.4	11.2	14.1	158	105
ESD5Z5V0	5.0	1	6.2	1.0	11.6	9.4	18.6	174	80
ESD5Z7V0	7.0	1	7.5	1.0	13.5	8.8	22.7	200	65

^{*} Surge current waveform per Figure 1.

Note 1: VBR is measured with a pulse test current IT at an ambient temperature of 25°C.



SURGE CURRENT WAVEFORM:

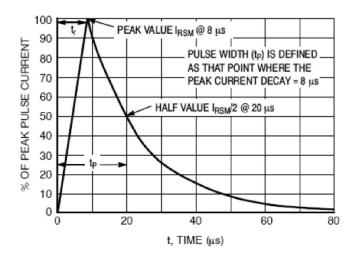
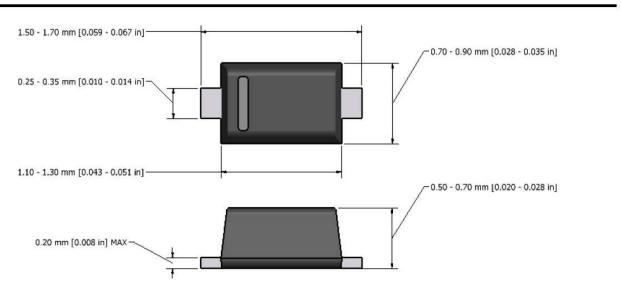


Figure 1. 8 x 20 µs Pulse Waveform

Flat Lead SOD-523 Package Outline



Note: Dimensions are exclusive of Burrs, Mold Flash & Tie Bar extrusions.

ESD5Z3V3/ESD5Z5V0/ESD5Z7V0



Important Notice and Disclaimer

DOESHARE has used reasonable care in preparing the information included in this document, but DOESHARE does not warrant that such information is error free. DOESHARE assumes no liability whatsoever for any damages incurred by you resulting from errors in or omissions from the information included herein.

DOESHARE no warranty, representation or guarantee regarding the documents, circuits and products specification, DOESHARE reservation rights to make changes for any documents, products, circuits and specifications at any time without notice.

Purchasers are solely responsible for the choice, selection and use of the DOESHARE products and services described herein, and DOESHARE assumes no liability whatsoever relating to the choice, selection or use of the products and services described herein.

No license, express or implied, by implication or otherwise under any intellectual property rights of DOESHARE.

Resale of DOESHARE products with provisions different from the statements and/or technical features set forth in this document shall immediately void any warranty granted by DOESHARE for the DOESHARE product or service described herein and shall not create or extend in any manner whatsoever, any liability of DOESHARE.