SPECIFICATION FOR APPROVAL

CUSTOMER:	
CUSTOMER' S PART NO. :	
DESCRIPTION:	
QUANTITY:	
PART NO.:	TSDR5818-1R8N
DATE:	2016.06.30
REMARK:	

CUSTOMER SIGNATURE					

APPROVED BY	DRAWN BY			
Tywin Yin	Candice Yang/Hannah Zhou			

Samples meet RoHS and Lead-free requirement





CUSTOMER	<u> </u>		TSDR5818-1R8N 1 of 3		
Cus.'s PART NO.					
DESCRIPTION		DATE	2016.06.30		
HISTORY:					
Revision Date	Revision Descriptions	S	Approved	Revision	
2016.06.30	New release		Tywin Yin	1.0	



SPECIFICATION FOR APPROVAL

CUSTOMER	PART NO.	TSDR5818-1R8N
Cus.'s PART NO.	PAGE NO	2 of 3
DESCRIPTION	DATE	2016.06.30

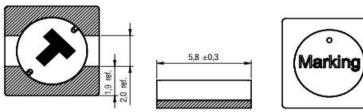
1. Features

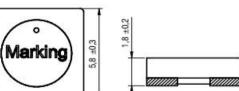
- Extremely flat power inductor
- High current capability
- Magnetically shielded which results in a low leakage field
- Recommended solder profile: Reflow
- Operating temperature: -40 °C to +125 °C

2. Applications

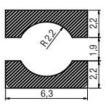
- Portable power like PDA, digital camera, PCMCIA cards and displays
- DC/DC converter
- Embedded PC
- Mobile data gathering, telemetric

3. Dimensions(in mm)





Land Pattern(in mm)



/

SPECIFICATION FOR APPROVAL

CUSTOMER	PART NO.	TSDR5818-1R8N
Cus.'s PART NO.	PAGE NO	3 of 3
DESCRIPTION	DATE	2016.06.30

4. Specification

Part Number	L (µH)	Tolerance (%)	I _R (A)	I _{sat} (A)	$R_{DC typ.}$ $(m\Omega)$	$R_{DC max.}$ $(m\Omega)$	Core Material
TSDR5818-1R8N	1.8	±30	2.60	3.00	24	35	NiZn

Note:

I_R referring to 30 K self-heating above ambient temperature.

I_{sat} referring to inductance loss of 35% typ.

It is recommended that the temperature of the part does not exceed 125°C under worst case operating conditions.

- •Ambient temperature: -40°C to +95°C (refering to I_R)
- •Operating temperature: -40°C to +125°C
- •Storage temperature (on tape & reel): -20°C to +40°C; 75% RH max.
- •Test conditions of Electrical Properties: 20°C, 33% RH, if not specified differently

5. Typical Performance Curves



6. Standard Packging Quatity

500pcs/Reel

KOHER (Shanghai) Electronic Co.,Ltd