Single Digit High Brightness LED Numeric Display

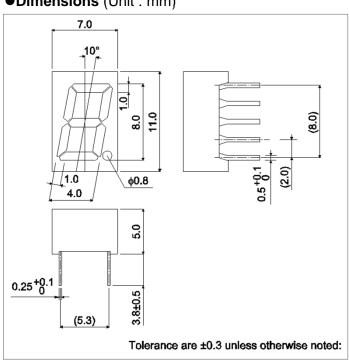
LAP-301 B / L Series

Datasheet

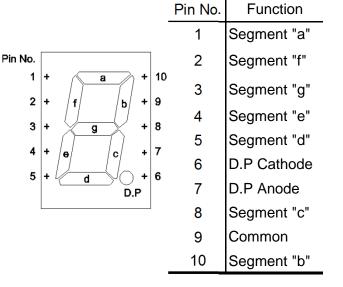
LAP-301 B / L series are the numberical display units featuring ROHM's in-house 4-element(AlGaInP) high-brightness LED dies. Their luminous intensity is top class in the industry while degradation is considerably slow, which helps to keep illumination vividness almost unchanged and the image of sets high over a long period of time.

- 1) 8mm for letter height, single-line LED numerical displays.
- 2) About 10 times more luminous intensity than the conventional products by use of 4-element LED dies. (in case of orange color)
- 3) The same luminous intensity as the conventional products at their 1/10 of current, which contributes lots to energy-saving of sets.
- 4) Light-leakage from segments probable with the small display packages is very rare.
- 5) Both anode common type and cathode common type are available in lineup for each color.

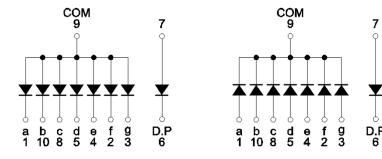
Dimensions (Unit : mm)



Pin assignments



Internal circuit schematic



Anode Common

Cathode Common

Selection guide

<u> </u>				
Emitting color Common	Red	Orange	Yellow (NRND)	Green
Anode	LAP-301VB	LAP-301DB	LAP-301YB	LAP-301MB
Cathode	LAP-301VL	LAP-301DL	LAP-301YL	LAP-301ML

•Absolute maximum ratings ($T_a = 25$ °C)

Parameter	Symbol	Red Orange		Yellow (NRND)	Green	Unit	
		LAP-301VB / VL	LAP-301DB / DL	LAP-301YB / YL	LAP-301MB / ML		
Power dissipation	P_{D}	448	448	448	448	mW	
Power dissipation	P _D / seg	56	56	56	56	mW	
Forward current	I _F	20	20	20	20	mA	
Peak forward current	I _{FP}	60 * ¹	60 * ¹	60 * ¹	60 * ¹	mA	
Reverse voltage	V_R	5	5	5	5	V	
Operating temperature	T_{opr}	−25 to +75					
Storage temperature	T _{stg}	−30 to +85					

^{*1} Pulse width 1ms, duty 1 / 5

●Electrical and optical characteristics (T_a = 25°C)

Parameter	Symbol	Conditions	Red		Orange		Yellow (NRND)		Green		Unit
			Тур.	Max.	Тур.	Max.	Тур.	Max.	Тур.	Max.	
Forward voltage	V_{F}	I _F =10mA	1.9	2.6	1.9	2.6	1.9	2.6	1.9	2.6	V
Reverse current	I _R	$V_R = 3V$	-	100	-	100	-	100	-	100	μΑ
Peak wavelength	λ_{p}	I _F =10mA	650	-	605	-	590	-	572	-	nm
Spectral line halfwidth	Δλ	I _F =10mA	20	-	20	-	20	-	20	-	nm

 $[\]ensuremath{\bigcirc}$ Not designed for radiation resistance.

Luminous intensity

Parameter	λ_{p}	Туре	Min.	Min. Typ.		Unit
Red	650	LAP-301VB	14	36	Max	mcd
Red	030	LAP-301VL	14	30		
Orange	605	LAP-301DB	56	250		mcd
		LAP-301DL	50	250	-	
Yellow	F00	LAP-301YB	00	90 450 -		mcd
(NRND)	590	LAP-301YL	90		-	
Green	572	LAP-301MB	36	100		mad
		LAP-301ML	30	100	-	mcd

[©] Condition I_F=10mA

●Iv classification

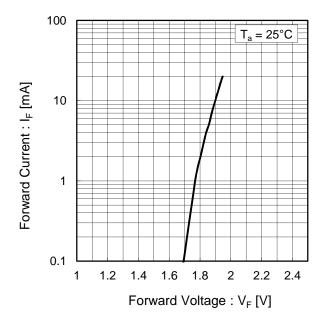
Parameter	Туре	Item	lv classification				Unit
Red	LAP-301VB LAP-301VL	" N "	14	to	28		mcd
		"P"	22	to	45		mcd
		" Q "	36	to	71		mcd
	55.1	" R "	56	to	110		mcd
		" S "	90	to	(180)		mcd
Orange	LAP-301DB LAP-301DL	" R "	56	to	110		mcd
		" S "	90	to	180		mcd
		" T "	140	to	280		mcd
		" U "	220	to	450		mcd
		" V "	360	to	(710)		mcd
Green	LAP-301MB LAP-301ML	" Q "	36	to	71		mcd
		" R "	56	to	110		mcd
		" S "	90	to	180		mcd
		" T "	140	to	280		mcd
		" U "	220	to	(450)		mcd

[©] Condition I_F=10mA

100

•Electrical and optical characteristics curves

Fig.1 Forward Current vs. Forward Voltage



vs. Forward Current

10

10

0.1

0.01

Fig.2 Relative Luminous Intensity

Fig.3 Relative Luminous Intensity vs. Case Temperature

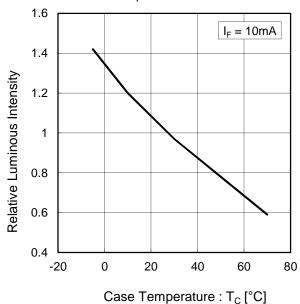
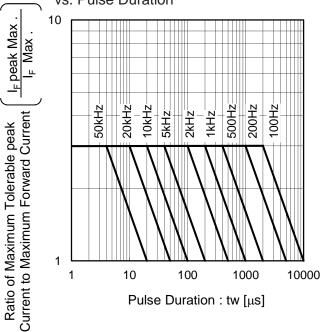


Fig.4 Ratio of Maximum Tolerable Peak Current vs. Pulse Duration

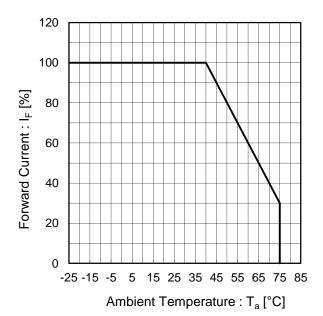
10

Forward Current : I_F [mA]



●電気的・光学的特性曲線

Fig.5 Derating



ROHM

Notes

- 1) The information contained herein is subject to change without notice.
- Before you use our Products, please contact our sales representative and verify the latest specifications.
- 3) Although ROHM is continuously working to improve product reliability and quality, semiconductors can break down and malfunction due to various factors. Therefore, in order to prevent personal injury or fire arising from failure, please take safety measures such as complying with the derating characteristics, implementing redundant and fire prevention designs, and utilizing backups and fail-safe procedures. ROHM shall have no responsibility for any damages arising out of the use of our Poducts beyond the rating specified by ROHM.
- 4) Examples of application circuits, circuit constants and any other information contained herein are provided only to illustrate the standard usage and operations of the Products. The peripheral conditions must be taken into account when designing circuits for mass production.
- 5) The technical information specified herein is intended only to show the typical functions of and examples of application circuits for the Products. ROHM does not grant you, explicitly or implicitly, any license to use or exercise intellectual property or other rights held by ROHM or any other parties. ROHM shall have no responsibility whatsoever for any dispute arising out of the use of such technical information.
- 6) The Products are intended for use in general electronic equipment (i.e. AV/OA devices, communication, consumer systems, gaming/entertainment sets) as well as the applications indicated in this document.
- 7) The Products specified in this document are not designed to be radiation tolerant.
- 8) For use of our Products in applications requiring a high degree of reliability (as exemplified below), please contact and consult with a ROHM representative : transportation equipment (i.e. cars, ships, trains), primary communication equipment, traffic lights, fire/crime prevention, safety equipment, medical systems, servers, solar cells, and power transmission systems.
- Do not use our Products in applications requiring extremely high reliability, such as aerospace equipment, nuclear power control systems, and submarine repeaters.
- 10) ROHM shall have no responsibility for any damages or injury arising from non-compliance with the recommended usage conditions and specifications contained herein.
- 11) ROHM has used reasonable care to ensure the accuracy of the information contained in this document. However, ROHM does not warrants that such information is error-free, and ROHM shall have no responsibility for any damages arising from any inaccuracy or misprint of such information.
- 12) Please use the Products in accordance with any applicable environmental laws and regulations, such as the RoHS Directive. For more details, including RoHS compatibility, please contact a ROHM sales office. ROHM shall have no responsibility for any damages or losses resulting non-compliance with any applicable laws or regulations.
- 13) When providing our Products and technologies contained in this document to other countries, you must abide by the procedures and provisions stipulated in all applicable export laws and regulations, including without limitation the US Export Administration Regulations and the Foreign Exchange and Foreign Trade Act.
- 14) This document, in part or in whole, may not be reprinted or reproduced without prior consent of ROHM.



Thank you for your accessing to ROHM product informations. More detail product informations and catalogs are available, please contact us.

ROHM Customer Support System

http://www.rohm.com/contact/