

SS310FL

3.0 AMP SCHOTTKY BARRIER RECTIFIERS



FEATURES

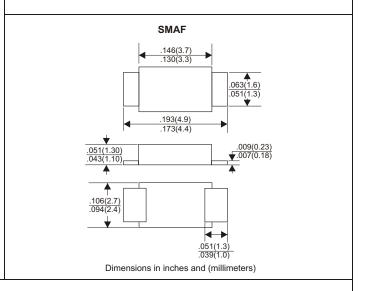
- * Ideal for surface mount applications
- * Easy pick and place
- * Built-in strain relief
- * Low forward voltage drop

MECHANICAL DATA

- * Case: Molded plastic
- * Epoxy: UL 94V-0 rate flame retardant
- * Metallurgically bonded construction
- * Polarity: Color band denotes cathode end
- * Mounting position: Any

VOLTAGE RANGE 100 Volts CURRENT

3.0 Amperes



MAXIMUM RATINGS AND ELECTRICAL CHARACTERISTICS

Rating $25\,^{\circ}$ C ambient temperature unless otherwies specified. Single phase half wave, 60Hz, resistive or inductive load. For capacitive load, derate current by 20%.

TYPE NUMBER		SS310 FL	UNITS
Maximum Recurrent Peak Reverse Voltage		100	V
Maximum RMS Voltage		70	V
Maximum DC Blocking Voltage		100	V
Maximum Average Forward Rectified (Current		
See Fig. 1		3.0	А
Peak Forward Surge Current, 8.3 ms s	ingle half sine-wave		
superimposed on rated load (JEDEC method)		80	А
Maximum Instantaneous Forward Voltage at 3.0A		0.67	V
Maximum DC Reverse Current	Ta=25°C	100	μА
at Rated DC Blocking Voltage	Ta=125°C	20	mA
Typical Junction Capacitance (Note1)		240	pF
Typical Thermal Resistance R JL (Note 2)		28	°C/W
Operating Temperature Range T _J		55 to +150 -	°C
Storage Temperature Range Tsrc		-55 t o +150	°C

NOTES:

- 1. Measured at 1MHz and applied reverse voltage of 4.0V D.C.
- 2. P.C.B. mounted with 0.2" x 0.2" (5.0 mm x 5.0 mm) copper pad areas

RATING AND VHARACTERISTIC CURVES(SS310FL)

FIG.1-FORWARD CURRENT DERATING CURVE

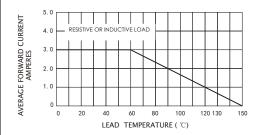


FIG.2-MAXIMUM NON-REPETITIVE PEAK FORWARD SURGE CURRENT

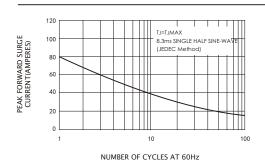


FIG.3-TYPICAL INSTANTANEOUS FORWARD CHARACTERISTICS

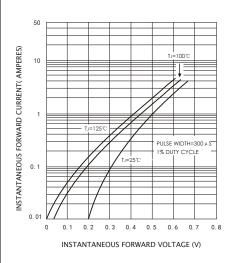


FIG.4-TYPICAL REVERSE CHARACTERISTICS

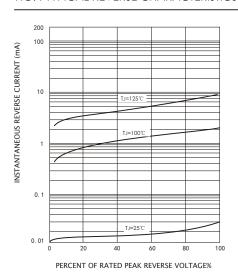


FIG.5-TYPICAL JUNCTION CAPACITANCE

