

#### DESCRIPTION

The KPESDxxS1BA is designed for applications transient overvoltage protection requiring capability. They are intended for use in voltage and ESD sensitive equipment such as computers, business machines, communication printers, systems, medical equipment and other applications. These devices are ideal for situations where board space is at a premium.

This series has been specifically designed to protect sensitive components which are connected to power, data and transmission lines from overvoltage caused by ESD(electrostatic discharge), CDE (Cable Discharge Events), and EFT (electrical fast transients).

# ORDERING INFORMATION

Device: KPESDxxS1BAPackage: SOD-323Material: Halogen freePacking: Tape & Reel

♦ Quantity per reel: 3,000pcs

#### **FEATURES**

- ♦IEC61000-4-2 (ESD) ±15kV (air), ±8kV (contact)
- ♦IEC61000-4-4 (EFT) 40A (5/50ηs)
- ♦350 Watts Peak Pulse Power per (tp=8/20µs)
- ♦Protects one I/O line (bidirectional)
- ♦Low clamping voltage
- ♦Low leakage current


### MACHANICAL DATA

- ♦SOD-323 package
- ♦Flammability Rating: UL 94V-0
- $\diamond \mathsf{Packaging} : \mathsf{Tape} \ \mathsf{and} \ \mathsf{Reel}$
- ♦ High temperature soldering guaranted: 260 °C/10s
- ♦Reel size: 7 inch

# **APPLICATIONS**

- ♦ Cell Phone Handsets and Accessories
- ♦ Microprocessor based equipment
- ♦ Personal Digital Assistants (PDA's)
- ♦ Notebooks, Desktops, and Servers
- ♦Portable Instrumentation
- ♦ Networking and Telecom
- ♦ Serial and Parallel Ports.
- ♦ Peripherals

# PIN CONFIGURATION



# PACKAGE OUTLINE



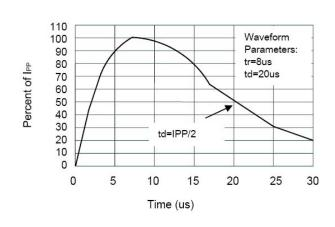


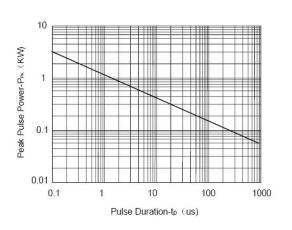
ABSOLUTE MAXIMUM RATING							
Symbol	Parameter	Value	Units				
V <sub>ESD</sub>	ESD per IEC 61000-4-2 (Air) ESD per IEC 61000-4-2 (Contact)	±15 ±8	kV				
P <sub>PP</sub>	Peak Pulse Power (8/20μs)	350	W				
T <sub>OPT</sub>	Operating Temperature	-55/+150	°C				
T <sub>STG</sub>	Storage Temperature	-55/+150	°C				
TL	Lead Soldering Temperature	260 (10 sec.)	°C				

ELECTRICAL CHARACTERISTICS (Tamb=25°C)									
PART NUMBER	DEVICE MARKING	V <sub>RWM</sub> (V) (max.)	V <sub>B</sub> (V) (min.)	I <sub>T</sub> (mA)	V <sub>C</sub> @1A (V) (max.)	(\ (max.)		I <sub>R</sub> (μΑ) (max.)	C <sub>⊤</sub> (pF) (max.)
KPESD3V3S1BA	2A	3.3	4.0	1	7.5	10.5	20	40	450
KPESD5V0S1BA	2B	5.0	6.0	1	9.8	18.0	17	10	200
KPESD12VS1BA	2D	12.0	13.3	1	19.0	32.0	11	1	75
KPESD15VS1BA	2J	15.0	16.7	1	24.0	38.0	10	1	68
KPESD18VS1BA	2K	18.0	20.0	1	29.0	45.0	9	1	57
KPESD24VS1BA	2H	24.0	26.7	1	43.0	52.0	7	1	50
KPESD36VS1BA	2N	36.0	40.0	1	60.0	75.0	5	1	35



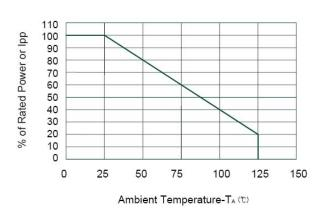
# **ELECTRICAL CHARACTERISTICS CURVE**

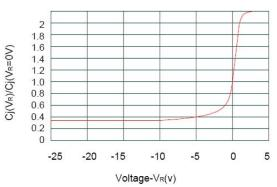




#### **Pulse Waveform**





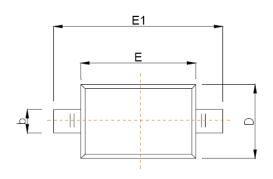


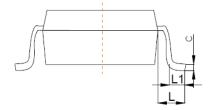
**Power Derating Curve** 

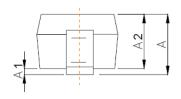
Junction Capacitance vs. Reverse Voltage



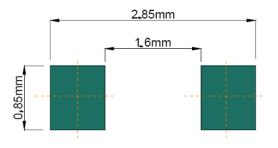
# **SOD-323 PACKAGE OUTLINE DIMENSIONS**







Symbol	Dimensions In Millimeters				
Syllibol	Min	Max			
Α		1.00			
A1	0.000	0.100			
A2	0.800	0.900			
b	0.250	0.350			
С	0.080	0.150			
D	1.200	1.400			
Е	1.600	1.800			
E1	2.500	2.700			
е	1.800	2.040			
L	0.475 REF				
L1	0.250	0.400			
θ	0°	8°			



**Recommended Pad outline**