

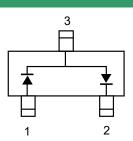
## BAV99LT1 Switching Diode

#### Description

The BAV99LT1 is a dual serises switching diode Pb-Free Packages are available

#### Feature

- Fast Switching Speed
- > For General Purpose Switching Applications
- High Conductance





#### Electrical characteristics per line@25°C( unless otherwise specified)

Parameter	Symbol	Conditions	Min.	Тур.	Max.	Units
Reverse Breakdown Voltage	V <sub>BR</sub>	I <sub>R</sub> = 100uA	70			V
Reverse Leakage Current	IR	V <sub>R</sub> = 70V			2.5	μA
Forward Voltage	VF	I <sub>F</sub> = 1mA			0.715	V
		I <sub>F</sub> = 10mA			0.855	
		I <sub>F</sub> = 50mA			1.0	
		I <sub>F</sub> = 150mA			1.25	
Reverse Recovery Time	trr	I <sub>F</sub> = I <sub>R</sub> = 10mA, Irr = 0.1 x I <sub>R</sub> , R <sub>L</sub> =100 Ω			6.0	ns
Capacitance Between Terminals	Ст	V <sub>R</sub> =0V , f = 1MHz			1.5	pF

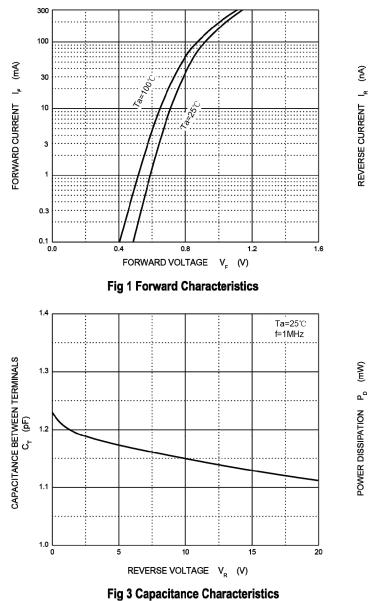
#### Absolute maximum rating@25℃

Rating	Symbol	Value	Units
Reverse Voltage	VR	70	V
Forward Current	lF	200	mA
Non-Repetitive Peak Forward Surge Current @t=8.3ms	IFSM	2.0	А
Power Dissipation	PD	225	mW
Thermal Resistance Junction to Ambient	Reja	556	°C/W
Junction Temperature	TJ	150	°C
Storage Temperature Rang	Тѕтд	-55 to +150	°C

## Switching Diode

#### BAV99LT1

### **Typical Characteristics**



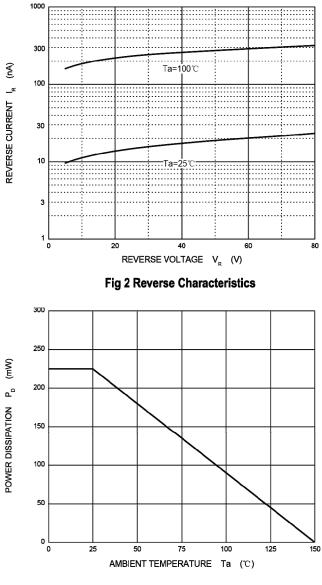
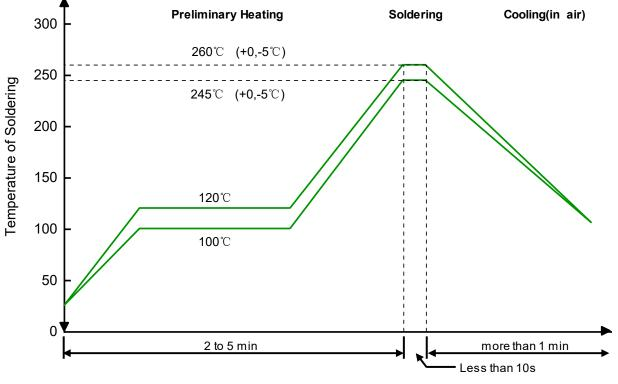


Fig 4 Power Derating Curve

# Switching Diode

#### BAV99LT1

#### **Solder Reflow Recommendation**

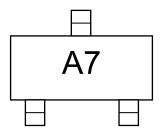


Remark: Pb free for 260°C; Pb for 245°C.

#### **Ordering information**

Device	Package	Shipping
BAV99LT1	SOT-23 (Pb-Free)	3000 / Tape & Reel

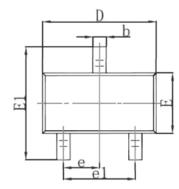
#### **Marking information**

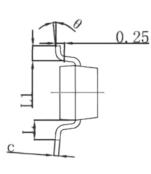


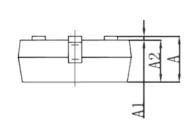
# Switching Diode

### BAV99LT1

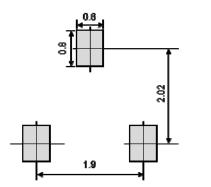
## Product dimension(SOT-23)







Dim	Millimeters		Inches		
	MIN	MAX	MIN	МАХ	
А	0.900	1.150	0.035	0.045	
A1	0.000	0.100	0.000	0.004	
A2	0.900	1.050	0.035	0.041	
b	0.300	0.500	0.012	0.020	
с	0.080	0.150	0.003	0.006	
D	2.800	3.000	0.110	0.118	
E	1.200	1.400	0.047	0.055	
E1	2.250	2.550	0.089	0.100	
е	0.950 Typ.		0.037 Тур.		
e1	1.800	2.000	0.071	0.079	
L	0.550 Ref.		0.022 Ref.		
L1	0.300	0.500	0.012	0.020	
θ	0°	8°	0°	8°	



Unit:mm



#### IMPORTANT NOTICE

and **Prisemi** are registered trademarks of **Prisemi Electronics Co., Ltd** (Prisemi), Prisemi reserves the right to make changes without further notice to any products herein. Prisemi makes no warranty, representation or guarantee regarding the suitability of its products for any particular purpose, nor does Prisemi assume any liability arising out of the application or use of any product or circuit, and specifically disclaims any and all liability, including without limitation special, consequential or incidental damages. "Typical" parameters which may be provided in Prisemi data sheets and/or specifications can and do vary in different applications and actual performance may vary over time. All operating parameters, including "Typicals" must be validated for each customer application by customer's technical experts. Prisemi does not convey any license under its patent rights nor the rights of others. The products listed in this document are designed to be used with ordinary electronic equipment or devices, Should you intend to use these products with equipment or devices which require an extremely high level of reliability and the malfunction of with would directly endanger human life (such as medical instruments, aerospace machinery, nuclear-reactor controllers, fuel controllers and other safety devices), please be sure to consult with our sales representative in advance.

Website: http://www.prisemi.com For additional information, please contact your local Sales Representative. ©Copyright 2009, Prisemi Electronics **Prisemi**<sup>°</sup> is a registered trademark of Prisemi Electronics. All rights are reserved.