NPCAP

- Super low ESR, impedance and high heat resistance have been obtained by using conductive polymer as electrolyte.
- High moisture resistance, Bias Humidity: 1,000 hours at 85°C, 85%RH
- Suitable for DC-DC converters, voltage regulators and decoupling applications used on computer motherboards etc.
- Solvent resistant type (see PRECAUTIONS AND GUIDELINES)
- RoHS2 Compliant
- Halogen Free
- AEC-Q200 compliant : Please contact Chemi-Con for more details, test data, information.

SPECIFICATIONS



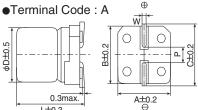


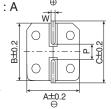
Items	Characteristics							
Category Temperature Range	-55 to +105℃							
Rated Voltage Range	2.5 to 16V _{dc}							
Capacitance Tolerance	±20% (M) (at 20°C, 120Hz)							
Leakage Current *Note	Shall not exceed values shown in STANDARD RATINGS. (at 20°C after 2 minutes)							
Dissipation Factor (tan δ)	0.12 max. (at 20°C, 120Hz)							
Low Temperature Characteristics (Max. Impedance Ratio)	$Z(-25^{\circ}C)/Z(+20^{\circ}C)$ ≤1.15 $Z(-55^{\circ}C)/Z(+20^{\circ}C)$ ≤1.25 (at 100kHz)							
Endurance	The following specifications shall be satisfied when the capacitors are restored to 20°C after the rated voltage is applied for 5,000 hours at 105°C.							
	Appearance		ficant dam					
	Capacitance change	≦±20%	of the init	ial value				
	D.F. (tan δ)	≦150%	of the initia	al specifie	d value			
	ESR	≦150%	of the initia	al specifie	d value			
	Leakage current	≦The in	itial specif	ied value				
Bias Humidity	The following specificatio 85°C85% RH for 1,000 h	ng specifications shall be satisfied when the capacitors are restored to 20°C after subjecting them to the DC rate IH for 1.000 hours.						
	Appearance	No significant damage ≤±30% of the initial value ≤200% of the initial specified value ≤200% of the initial specified value						
	Capacitance change							
	D.F. (tan δ)							
	ESR							
	Leakage current	≦The in	itial specif	ied value				
Surge Voltage						of charge with the surge voltage specified at 105°C for 30 seconds		
	through a protective resi	stor(R=1k c) and disc	harge for	5 minutes	30 seconds.		
	Rated voltage (V _{dc})	2.5	6.3	10	16			
	Surge voltage (Vdc)	2.9	7.2	12	18			
	Appearance	No signi	ficant dam	age				
	Capacitance change	≦±20%	of the init	ial value				
	D.F. (tan δ)	≦150%	of the initia	al specifie	d value			
	ESR	≦150%	of the initia	al specifie	d value			
	Leakage current	≦The in	itial specif	ied value				
Soldering Heat	The following specification	ns shall be	satisfied	when the	solder tem	perature is reduced back to 20°C to measure dip resistance after		
	soldering has been perfo	rmed unde	r the recor	nmended	soldering	conditions.		
	Appearance	No significant damage						
	Capacitance value	Within th	ne specifie	d tolerance	e range			
	D.F. (tan δ)	≦The initial specified value						
	ESR	≦The initial specified value						
	Leakage current	≦The initia	al specified va	alue (Voltage	treatment)			
Failure Rate	0.5% per 1,000 hours maximum (Confidence level 60% at 105°C)							

*Note: If any doubt arises, measure the leakage current after the following voltage treatment.

Voltage treatment : DC rated voltage is applied to the capacitors for 120 minutes at 105℃.

DIMENSIONS [mm]





Size Code	φD	L	Α	В	С	W	P
E61	5	5.8	5.3	5.3	5.9	0.5 to 0.8	1.4
F61	6.3	5.8	6.6	6.6	7.2	0.5 to 0.8	1.9
H70	8	6.7	8.3	8.3	9.0	0.7 to 1.1	3.1
J80	10	7.7	10.3	10.3	11.0	0.7 to 1.1	4.5

MARKING EX) 6.3V220µF 220

6.3^v

PXN series is a conductive polymer aluminum solid capacitor. All conductive polymer aluminum solid capacitors, including the PXN series may temporarily exhibit increased leakage current due to heat stress during the reflow soldering process.

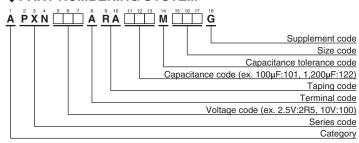
However, applying stepped voltage under the category temperature range gradually decreases the increased leakage current to normal levels. The speed or recovery time that leakage current decreases by self-healing depends on the temperature and voltage: (The closer to category upper limit temperature and rated voltage, the more rapid the leakage current decrease).

Conductive polymer aluminum solid capacitors do not utilize liquid electrolyte. Therefore it takes a longer period of time to accomplish selfhealing than aluminum electrolytic capacitors that have liquid electrolyte impregnation.





◆PART NUMBERING SYSTEM



Please refer to "Product code guide (conductive polymer type)"

STANDARD RATINGS

WV (V _{dc})	Cap (µF)	Size code	Leakage current (μA max./after 2min.)	ESR (mΩ max./20°C, 100k to 300kHz)	Rated ripple current (mArms/105℃, 100kHz)	Part No.
2.5	330	E61	700	30	2,500	APXN2R5ARA331ME61G
2.5	560	F61	700	25	2,800	APXN2R5ARA561MF61G
	220	E61	700	30	2,500	APXN6R3ARA221ME61G
6.3	330	F61	700	25	2,800	APXN6R3ARA331MF61G
6.3	560	H70	705	20	3,500	APXN6R3ARA561MH70G
	1,200	J80	1,510	20	3,500	APXN6R3ARA122MJ80G
	120	E61	700	35	2,000	APXN100ARA121ME61G
10	180	F61	700	30	2,500	APXN100ARA181MF61G
10	270	H70	700	25	3,300	APXN100ARA271MH70G
	560	J80	1,120	25	3,400	APXN100ARA561MJ80G
	56	E61	700	35	2,000	APXN160ARA560ME61G
16	100	F61	700	30	2,500	APXN160ARA101MF61G
16	150	H70	700	25	3,300	APXN160ARA151MH70G
	330	J80	1,050	25	3,400	APXN160ARA331MJ80G

TABLE CURRENT MULTIPLIERS

Frequency Multipliers

Frequency(Hz)	120	1k	10k	50k	100k to 500k
SMD type	0.05	0.30	0.55	0.70	1.00

PXN series is a conductive polymer aluminum solid capacitor. All conductive polymer aluminum solid capacitors, including the PXN series may temporarily exhibit increased leakage current due to heat stress during the reflow soldering process.

However, applying stepped voltage under the category temperature range gradually decreases the increased leakage current to normal levels. The speed or recovery time that leakage current decreases by self-healing depends on the temperature and voltage: (The closer to category upper limit temperature and rated voltage, the more rapid the leakage current decrease).

Conductive polymer aluminum solid capacitors do not utilize liquid electrolyte. Therefore it takes a longer period of time to accomplish self-healing than aluminum electrolytic capacitors that have liquid electrolyte impregnation.