NPN Epitaxial Silicon Transistor

KSC2328A

Features

- Audio Power Amplifier Application
- Complement to KSA928A
- 3 W Output Application

ABSOLUTE MAXIMUM RATINGS

(Values are at T_A = 25°C unless otherwise noted.)

Symbol	Parameter	Value	Unit
V _{CBO}	Collector-Base Voltage	30	V
V _{CEO}	Collector-Emitter Voltage	30	V
V _{EBO}	Emitter-Base Voltage	5	V
۱ _C	Collector Current	2	А
TJ	Junction Temperature	150	°C
T _{STG}	Storage Temperature	–55 to +150	°C

Stresses exceeding those listed in the Maximum Ratings table may damage the device. If any of these limits are exceeded, device functionality should not be assumed, damage may occur and reliability may be affected.

THERMAL CHARACTERISTICS

(Values are at $T_A = 25^{\circ}C$ unless otherwise noted.) (Note 1)

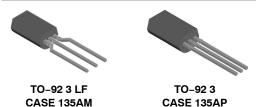
Symbol	Parameter	Value	Unit
PD	Power Dissipation	1000	mW
	Derate Above 25°C	8.0	mW/°C
$R_{ hetaJA}$	Thermal Resistance, Junction-to-Ambient	125	°C/W

PCB size: FR-4, 76 mm \times 114 mm \times 1.57 mm (3.0 inch \times 4.5 inch \times 0.062 inch) 1. with minimum land pattern size.



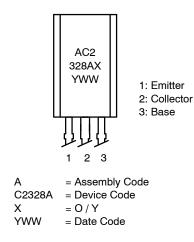
ON Semiconductor®

www.onsemi.com



CASE 135AP

MARKING DIAGRAM



ORDERING INFORMATION

Device	Package	Shipping
KSC2328AOTA	TO–92 3 LF (Pb–Free)	2000 / Fan-Fold
KSC2328AYBU	TO–92 3 (Pb–Free)	6000 / Bulk Bag
KSC2328AYTA	TO–92 3 LF (Pb–Free)	2000 / Fan-Fold

1

ELECTRICAL CHARACTERISTICS

(Values are at $T_A = 25^{\circ}C$ unless otherwise noted.)

Symbol	Parameter	Conditions	Min.	Тур.	Max.	Unit
BV _{CBO}	Collector-Base Breakdown Voltage	I _C = 100 μA, I _E = 0	30	-	-	V
BV _{CEO}	Collector-Emitter Breakdown Voltage	I _C = 10 mA, I _B = 0	30	-	-	V
BV_{EBO}	Emitter-Base Breakdown Voltage	I _E = 1 mA, I _C = 0	5	-	-	V
I _{CBO}	Collector Cut-Off Current	$V_{CB} = 30 \text{ V}, \text{ I}_{E} = 0$	-	-	100	nA
I _{EBO}	Emitter Cut-Off Current	$V_{EB} = 5 V, I_{C} = 0$	-	-	100	nA
h _{FE}	DC Current Gain	$V_{CE} = 2 V, I_{C} = 500 mA$	100	-	320	
V _{BE} (on)	Base-Emitter On Voltage	$V_{CE} = 2 V, I_{C} = 500 mA$	-	-	1.0	V
V _{CE} (sat)	Collector-Emitter Saturation Voltage	I _C = 1.5 A, I _B = 0.03 A	-	-	2.0	V
f _T	Current Gain Bandwidth Product	$V_{CE} = 2 V, I_C = 500 mA$	-	120	-	MHz
C _{ob}	Collector Output Capacitance	V _{CB} = 10 V, I _E = 0, f = 1 MHz	-	30	-	pF

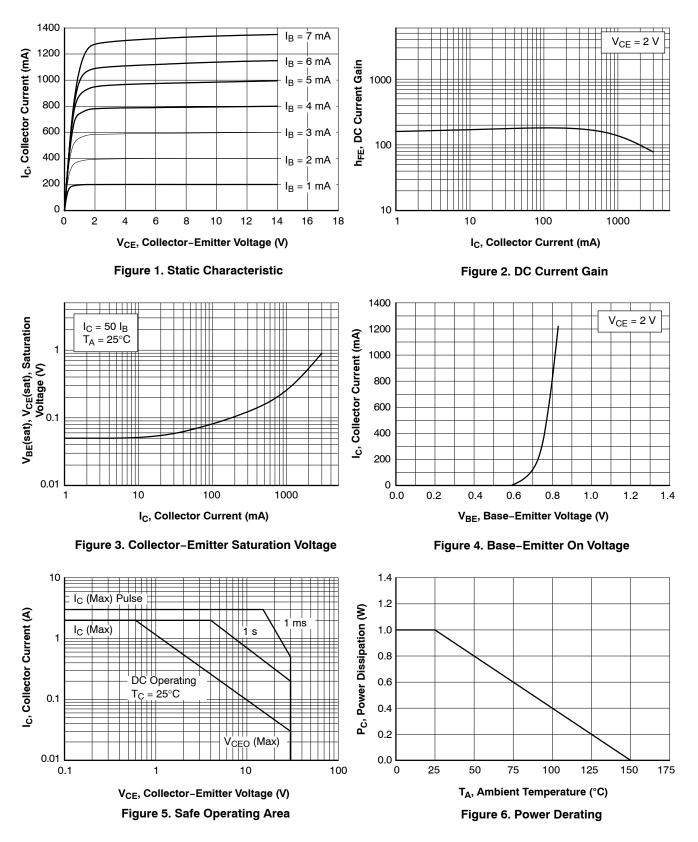
Product parametric performance is indicated in the Electrical Characteristics for the listed test conditions, unless otherwise noted. Product performance may not be indicated by the Electrical Characteristics if operated under different conditions.

h_{FE} CLASSIFICATION

Classification	0	Y
h _{FE}	100 ~ 200	160 ~ 320

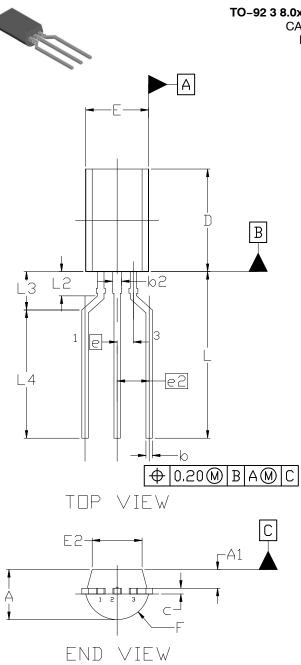
KSC2328A

TYPICAL PERFORMANCE CHARACTERISTICS



MECHANICAL CASE OUTLINE PACKAGE DIMENSIONS





TO-92 3 8.0x4.9 (LEADFORMED) CASE 135AM

ISSUE B

DATE 14 JAN 2021

NDTES:

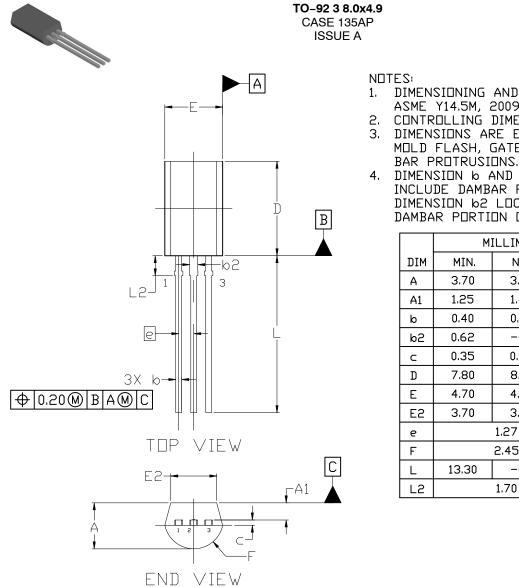
- 1. DIMENSIONING AND TOLERANCING PER ASME Y14.5M, 2009.
- 2. CONTROLLING DIMENSION: MILLIMETERS
- 3. DIMENSIONS ARE EXCLUSIVE OF BURRS, MOLD FLASH, GATE REMAINS AND TIE BAR PROTRUSIONS.
- 4. DIMENSION & AND &2 DOES NOT INCLUDE DAMBAR PROTRUSION. DIMENSION &2 LOCATED ABOVE THE DAMBAR PORTION OF MIDDLE LEAD.

	MILLIMETERS		
DIM	MIN.	NDM.	MAX.
А	3.70	3.90	4.10
A1	1.25	1.45	1.65
b	0.35	0.50	0.60
b2	0.62		0.78
С	0.35	0.45	0.55
D	7.80	8.00	8.20
Е	4.70	4.90	5.10
E2	3.70	3.90	4.10
е	1.27 BSC		
e2	2.50 BSC		
F	2.45 REF		
L	13.00 REF		
L2	1.50		1.90
L3	2.60		3.40
L4	10.40 REF		

DOCUMENT NUMBER:	98AON14058G	Electronic versions are uncontrolled except when accessed directly from the Document Repository. Printed versions are uncontrolled except when stamped "CONTROLLED COPY" in red.			
DESCRIPTION:	PTION: TO-92 3 8.0X4.9 (LEADFORMED) PAG		PAGE 1 OF 1		
ON Semiconductor reserves the right the suitability of its products for any pa	ON Semiconductor and 🕡 are trademarks of Semiconductor Components Industries, LLC dba ON Semiconductor or its subsidiaries in the United States and/or other countries. ON Semiconductor reserves the right to make changes without further notice to any products herein. ON Semiconductor makes no warranty, representation or guarantee regarding the suitability of its products for any particular purpose, nor does ON Semiconductor assume any liability arising out of the application or use of any product or circuit, and specifically disclaims any and all liability, including without limitation special, consequential or incidental damages. ON Semiconductor does not convey any license under its patent rights nor the				

© Semiconductor Components Industries, LLC, 2019





DATE 13 JAN 2021

- DIMENSIONING AND TOLERANCING PER ASME Y14.5M, 2009.
- CONTROLLING DIMENSION: MILLIMETERS
- DIMENSIONS ARE EXCLUSIVE OF BURRS, MOLD FLASH, GATE REMAINS AND TIE
- 4. DIMENSION & AND &2 DOES NOT INCLUDE DAMBAR PROTRUSION. DIMENSION 62 LOCATED ABOVE THE DAMBAR PORTION OF MIDDLE LEAD.

	MILLIMETERS			
DIM	MIN.	NDM.	MAX.	
А	3.70	3.90	4.10	
A1	1.25	1.45	1.65	
b	0.40	0.50	0.60	
b2	0.62		0.78	
с	0.35	0.45	0.55	
D	7.80	8.00	8.20	
E	4.70	4.90	5.10	
E2	3.70	3.90	4.10	
e	1.27 BSC			
F	2.45 REF			
L	13.30		14.20	
L2	1.70 REF			

DOCUMENT NUMBER:	98AON13873G Electronic versions are uncontrolled except when accessed directly from the Document Repository. Printed versions are uncontrolled except when stamped "CONTROLLED COPY" in red.			
DESCRIPTION:	TO-92 3 8.0X4.9		PAGE 1 OF 1	
ON Somiconductor and Marc trademarks of Somiconductor Components Industrias LLC day ON Somiconductor or its subsidiarias in the United States and/or other countries				

ON Semiconductor and (IIII) are trademarks of Semiconductor Components Industries, LLC dba ON Semiconductor or its subsidiaries in the United States and/or other countries. ON Semiconductor reserves the right to make changes without further notice to any products herein. ON Semiconductor makes no warranty, representation or guarantee regarding the suitability of its products for any particular purpose, nor does ON Semiconductor assume any liability arising out of the application or use of any product or circuit, and specifically disclaims any and all liability, including without limitation special, consequential or incidental damages. ON Semiconductor does not convey any license under its patent rights nor the rights of others.

ON Semiconductor and are trademarks of Semiconductor Components Industries, LLC dba ON Semiconductor or its subsidiaries in the United States and/or other countries. ON Semiconductor owns the rights to a number of patents, trademarks, copyrights, trade secrets, and other intellectual property. A listing of ON Semiconductor's product/patent coverage may be accessed at <u>www.onsemi.com/site/pdf/Patent-Marking.pdf</u>. ON Semiconductor reserves the right to make changes without further notice to any products herein. ON Semiconductor makes no warranty, representation or guarantee regarding the suitability of its products for any particular purpose, nor does ON Semiconductor assume any liability arising out of the application or use of any product or circuit, and specifically disclaims any and all liability, including without limitation special, consequential or incidental damages. Buyer is responsible for its products and applications using ON Semiconductor products, including compliance with all laws, regulations and safety requirements or standards, regardless of any support or applications information provided by ON Semiconductor. "Typical" parameters which may be provided in ON Semiconductor date sheets and/or specifications can and do vary in different applications and actual performance may vary over time. All operating parameters, including "Typicals" must be validated for each customer application by customer's technical experts. ON Semiconductor does not convey any license under its patent rights nor the rights of others. ON Semiconductor products are not designed, intended, or authorized for use a a critical component in life support systems or any FDA Class 3 medical devices or medical devices with a same or similar classification in a foreign jurisdiction or any devices intended for implantation in the human body. Should Buyer purchase or use ON Semiconductor houteds for any such unintended or unauthorized application, Buyer shall indemnify and hold ON Semiconductor and its officers, employees, subsidiaries

PUBLICATION ORDERING INFORMATION

LITERATURE FULFILLMENT:

TECHNICAL SUPPORT

ON Semiconductor Website: www.onsemi.com

Email Requests to: orderlit@onsemi.com

North American Technical Support: Voice Mail: 1 800–282–9855 Toll Free USA/Canada Phone: 011 421 33 790 2910 Europe, Middle East and Africa Technical Support: Phone: 00421 33 790 2910 For additional information, please contact your local Sales Representative