MLV1206E3

Vishay BCcomponents

www.vishay.com



QUICK REFERENCE DATA			
PARAMETER	VALUE	UNIT	
Maximum continuous voltage			
DC	5.6 to 65.0	V	
AC	4.0 to 45.0	V	
Maximum clamping voltage at 1 A	22.0 to 135.0	V	
Capacitance range (at 1 kHz)	240 to 1500	pF	
Maximum energy (10/1000 μs)	0.5 to 1.1	J	
Maximum peak current (8/20 µs)	100 to 200	А	
Operating temperature range	-55 to 85	°C	
Weight	± 0.025	g	

FEATURES

SMD 1206 Multilayer Varistor

- Surface mount multilayer surge suppressor
- Inherent bidirectional clamping
- Excellent energy/volume ratio
- · Suitable for reflow soldering
- Material categorization: for definitions of compliance please see www.vishay.com/doc?99912

APPLICATIONS

Over-voltage and transient voltage protection:

- Data lines and I/O port protection
- Protection against ESD transients
- · On-board protection of IC's and transistors
- Modem protection
- LCD protection

DESCRIPTION

Size 1206 (M3216) multilayer chip varistor with NiSn terminations.

PACKAGING

Available in 8 mm embossed carrier tape, component pitch 4 mm on 180 mm reels containing 3000 pieces.

WODKING		BREAKDOWN	CLAMPING	MAX. PEAK	MAXIMUM		
WORKING VOLTAGE		VOLTAGE	VOLTAGE	CURRENT	ENERGY	CAPACITANCE	PART NUMBER
V _{RMS}	V _{DC}	V _b	Vc	I _p	Et	С	SAP
V	v	v	v	Α	J	pF	MLV1206E3
	< 50 µA	1 mA	1 A, 8/20 μs	8/20 μs	10/1000 µs	1 kHz	
4.0	5.6	7.0 to 10.0	22.0	150	1.0	3000	0403T
11.0	14.0	16.2 to 19.8	37.0	200	0.5	800	1103T
14.0	18.0	21.6 to 26.0	48.0	200	1.0	1300	1403T
20.0	26.0	31.0 to 38.0	62.0	200	1.0	900	2003T
25.0	30.0	37.0 to 46.0	73.0	200	1.0	550	2503T
30.0	38.0	42.3 to 51.7	88.0	200	1.1	500	3003T
35.0	45.0	50.4 to 61.6	95.0	180	0.8	550	3503T
40.0	56.0	61.0 to 77.0	120.0	180	1.0	380	4003T
45.0	65.0	73.8 to 90.2	135.0	100	0.6	240	4503T

Notes

Sinusoidal voltage assumed as normal operating condition.

If a non-sinusoidal voltage is present, the crest voltage x 0.707 should be used for type selection.

Breakdown voltage at a current of 1 mA, measured according to 4.5 of IEC 61051-1.

Parts are not recommended for automotive applications.

Revision: 30-Apr-15

ARE SUBJECT TO SPECIFIC DISCLAIMERS, SET FORTH AT www.vishav.com/doc?91000





COMPLIANT

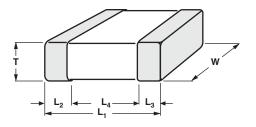
HALOGEN

FREE



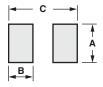
Vishay BCcomponents

DIIMENSIONS in millimeters



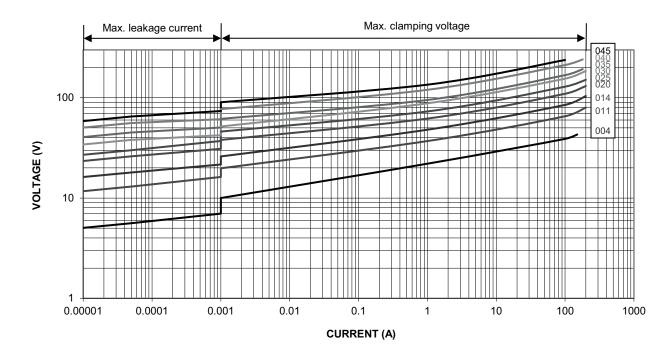
L ₁	W	т	L_2 and L_3
3.2 ± 0.2	1.6 ± 0.2	1.8 max.	0.71 max.

RECOMMENDED FOOTPRINT in millimeters



Α	В	С
1.8	1.2	3.9

V/I CHARACTERISTICS





Vishay

Disclaimer

ALL PRODUCT, PRODUCT SPECIFICATIONS AND DATA ARE SUBJECT TO CHANGE WITHOUT NOTICE TO IMPROVE RELIABILITY, FUNCTION OR DESIGN OR OTHERWISE.

Vishay Intertechnology, Inc., its affiliates, agents, and employees, and all persons acting on its or their behalf (collectively, "Vishay"), disclaim any and all liability for any errors, inaccuracies or incompleteness contained in any datasheet or in any other disclosure relating to any product.

Vishay makes no warranty, representation or guarantee regarding the suitability of the products for any particular purpose or the continuing production of any product. To the maximum extent permitted by applicable law, Vishay disclaims (i) any and all liability arising out of the application or use of any product, (ii) any and all liability, including without limitation special, consequential or incidental damages, and (iii) any and all implied warranties, including warranties of fitness for particular purpose, non-infringement and merchantability.

Statements regarding the suitability of products for certain types of applications are based on Vishay's knowledge of typical requirements that are often placed on Vishay products in generic applications. Such statements are not binding statements about the suitability of products for a particular application. It is the customer's responsibility to validate that a particular product with the properties described in the product specification is suitable for use in a particular application. Parameters provided in datasheets and / or specifications may vary in different applications and performance may vary over time. All operating parameters, including typical parameters, must be validated for each customer application by the customer's technical experts. Product specifications do not expand or otherwise modify Vishay's terms and conditions of purchase, including but not limited to the warranty expressed therein.

Except as expressly indicated in writing, Vishay products are not designed for use in medical, life-saving, or life-sustaining applications or for any other application in which the failure of the Vishay product could result in personal injury or death. Customers using or selling Vishay products not expressly indicated for use in such applications do so at their own risk. Please contact authorized Vishay personnel to obtain written terms and conditions regarding products designed for such applications.

No license, express or implied, by estoppel or otherwise, to any intellectual property rights is granted by this document or by any conduct of Vishay. Product names and markings noted herein may be trademarks of their respective owners.