

SEA & LAND ELECTRONIC CORP.

WWW.SEALAND-PPTC.COM

ALPHA-TOP TECHNOLOGY CORP.

WWW.ALPHA-TOP.COM

# **APPROVAL SHEET**

MODEL NO.:	SMD0805-050-13.2V
CUSTOMER:	
CUSTOMER'S APPR	ROVAL:
AUTHORIZED SIGN	ATURE/STAMP:
DATE	

MANUFACTURER:

HEAD OFFICE:

13F.,No.120-10,Sec.3,Zhongshan Rd.,Zhonghe Dist.,New Taipei City 23544,Taiwan

Tel: 886-2-8221-2567 Fax:882-2-2225-7268

 $\hbox{E-mail:service@chipfast.com.tw}\\$ 

China Branch:

31 Chang-Xin-Zon Road,Gao-Ling Industrial Zone,Chiu-chang Town, Huey Yang Distric,Huey Zhou City,Guang Dong516221,CHINA

Tel: 86-752-3562001 Fax:86-752-3558696 E-mail:service@atpptc.com

Submitted by: Chung Cheng Approved by: YC Lin DATE: 10-Apr-13

SEA & LAND ELECTRONIC CORP.



# SMD0805-050-13.2V

#### Features

- Surface Mount Devices
- Lead free device
- Size 2.0\*1.2 mm / 0.08\*0.05 inch
- Surface Mount packaging for automated assembly

#### Applications

Almost anywhere there is a low voltage power supply, up to 15V and a load to be protected, including:

- Computer mother board, Modem. USB hub
- PDAs & Charger, Analog & digital line card
- Digital cameras, Disk drivers, CD-ROMs,

Alpha-Top (Sea & Land Alliance)

#### **Performance Specification**

							Maxi	mum	Pacie	Resistance		
Model	Marking	$V_{max}$	I <sub>max</sub>	I <sub>hold</sub>	$I_{trip}$	$P_d$	Time To Trip		Resistance		Agency Approval	
Model	Marking			@25°C	@25°C	Тур.	Current	Time	$Ri_{min}$	R1max	UL	TUV
		(Vdc)	(A)	(A)	(A)	(W)	(A)	(Sec)	$(\Omega)$	$(\Omega)$	UL	100
SMD0805-050-13.2V	5	13.2	100	0.50	1.00	0.5	8.0	0.10	0.150	0.850		

**Ihold** = Hold Current. Maximum current device will not trip in 25°C still air.

Itrip = Trip Current. Minimum current at which the device will always trip in 25°C still air.

**Vmax** = Maximum operating voltage device can withstand without damage at rated current (Imax).

Imax = Maximum fault current device can withstand without damage at rated voltage (Vmax).

Pd = Power dissipation when device is in the tripped state in 25°C still air environment at rated voltage.

Rimin/max = Minimum/Maximum device resistance prior to tripping at 25°C.

R1<sub>max</sub> = Maximum device resistance is measured one hour post reflow.

CAUTION: Operation beyond the specified ratings may result in damage and possible arcing and flame.

# **Environmental Specifications**

Test	Conditions	Resistance change					
Passive aging	+85°C, 1000 hrs.	±5% typical					
Humidity aging	+85°C, 85% R.H., 168 hours	±5% typical					
Thermal shock	+85°C to -40°C, 20 times	±33% typical					
Resistance to solvent	MIL-STD-202,Method 215	No change					
Vibration MIL-STD-202, Method 201 No change							
Ambient operating conditions: - 40 °C to +85 °C							
Maximum surface temperature of the device in the tripped state is 125 °C							

**UL** pending Agency Approvals :

Regulation/Standard: 2002/95/EC

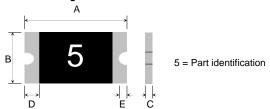
i <sub>hold</sub> versus remperature											
Model		Maximum ambient operating temperature $(T_{\text{mao}})$ vs. hold current $(I_{\text{hold}})$									
Model	-40°C	-20°C	0°C	25°C	40°C	50°C	60°C	70°C	85°C		
SMD0805-050-13.2V	0.68	0.62	0.55	0.50	0.40	0.37	0.33	0.29	0.23		

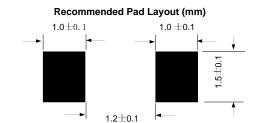
EN14582

# Construction And Dimension (Unit:mm)

Model		A	В		С		D	E
Wodel	Min.	Max.	Min.	Max.	Min.	Max.	Min.	Min.
SMD0805-050-13.2V	2.00	2.20	1.20	1.50	0.30	0.60	0.20	0.10

# **Dimensions & Marking**





#### **Termination Pad Characteristics**

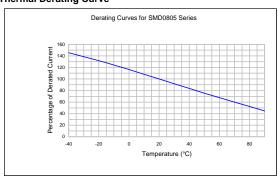
Terminal pad materials: Tin-plated Nickel-Copper

Meets EIA specification RS186-9E and ANSI/J-STD-002 Category 3. Terminal pad solderability:

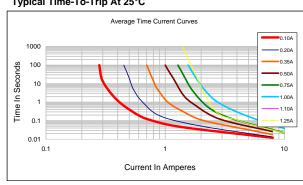
#### Rework

Use standard industry practices, the removal device must be replaced with a fresh one.

# **Thermal Derating Curve**



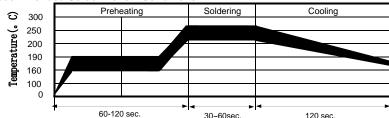
### Typical Time-To-Trip At 25°C



# WARNING:

- · Use PPTC beyond the maximum ratings or improper use may result in device damage and possible electrical arcing and flame.
- PPTC are intended for protection against occasional over current or over temperature fault conditions and should not be used when repeated fault conditions or prolonged trip events are anticipated.
- Device performance can be impacted negatively if devices are handled in a manner inconsistent with recommended electronic, thermal, and mechanical procedures for electronic components.
- · Use PPTC with a large inductance in circuit will generate a circuit voltage (L di/dt) above the rated voltage of the PPTC.
- Avoid impact PPTC device its thermal expansion like placed under pressure or installed in limited space.
  Contamination of the PPTC material with certain silicon based oils or some aggressive solvents can adversely impact the performance of the devices. PPTC SMD can be cleaned by standard
- Requests that customers comply with our recommended solder pad layouts and recommended reflow profile. Improper board layouts or reflow profile could negatively impact solderability performance of our devices.

# **Recommended Solder Reflow Conditions**

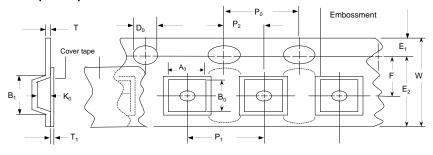


- $\bullet$  Recommended reflow methods  $\div$  IR, vapor phase oven, hot air oven.
- Devices are not designed to be wave soldered to the bottom side of the board.
- · Recommended maximum paste thickness is 0.25 mm (0.010 inch).
- Devices can be cleaned using standard method and solvents.
- Note: If reflow temperatures exceed the recommended profile, devices may not meet the performance requirements.

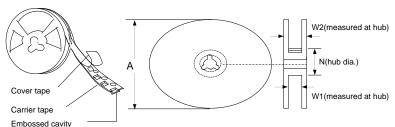
# Tape And Reel Specifications (mm)

Governing Specifications	EIA 481-1
W	$8.0 \pm 0.3$
P0	4.0 ± 0.10
P1	4.0 ± 0.10
P2	$2.0 \pm 0.05$
A0	1.45 ± 0.10
B0	2.30 ± 0.10
B1max.	4.35
D0	1.55 + 0.1, -0
F	$3.5 \pm 0.05$
E1	1.75 ± 0.10
E2min.	6.25
T	0.25
T1max.	0.1
K0	$0.74 \pm 0.1$
Leader min.	390
Trailer min.	160
Reel Dimensions	
A max.	178
N min.	60
W1	$9.0 \pm 0.5$
W2	12.0 ± 0.05

# **EIA Tape Component Dimensions**



#### **EIA Reel Dimensions**



# Storage And Handling

- Storage conditions : 40°C max, 70% R.H.
- Devices may not meet specified performance if storage conditions are exceeded.

Order Information Packaging

SMD0805	'050	-13.2V	Tape & Reel Quantity
Product name	Hold	Max	
Size 2012 mm / 0805 inch	Current	Voltage	5,000 pcs/reel
SMD: surface mount device	0.50A		

Tape & reel packaging per EIA481-1

**Labeling Information** 

