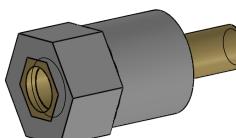
## **APPROVED - UNCONTROLLED**

BODY MATERIAL : NYLON 6 BODY MATERIAL COLOUR : WHITE

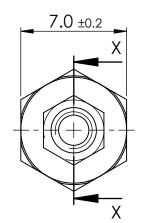
INSERT & STUD MATERIAL FINISH : NICKEL PLATING

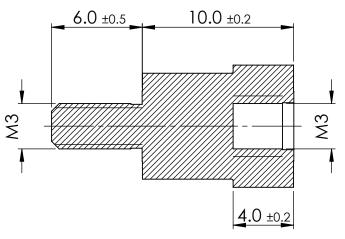
## NOTE





## UNLESS OTHERWISE STATED DO NOT SCALE ALL DIMENSIONS IN mm LINEAR TOLERANCE THIRD ANGLE PRO JECTION SIZE (0) (0.0) (0.00) $\pm 0.5 \pm 0.15 \pm 0.10$ 0-10mm ±0.5 ±0.20 ±0.15 >10-30 >30-50 $\pm 0.5 \pm 0.30 \pm 0.20$ >50-100 ±0.8 ±0.50 ±0.25 ANGULAR TOLERANCE ±0.5 DEGREES >100-200 ±1.5 ±0.80 ±0.40 UNSPECIFIED RADII 0.25mm >200-300 ±2.0 ±1.20 ±0.80 DRAFT ANGLE 0.5 DEGREES >300-500 ±3.0 ±2.00 ±1.00 DIMENSIONS IN BRACKETS [ ] ARE ±5.0 ±3.00 ±1.50 >500 IN INCHES FOR REFERENCE ONLY CREATE DATE: 07/12/2020 ORG. SCALE: 4:1 MATERIAL: SEE NOTES Project: 4008980-1 Part ID: 129829 TITLE: MALE TO FEMALE STANDOFE SHEET DWG. No. 1 of 1 MTNSP-M3-10-2 ISSUE





**SECTION X-X** 



© 2013 Essentra Components. All rights reserved. Registered in England, Company No. 547495. Registered Office: Avebury House, 201-249 Avebury Boulevard, Milton Keynes, MK9 1AU

Condition of Sale can be found on our website: essentra.com.

Essentra Components does not warrant that the files will be error free and may create new versions ("Upgrades") at any time, which may correct such errors. Essentra Components has no obligation to notify you of such upgrades. Any upgraded file will be published to the website, when it becomes available.

You are not permitted to load any of the files on to a network server for the purposes of distribution to one or more other computer(s) on that network or to effect such distribution. Essentra Components shall not be liable for any loss or damage whatsoever or however caused, arising directly or indirectly from the use of the files.