

# specification

#### SHEET FOR APPROVAL

Part Name:	YX9650S		
Туре:	Magnetic Sounder		
Customer Name	<b>)</b> :		
Number of the E	Edition:		



	Approved by	Checked by	Issued by
Signature			
Date			

Mob:+8615952695023 Mail: anna@xhyxdz.com

Web: www.xhyxdz.com



## **Magnetic Sounder**

## **YX9650S**

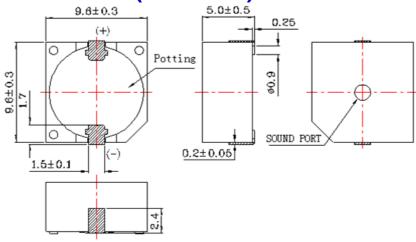


#### **Electrical Characteristics**

Model No.		YX9650S	
Rated Voltage		5	
Operating Voltage	Vo-p	4~7	
Rated Current	mA	30	
Min. Sound Output at 10cm		≥80	
Resonant Frequency		$2700 \pm 300$	
Operating Temperature	°C	-30~+70	
Storage Temperature	°C	-40~+85	
Dimension	mm	8.5×8.5×4	
Weight(MAX)	gram	1.5	
Housing Material		LCP(Black)	
Lead Pin Material		Red Copper (DSn)	
Environmental Protection Regulation		RoHS	
Storage life	month	6 months preservation at room temp.	

## **Dimensions: (Unit: mm)**

Tol: ± 0.3 Unit: mm



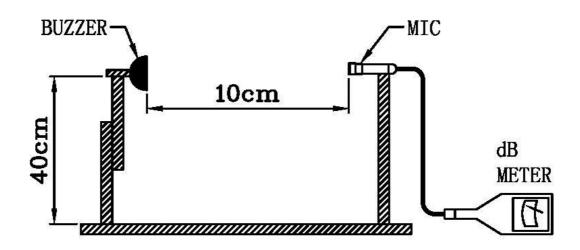
## **A:TESTING METHOD**

#### **Standard Measurement:**

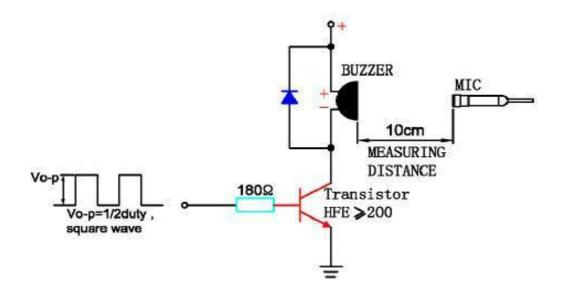
Temperature:25±2°C Humidity:60%-70%

#### **Acoustic Characteristics:**

The oscillation frequency, current consumption and sound pressure are measured by the measuring instruments shown below



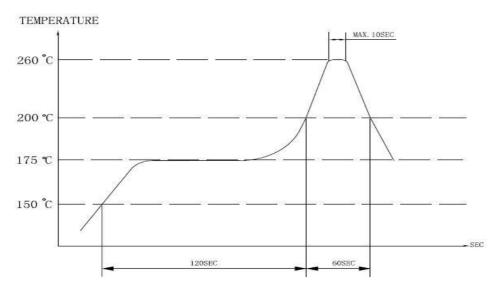
In the measuring test, buzzer is placed as follows:



#### **B: SOLDERING CONDITION**

(1)Recommendable reflow soldering condition is as follows (Reflow soldering is twice)

**Note**: It is requested that reflow soldering should be executed after heat of product goes down to normal.



Heat resistant line Used when heat resistant reliability test is performed

(2)Manual soldering

Manual soldering temperature 350°C within 5 sec

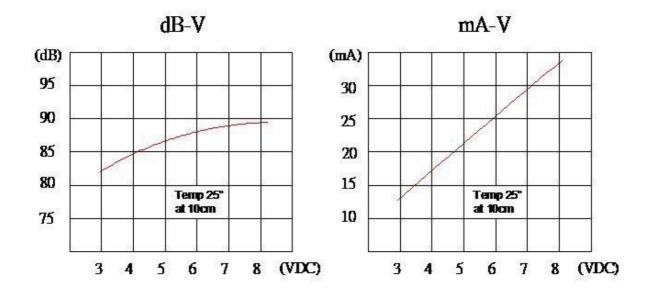
#### C. MECHANICAL CHARACTERISTICS

NO.	item	Test Condition	Evaluation standard		
1	Solder ability	Lead terminals are immersed in rosin for 5 seconds and then immersed in solder bath of +270±5 for 3±1 seconds.	90% min. lead terminals shall be wet with solder. (Except the edge of terminal)		
2		Lead terminal are immersed up to 1.5mm from sounder's body in solder bath of +300±5 for 3±0.5 seconds or +260±5 for 10±1 seconds	No interference in operation		
3	Terminal Mechanical Strength	The force 10 seconds of 9.8N (1.0kg) is applied to each terminal in axial direction.	No damage and cutting off		
4	Vibration	Buzzer shall be measured after being applied vibration of amplitude of 0.75mm with 10 to 55hz band of vibration frequency to each of 3per-pendicular directions for 0.5 hours.	The value of oscillation frequency/ current consumption should be in 10% compared with		
5	Drop test  The part only shall be dropped from a height of 70cm onto a 10mm thick wooden board 3 times in 3 axes (X.Y.Z). (a total of 9 times).		initial ones .The SPL should be in ± 10dB compared with initial on		

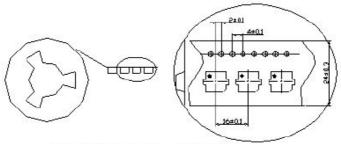
## **D. ENVIRONMENT TEST**

NO.	item	Test Condition			Evaluation standard		
1	High temp. test	After being placed in a chamber at +80 for 96 hours					
2	Low temp. test	After being placed in a chamber with -30 for 96 hours				Being placed for 4 hours at +25, buzzer shall be	
3	Humidity test	After being placed in a chamber at +40 and 90 5% relative humidity for 96 hours				measured. The value of oscillation frequency/ current consumption should be in ±	
	Temp. cycle test	The pa	art shall be s	ubjected to	5 cycles. O	ne cycle shall be c	onsist 10%
4		of:	f: +80±2°C			compared with initial	
				+25±5°C	30min	in +25±5°C	95.755.71907557.70
		-30±5°C	10min		10min	SPL should be in ±10dB compared with initial one.	
			30min				compared with initial one.
			1 Cycle 5 Cycles				
							a

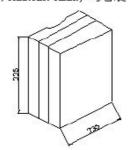
## **F.FREQUENCY RESPONSE:**



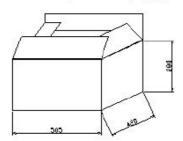
## **G. PACKING FORMAT (UNIT: mm)**



750PCS/CARRUER REEK; 每卷装750只



5ROLL CARRIER REEL/INNER BOX;5卷放一小包装



7500PCS/CTN 每箱放7500只

#### Yue Xin Electronics Co., Ltd.

Add: People Industrial Park Chenbao Town Xinghua City Jiangsu province China Tel: +86 0523 83722059 Fax:+86 0523 83722259

Mob: +8615952695023 Mail: anna@xhyxdz.com

Web: www.xhyxdz.com