

7F95H9?'A]WfcYYWfcb]Wg

## 9 G8 'Dfch/Wf]cb'8 ]cXY']b'DFN1006

#### : YUhi fYg

- 320Watts peak pulse power (tp = 8/20us)
- DFN1006 package
- Bidirectional configurations
- Solid-state silicon-avalanche technology
- Low clamping voltage
- Low leakage current
- Medium capacitance (CJ=25pF typ.)
- Protection one data/power line to: IEC 61000-4-2 ±30kV contact ±30kV air IEC 61000-4-4 (EFT) 40A (5/50ns) IEC 61000-4-5 (Lightning) 10A (8/20µs)





#### AYW Ub]WU'8 UHJ

- **7 UgY.**ÁDFN1006ÁÇ |æ cækÁ, æ&\ æ\* ^ Dǽ\ Š^æåÁ;^^LÁÜ[ PÙÁ&[ { ] |ææ) c; Halogen free
- A c`X]b[ '7 ca dci bX': `Ua a UV]`]lmiFUh]b[. WŠÁI ÁXËE
- HYfa]bUg.ÁPâ®Ár{]^!æc`!^Á![|å^!ā]\*Á``æbæ)c^^åkÁ Ĝ`€ »ÔEF€Á^&BÄæcÁr!{ā]æ†

#### **Applications**

- Cellular Handsets & Accessories
- Personal Digital Assistants (PDAs)
- Notebooks & Handhelds
- Portable Instrumentation

### 5 Vgc`ihY`AUI]aia FUh]b[g

 $\ddot{U} = \ddot{A} \cdot \dot{A} \cdot$ 

Parameter	Symbol	Value	Unit
Peak Pulse Power (T <sub>P</sub> =8/20μS)	P <sub>PP</sub>	320	W
ESD contact/air discharge (IEC-61000-4-2)	V <sub>ESD</sub>	30/30	kV
Peak Pulse Current ( t₂ = 8/20µS )	I <sub>PP</sub>	10	Α
Junction Temperature	TJ	-55 to +125	$^{\circ}$
Storage temperature	T <sub>STG</sub>	-55 to +150	${\mathbb C}$

# **Electrical Characteristics**

(T<sub>A</sub> = 25 °C unless otherwise specified)

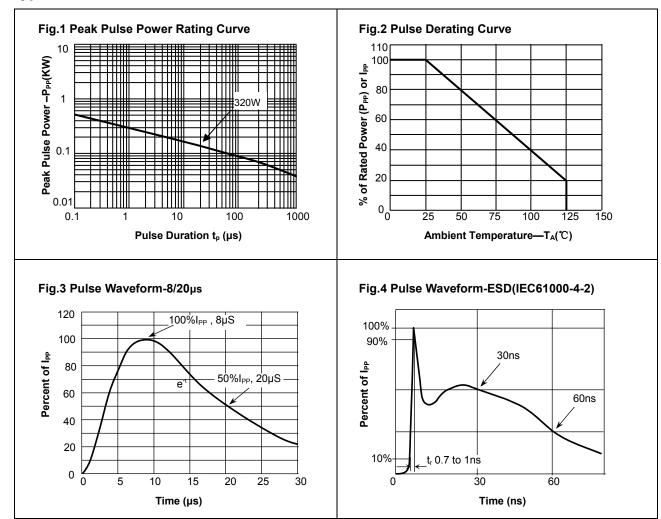
Parameter	Symbol	Condition	Min	Тур	Max	Unit
Reverse stand-off Voltage	$V_{RWM}$				15.0	V
Reverse Breakdown Voltage	$V_{BR}$	I <sub>T</sub> =1mA	16.7			V
Reverse Leakage Current	I <sub>R</sub>	V <sub>R</sub> =15V			0.5	uA
Clamping Voltage (IEC 61000-4-5)	V <sub>C</sub>	I <sub>PP</sub> =10A			32	V
Junction Capacitance	СЈ	V <sub>R</sub> =0V, f=1MHz		25		pF

Rev. 1.0 www.crea-tek.com

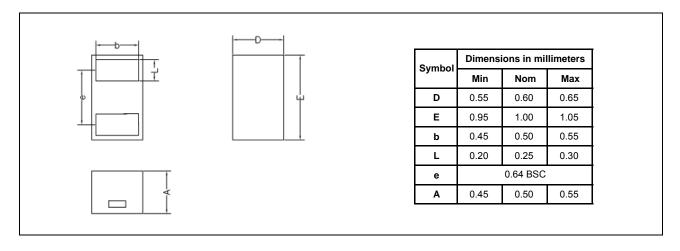


#### **CREATEK Microelectronics**

# Typical Characteristics ( $T_{amb} = 25 \, ^{\circ}\text{C}$ unless otherwise specified)



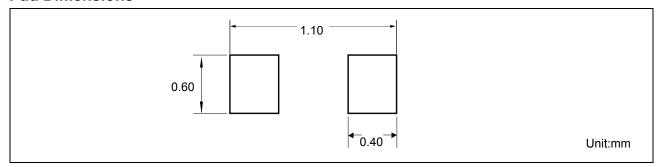
### **Package Dimensions**



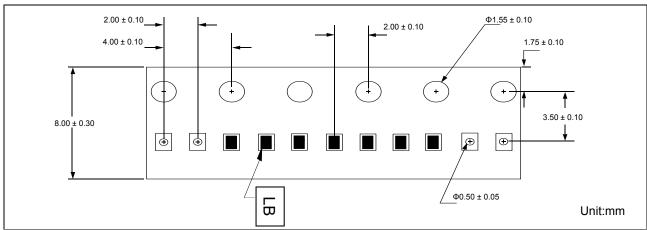


#### **CREATEK Microelectronics**

#### **Pad Dimensions**



## **Tape and Reel Specification**



### Marking



## **Ordering information**

Order code	Package	Packaging option	Base quantity	Packaging specification
CESD1006NC15VB	DFN1006	Tape and reel	10000pcs / reel	EIA STD RS-481

### **Revision history**

Date	Revision	Changes
23-May-2016	1.0	Initial release

Rev. 1.0 www.crea-tek.com





#### **CREATEK Microelectronics**

#### **CAUTION / WARNING**

Information in this document is believed to be accurate and reliable. However, CREATEK does not give any representations or warranties, expressed or implied, as to the accuracy or completeness of such information and shall have no liability for the consequences of use of such information.

Users should independently evaluate the suitability of and test each product selected for their own applications, and CREATEK assumes no liability whatsoever relating to the choice, selection or use of the CREATEK products and services described herein.

CREATEK reserves the right to change or update, without notice, any information contained in this publication; to change, without notice, the design, construction, processing, or specification of any product; and to discontinue or limit production or distribution of any product.

Information in this document supersedes and replaces all information previously supplied.

Products are not designed, authorized or warranted to be suitable for use in medical, military, aircraft, space or life support equipment, nor in applications where failure or malfunction of an CREATEK product can reasonably be expected to result in personal injury, death or severe property or environmental damage. CREATEK accepts no liability for inclusion and/or use of CREATEK products in such equipment or applications and therefore such inclusion and/or use is at the customer's own risk.

This document as well as the item(s) described herein may be subject to export control regulations. Export might require a prior authorization from national authorities.

Resale of CREATEK products with provisions different from the statements and/or technical features set forth in this document shall immediately void any warranty granted by CREATEK for the CREATEK product or service described herein and shall not create or extend in any manner whatsoever, any liability of CREATEK.

CREATEK expressly disclaims all implied warranties regarding the information contained herein, including, but not limited to, any implied warranties of merchantability or fitness for a particular purpose. CREATEK only obligations are those in the CREATEK Standard Terms and Conditions of Sale and in no case will CREATEK be liable for any incidental, indirect, or consequential damages arising from the sale, resale, use, or misuse of its products.

Specifications are subject to change without notice

© Copyright 2009, CREATEK Microelectronics

CREATEK® is a registered trademark of CREATEK Microelectronics

All rights reserved