

Features

- Low Current Leakage
- · Small Outline Surface Mount Package
- · Halogen Free Available Upon Request By Adding Suffix "-HF"
- Moisture Sensitivity Level 1
- · Epoxy Meets UL 94 V-0 Flammability Rating
- Lead Free Finish/RoHS Compliant ("P" Suffix Designates RoHS Compliant. See Ordering Information)

Maximum Ratings

- Operating Junction Temperature Range: -55°C to +150°C
- Storage Temperature Range: -55°C to +150°C
- Thermal Resistance:357°C/WJunction to Ambient

MCC Part Number	Device Marking	Peak Reverse Voltage V _{RM}		Reverse Voltage V _R
MMBD914	5D	100V		75V
Average Rectified Output Current	I _o	150mA	Resisti	ve Load f > 50Hz
Peak Forward Surge Current	I _{FSM}	1.0A	t=1s,Non-Repetitive	
Power Dissipation	P _{TOT}	350mW		

Electrical Characteristics @ 25°C Unless Otherwise Specified

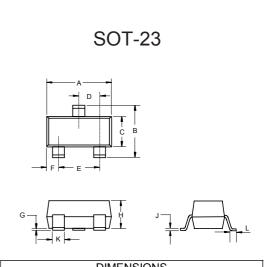
Maximum Forward Voltage	V _F	0.855V	I _{FM} =10mA,T _j =25°C *
Maximum DC Reverse Current At Rated DC Blocking Voltage	I _R	25nA	V _R =20V,T _j =25°C
Typical Junction Capacitance	CJ	2pF	V _R =0.0V,f=1.0MHz
Reverse Recovery Time	T _{rr}	4.0ns	$I_F=10$ mA, $V_R=6$ V, $R_L=100\Omega$

^{*}Pulse test: Pulse width 300 μ sec, Duty cycle 2%

Internal Structure

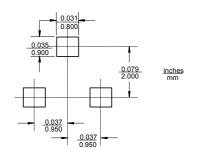


350mW 100 Volt Silicon Epitaxial Diode



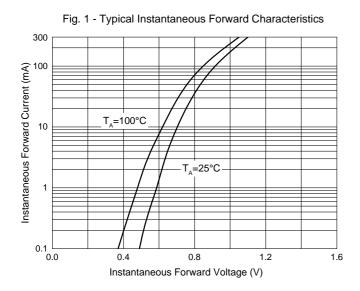
DIMENSIONS					
DIM	INCHES		MM		NOTE
	MIN	MAX	MIN	MAX	NOIL
Α	0.110	0.120	2.80	3.04	
В	0.083	0.104	2.10	2.64	
С	0.047	0.055	1.20	1.40	
D	0.034	0.041	0.85	1.05	
Е	0.067	0.083	1.70	2.10	
F	0.018	0.024	0.45	0.60	
G	0.0004	0.006	0.01	0.15	
Н	0.035	0.043	0.90	1.10	
J	0.003	0.007	0.08	0.18	
K	0.014	0.020	0.35	0.51	
L	0.007	0.020	0.20	0.50	

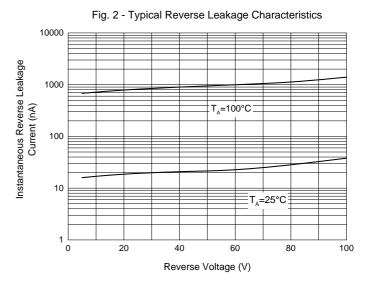
Suggested Solder Pad Layout

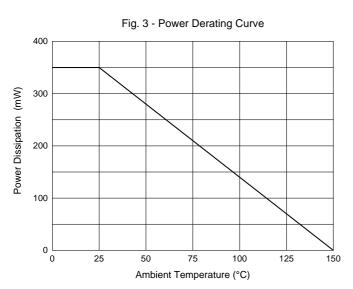




Curve Characteristics









Ordering Information

Device	Packing	
Part Number-TP	Tape&Reel: 3Kpcs/Reel	

Note: Adding "-HF" Suffix For Halogen Free, eg. Part Number-TP-HF

IMPORTANT NOTICE

Micro Commercial Components Corp. reserves the right to make changes without further notice to any product herein to make corrections, modifications, enhancements, improvements, or other changes. **Micro Commercial Components Corp**. does not assume any liability arising out of the application or use of any product described herein; neither does it convey any license under its patent rights, nor the rights of others. The user of products in such applications shall assume all risks of such use and will agree to hold **Micro Commercial Components Corp**, and all the companies whose products are represented on our website, harmless against all damages.

LIFE SUPPORT

MCC's products are not authorized for use as critical components in life support devices or systems without the express written approval of Micro Commercial Components Corporation.

CUSTOMER AWARENESS

Counterfeiting of semiconductor parts is a growing problem in the industry. Micro Commercial Components (MCC) is taking strong measures to protect ourselves and our customers from the proliferation of counterfeit parts. MCC strongly encourages customers to purchase MCC parts either directly from MCC or from Authorized MCC Distributors who are listed by country on our web page cited below. Products customers buy either from MCC directly or from Authorized MCC Distributors are genuine parts, have full traceability, meet MCC's quality standards for handling and storage. MCC will not provide any warranty coverage or other assistance for parts bought from Unauthorized Sources. MCC is committed to combat this global problem and encourage our customers to do their part in stopping this practice by buying direct or from authorized distributors.