

Features

- Lead Free Finish/RoHS Compliant (Note1) ("P"Suffix Designates Compliant. See Ordering Information)
- Halogen Free Available Upon Request By Adding Suffix "-HF"
- Epoxy Meets UL 94 V-0 Flammability Rating
- Moisture Sensitivity Level 1
- Ideal For Automated Placement
- High Surge Current Capability

Maximum Ratings

- Operating Junction Temperature Range: -55°C to +150°C
- Storage Temperature Range: -55°C to +150°C
- Typical Thermal Resistance(Note 3): 5°C/W Junction to Case
- Typical Thermal Resistance(Note 3): 10°C/W Junction to Lead
- Typical Thermal Resistance(Note 3): 55°C/W Junction to Ambient

MCC Part Number	Device Marking	Maximum Recurrent Peak Reverse Voltage	Maximum RMS Voltage	Maximum DC Blocking Voltage
TBL6005	TBL6005	50V	35V	50V
TBL601	TBL601	100V	70V	100V
TBL602	TBL602	200V	140V	200V
TBL604	TBL604	400V	280V	400V
TBL606	TBL606	600V	420V	600V
TBL608	TBL608	800V	560V	800V
TBL610	TBL610	1000V	700V	1000V

Electrical Characteristics @ 25°C Unless Otherwise Specified

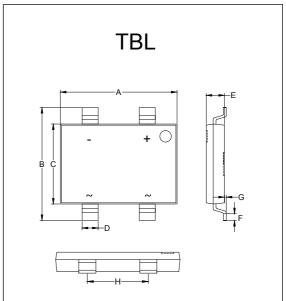
Average Forward Current	I _{F(AV)}	6.0A	T _C = 80°C
Peak Forward Surge Current	I _{FSM}	150A	8.3ms, Half Sine
Maximum Forward Voltage Drop Per Element	V _F	0.95V	I _{FM} = 3.0A; T _J = 25°C (Note 3)
Maximum DC Reverse Current at Rated DC Blocking Voltage	I _R	5μΑ	T _J = 25°C
Rating for Fusing	I ² t	93.4A ² S	t<8.3ms

Note: 1. High Temperature Solder Exemption Applied, See EU Directive Annex Notes 7a.

2.Thermal Resistance Mounted on P.C.B with 30mm*15mm.*1.6mm

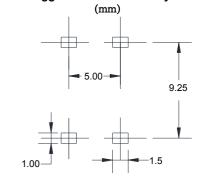
3. Pulse Test: Pulse Width 300usec, Duty Cycle 1%

6 Amp GLASS PASSIVATED BRIDGE RECTIFIERS 50 to 1000 Volts



DIMENSIONS						
DIM	INCHES		MM		NOTE	
	MIN	MAX	MIN	MAX	NOTE	
Α	0.394	0.409	10.00	10.40		
В	0.382	0.398	9.70	10.10		
С	0.268	0.283	6.80	7.20		
D	0.051	0.059	1.30	1.50		
E	0.055	0.071	1.40	1.80		
F	0.020	0.043	0.50	1.10		
G	0.000	0.006	0.00	0.15		
Н	0.193	0.201	4.90	5.10		

Suggested Solder Pad Layout





Curve Characteristics

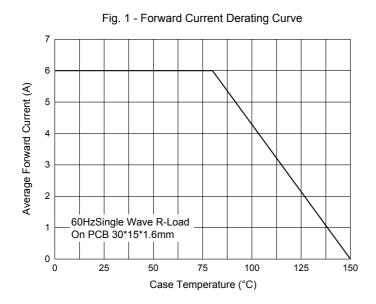


Fig. 3 - Typical Instantaneous Forward Characteristics

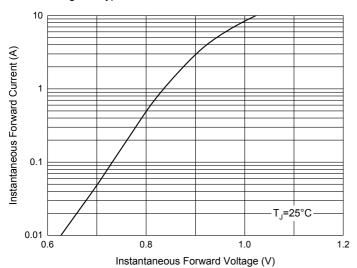


Fig. 2 - Maximum Non-Repetitive Peak Forward Surge

Current

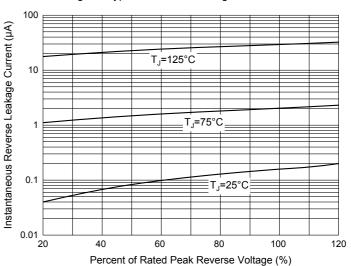
150

8.3 ms Single Half Sine-Wave

1 10 100

Number of Cycles at 60 Hz

Fig. 4 - Typical Reverse Leakage Characteristics





Ordering Information

Device	Packing	
Part Number-TP	Tape&Reel:1.8Kpcs/Reel	

Note: Adding "-HF" Suffix For Halogen Free, eg. Part Number-TP-HF

IMPORTANT NOTICE

Micro Commercial Components Corp. reserves the right to make changes without further notice to any product herein to make corrections, modifications, enhancements, improvements, or other changes. **Micro Commercial Components Corp**. does not assume any liability arising out of the application or use of any product described herein; neither does it convey any license under its patent rights, nor the rights of others. The user of products in such applications shall assume all risks of such use and will agree to hold **Micro Commercial Components Corp**, and all the companies whose products are represented on our website, harmless against all damages.

LIFE SUPPORT

MCC's products are not authorized for use as critical components in life support devices or systems without the express written approval of Micro Commercial Components Corporation.

CUSTOMER AWARENESS

Counterfeiting of semiconductor parts is a growing problem in the industry. Micro Commercial Components (MCC) is taking strong measures to protect ourselves and our customers from the proliferation of counterfeit parts. MCC strongly encourages customers to purchase MCC parts either directly from MCC or from Authorized MCC Distributors who are listed by country on our web page cited below. Products customers buy either from MCC directly or from Authorized MCC Distributors are genuine parts, have full traceability, meet MCC's quality standards for handling and storage. MCC will not provide any warranty coverage or other assistance for parts bought from Unauthorized Sources. MCC is committed to combat this global problem and encourage our customers to do their part in stopping this practice by buying direct or from authorized distributors.

Rev.3-2-02272019 3/3 MCCSEMI.COM