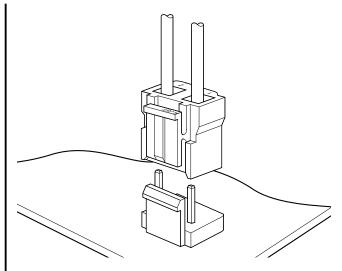


VA CONNECTOR

7.92 mm pitch/Disconnectable Crimp style connectors



This 7.92 mm pitch large current carrying capacity connector is used with primary power supply circuits and various other circuits requiring large currents.

It features an anti-misinsertion construction and a reliable locking mechanism to ensure maximum safety.

- Box contact
- Secure contact and mounting
- Compact connector with a large capacity

Specifications —

- Current rating: 7 A AC/DC (AWG #18)
- Voltage rating: 250 V AC/DC
- Temperature range: -25°C to +85°C

(including temperature rise in applying

electrical current)

• Contact resistance: Initial value/ $10m\Omega$ max.

After environmental tests/ $20m\Omega$ max.

- Insulation resistance: 1,000 M Ω min.
- Withstanding voltage: 1,200 VAC/minute
- Applicable wire: AWG #20 to #18
- Applicable PC board thickness: 1.6 mm
- * In using the products, refer to "Handling Precautions for Terminals and Connectors" described on our website (Technical documents of Product information page).
- * RoHS2 compliance
- * Dimensional unit: mm
- * Contact JST for details.

Standards -

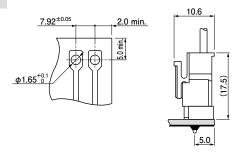
Recognized E60389

⊕ Certified LR20812

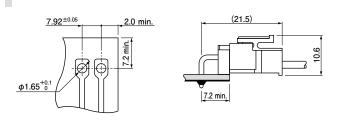
▲ R75122

PC board layout and Assembly layout

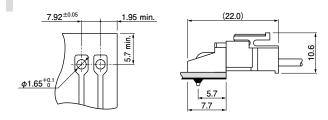
Top entry type



Side entry type



Side entry type with PCB stabilizer

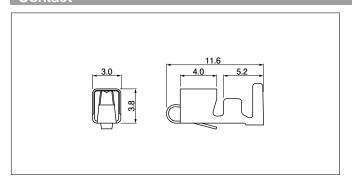


Note: 1. The above figure is the figure viewed from soldering side.

Hole dimensions differ according to the type of PC board and piercing method. The dimensions above should serve as a guideline. Contact JST for details.

VA CONNECTOR

Contact



Model No.	Applicable wire		Insulation O.D.	Q'tv/reel	
woder No.	mm²	AWG #	(mm)	Q ty/reer	
SVA-41T-P1.1	0.5~0.83	20~18	1.9~3.7	3,500	

Material and Finish

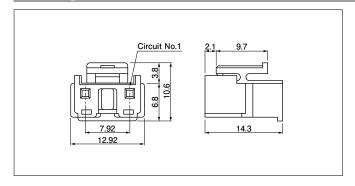
Phosphor bronze, tin-plated (reflow treatment)

RoHS2 compliance

	Crimping	Applicator			
Contact	machine	Crimp applicator	Dies	Crimp applicator with dies	
SVA-41T-P1.1	AP-K2N	MKS-L	MK/SVA-41-11	APLMK SVA41-11	

Note: Contact JST for fully automatic crimping applicator.

Housing



No. of circuits	Model No.	Q'ty/bag				
2	2 VAR-2					
Material and Finish						

PA 6, UL94V-0, natural (white)

RoHS2 compliance

<For reference> As the color identification,

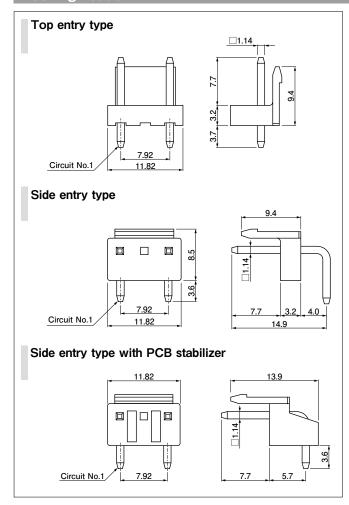
the following alphabet shall be put in the underlined part. For availability, delivery and minimum order quantity, contact JST.

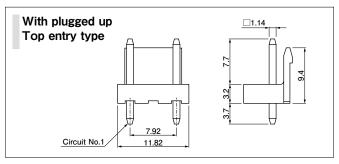
ex. VAR-2-oo

(blank)...natural (white)

K...black R...red E...blue Y...yellow M...green N...brown

Locking header





	No. of circuits	Model No.	Q'ty/box
Top entry type	2	B2P3-VH	1,000
Side entry type	2	B2P3S-VH	500
Side entry type with PCB stabilizer	2	S2P3-VH	500

With plugged up

	No. of circuits	Model No.	Q'ty/box
Top entry type	2	*B2P-VA	1,000

Material and Finish

Post: Brass, copper-undercoated, tin-plated (reflow treatment) Wafer: PA 66, UL94V-0, natural (white)

RoHS2 compliance This product displays (LF)(SN) on a label. Note: *Marked products are not CSA/ $T\ddot{U}V$ approved.

<For reference> As the color identification,

the following alphabet shall be put in the underlined part. For availability, delivery and minimum order quantity, contact JST.

ex. B2P3(S)-VH-<u>oo</u>

(blank)...natural (white)

BK...black R...red BL...blue Y...yellow M...green N...brown O...orange PK...pink P...purple H...gray

ex. S2P3-VH-<u>oo</u>

(blank)...natural (white)

BK...black R...red Y...yellow M...green