Product Engineering Specification

EGA10603V24A0

1 Scope

This specification is applied to electrostatic discharge (ESD) protection. It is designed to protect the high-speed data lines against ESD transients. It has very low capacitance and fast turn on times makes it ideal for data and transmission lines with high data rates. According to the special property of device, we recommend not to use on such application as: DC/AC power line, keypad, and button circuit. For RoHS Compliance.

Feature

- Protection against ESD voltages and currents (IEC61000-4-2 Level 4)
- Extremely quick response time (<1ns) present ideal ESD protection
- Extremely low capacitance (0.25pF typical)
- Extremely low leakage current
- Bi-directional device
- SMD (Surface Mount Device)
- Zero signal distortion

Applications

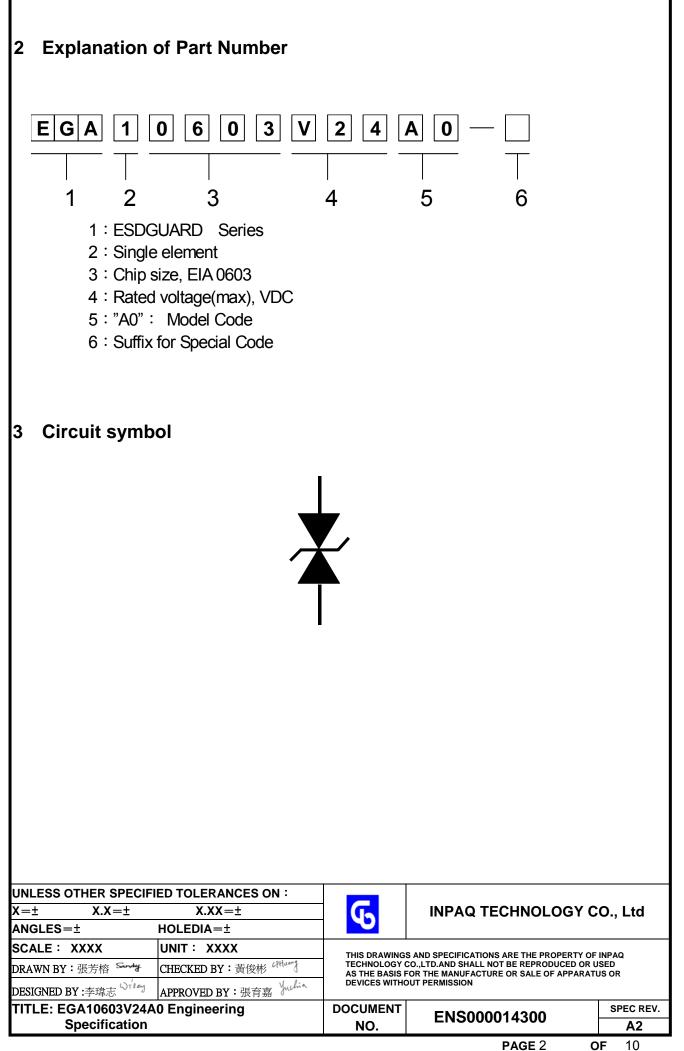
EGA10603V24A0 is applied to high speed signal interface.

- Antenna circuit
- USB2.0
- IEEE-1394
- DVI
- HDMI

Product Model

- Digital Video Equipment
- Mobile Phone
- GPS Antenna
- Bluetooth Communication Equipment

UNLESS OTHER SPECIF	IED TOLERANCES ON :			CO., Ltd	
$X=\pm$ $X.X=\pm$	X.XX=±				
ANGLES=±	HOLEDIA=±				
SCALE: XXXX	UNIT : XXXX	THIS DRAWINGS AND SPECIFICATIONS ARE THE PROPERTY OF INPAG			
DRAWN BY:張芳榕 Survey	CHECKED BY: 黃俊彬 CHurry	TECHNOLOGY CO., LTD. AND SHALL NOT BE REPRODUCED OR USED AS THE BASIS FOR THE MANUFACTURE OR SALE OF APPARATUS OR			
DESIGNED BY:李瑋志	APPROVED BY:張育嘉 Yuchin	DEVICES WITHOUT PERMISSION			
TITLE: EGA10603V24A0 Engineering		DOCUMENT	ENS000014300	SPEC REV.	
Specification		NO.	EN3000014300	A2	
			PAGE 1 0	DF 10	



4 Construction & Dimensions

- 4.1 Substrate : Ceramic (Alumina)
- 4.2 Encapsulate : Polymer

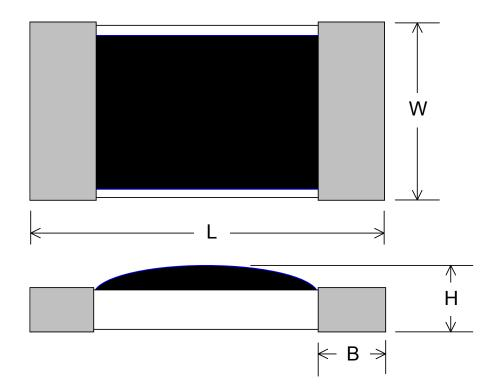
SCALE: XXXX

DRAWN BY:張芳榕 Survey

UNIT : XXXX

CHECKED BY: 黃俊彬 CHuan

- 4.3 End termination : Ag/Ni/Sn
- 4.4 Construction & Dimension :



Unit: mm

	L	W	н		В	
	1.6±0.1	0.8±0.1	0.50±0.1		0.3±0.2	
		·				
UNLESS (OTHER SPECIFIED TO	LERANCES ON :				
X=±	X.X=±	X.XX=±	G	INP	AQ TECHNOLOGY	CO.
ANGLES=	=± HOLEI	DIA=±				

THIS DRAWINGS AND SPECIFICATIONS ARE THE PROPERTY OF INPAQ TECHNOLOGY CO.,LTD.AND SHALL NOT BE REPRODUCED OR USED AS THE BASIS FOR THE MANUFACTURE OR SALE OF APPARATUS OR DEVICES WITHOUT PERMISSION

DESIGNED BY:李瑋志 Willing APPROVED BY:張育嘉 Julia	DEVICES WITHOUT PERMISSION			
TITLE: EGA10603V24A0 Engineering	DOCUMENT	ENS000014300	SPEC	REV.
Specification	NO.	EN3000014300	A2	2
		PAGE 3	OF 10)

5 General specifications

5.1 Temperature Specifications Operating Temperature range $:-40^{\circ}$ C to $+85^{\circ}$ C Storage Temperature range(on board) $:-40^{\circ}$ C to $+85^{\circ}$ C

5.2 Environmental Specifications

Item	Specifications	Test condition	Reference
Bias humidity	$I_L \leq 10 \ \mu A$	85%RH, 85℃, rated voltage 12VDC , 1000 hrs	MIL-STD-202 Method 103
Thermal Shock	$I_L \leq 10 \ \mu A$	-40 $^{\circ}$ C to 85 $^{\circ}$ C, 30 min. cycle, 5 cycles	JIS C 0025 (1998)Test Na
High Temperature load voltage	$I_L \leq 10 \ \mu A$	Rated voltage, 85°C, 1000 hrs	MIL-STD-202G Method 108
Solder leach resistance	$I_L \leq 10 \ \mu A$	260℃, 10s	MIL-STD-202G Method 210F
Vibration	$I_L \leq 10 \ \mu A$	The entire frequency range : 10~55Hz 1.5mm amplitude 2 hours for each of X, Y, Z directions	MIL-STD-202G Method 201A

 I_L – Leakage current at rated voltage, the maximum leakage current was measured after reliability test.

UNLESS OTHER SPECIF X=± X.X=±	X.XX=±	G	INPAQ TECHNOLOGY CO.,	
ANGLES=±	HOLEDIA=±			
SCALE: XXXX	UNIT : XXXX	THIS DRAWINGS AND SPECIFICATIONS ARE THE PROPERTY OF INPAQ		
DRAWN BY:張芳榕 Sunday	CHECKED BY: 黃俊彬 CHuard	TECHNOLOGY CO., LTD. AND SHALL NOT BE REPRODUCED OR USE AS THE BASIS FOR THE MANUFACTURE OR SALE OF APPARATUS		
DESIGNED BY:李瑋志	APPROVED BY:張育嘉 Yuchin	DEVICES WITHOUT PERMISSION		
TITLE: EGA10603V24A0 Engineering Specification		DOCUMENT	EN6000014200	SPEC REV.
		NO.	ENS000014300	A2
			PAGE 4 C	DF 10

6 Performance Characteristics

Characteristic	Value
Rated voltage (max)	24V
Leakage current (@12VDC)	0.01µA typical
Trigger voltage(Vt)	300V typical
Clamping voltage (Vc)	30V typical
Capacitance (Cp), @1MHz	0.25pF typical ,0.5pF max
Response time	<1ns
ESD voltage capability, IEC 61000-4-2 Contact discharge mode	8KV
ESD voltage capability, IEC 61000-4-2 Air discharge mode	15KV
ESD pulse withstand times	1000 typical

Vt – measurement by using Transmission Line Pulse (TLP)

Vc –measurement by using Transmission Line Pulse (TLP)

Cp – Device capacitance measured with 1Vrms

UNLESS OTHER SPECIFIED TOLERANCES ON :					
$X=\pm$ $X.X=\pm$	X.XX=±		INPAQ TECHNOLOGY	CO., Ltd	
ANGLES=±	HOLEDIA=±				
SCALE: XXXX	UNIT: XXXX	THIS DRAWINGS AND SPECIFICATIONS ARE THE PROPERTY OF INPAQ TECHNOLOGY CO.,LTD.AND SHALL NOT BE REPRODUCED OR USED AS THE BASIS FOR THE MANUFACTURE OR SALE OF APPARATUS OR			
DRAWN BY:張芳榕 Sundy	CHECKED BY: 黃俊彬 CHurry				
DESIGNED BY :李瑋志 いれら	APPROVED BY:張育嘉 Yuchin	DEVICES WITHOUT PERMISSION			
TITLE: EGA10603V24A	0 Engineering	DOCUMENT	ENS000014300	SPEC REV.	
Specification		NO. EN3000014300		A2	
			PAGE 5	OF 10	

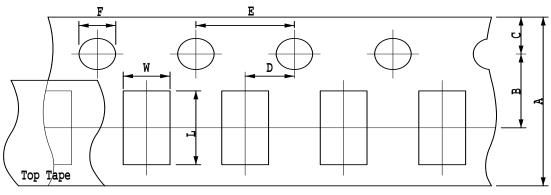
Taping Package and Label Marking

7.1 Packaging method

7

- 7.1.1 Products shall be heat-sealed in the chip pocket, spacing pitch 2-mm of paper carrier tape with cover tape, and the carrier tape shall be reeled to the reel.
- 7.1.2 Tape material to be paper. Tape thickness to be 0.60 \pm 0.05 mm.
- 7.1.3 Cover tape adhesion to be 40 \pm 15 grams.

7.2 Carrier tape dimensions



	nit	mm
U	'I II C.	

	0603
A	8.00±0.30
В	3.50±0.05
С	1.75±0.10
D	2.00±0.05
E	4.00±0.10
F	1.50±0.10
L	1.90±0.20
W	1.10±0.20

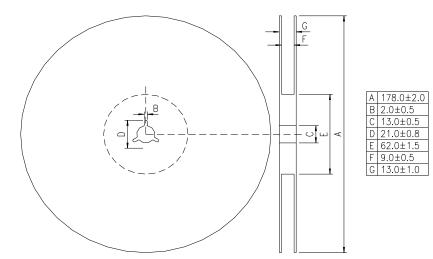
UNLESS OTHER SPECIFIED TOLERANCES ON :					
$X=\pm$ $X.X=\pm$	X.XX=±	INPAQ TECHNOLOGY CO., L		O., Ltd	
ANGLES=±	HOLEDIA=±				
SCALE: XXXX	UNIT: XXXX	THIS DRAWINGS AND SPECIFICATIONS ARE THE PROPERTY OF INPAQ TECHNOLOGY CO.,LTD.AND SHALL NOT BE REPRODUCED OR USED AS THE BASIS FOR THE MANUFACTURE OR SALE OF APPARATUS OR			
DRAWN BY:張芳榕 Survey	CHECKED BY: 黃俊彬 CHurry				
DESIGNED BY:李瑋志	APPROVED BY:張育嘉 Yuchin	DEVICES WITHOUT PERMISSION			
TITLE: EGA10603V24A0 Engineering		DOCUMENT	ENS000014300	SPEC REV.	
Specification		NO.	LN3000014300	A2	

OF

10

7.3 Taping reel dimensions

Unit: mm



7.4 Taping specifications

There shall be the portion having no product in both the head and the end of taping, and there shall be the cover tape in the head of taping.

7.5 Label Marking

The label specified as follows shall be put on the side of reel.

- (1) Part No.
- (2) Quantity
- (3) Lot No.

* Part No. And Quantity shall be marked on outer packaging.

7.6 Quantity of products in the taping package

- (1) Standard quantity : 5000pcs/Reel
- (2) Shipping quantity is a multiple of standard quantity.

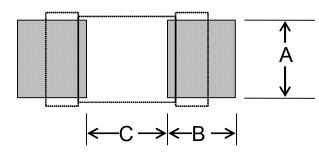
UNLESS OTHER SPECIFIED TOLERANCES ON :					
$X=\pm$ $X.X=\pm$	X.XX=±	INPAQ TECHNOLOGY C		O., Ltd	
ANGLES=±	HOLEDIA=±				
SCALE: XXXX	UNIT: XXXX	THIS DRAWINGS AND SPECIFICATIONS ARE THE PROPERTY OF INPAQ			
DRAWN BY:張芳榕 Survey	CHECKED BY: 黃俊彬 CHurry	TECHNOLOGY CO., LTD. AND SHALL NOT BE REPRODUCED OR USED AS THE BASIS FOR THE MANUFACTURE OR SALE OF APPARATUS OR			
DESIGNED BY:李瑋志	APPROVED BY:張育嘉 Yuchin	DEVICES WITHOUT PERMISSION			
TITLE: EGA10603V24A0 Engineering		DOCUMENT	ENS000014300	SPEC REV.	
Specification		NO.	L143000014300	A2	
			PAGE 7	DF 10	

8 Precautions for Handling

8.1 Solder cream in reflow soldering

Refer to the recommendable land pattern as printing mask pattern for solder cream.

(1) Print solder in a thickness of 0.15 to 0.2 mm.



A	0.75±0.1 (0.03±0.004)
В	0.75±0.1 (0.03±0.004)
С	0.75±0.1 (0.03±0.004)

8.2 Precaution for handling of substrate

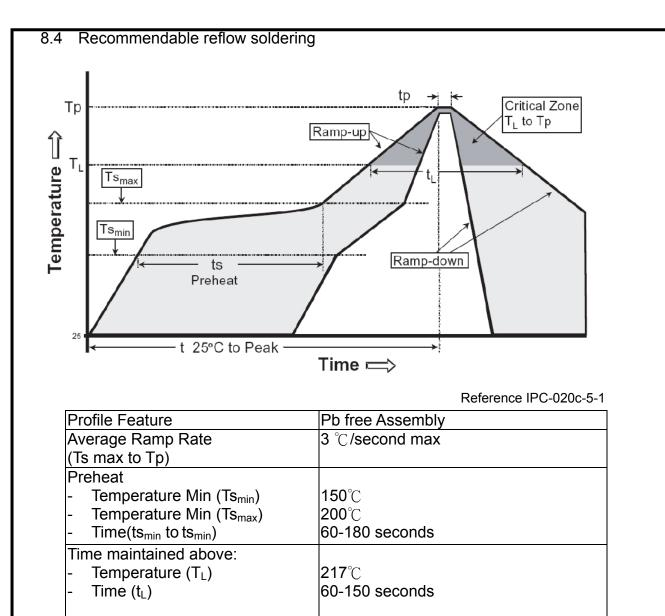
Do not exceed to bend the board after soldering this product extremely. (reference examples)

- Mounting place must be as far as possible from the position, which is close to the break line of board, or on the line of large holes of board.
- Do not bend extremely the board, in mounting another components.
- If necessary, use back-up pin (support pin) to prevent from bending extremely.
- Do not break the board by hand. We recommend to use the machine or the jig to break it.
- 8.3 Precaution for soldering

Note that this product will be easily damaged by rapid heating, rapid cooling or local heating.

Do not give heat shock over 100°C in the process of soldering. We recommend to take preheating and gradual cooling.

UNLESS OTHER SPECIFIED TOLERANCES ON :								
$X=\pm$ $X.X=\pm$	X.XX=±	INPAQ TECHNOLOGY CO., Ltd		CO., Ltd				
ANGLES=±	HOLEDIA=±							
SCALE: XXXX	UNIT : XXXX	THIS DRAWINGS AND SPECIFICATIONS ARE THE PROPERTY OF INPAQ						
DRAWN BY:張芳榕 Surfy	CHECKED BY:黃俊彬 CHurry	TECHNOLOGY CO., LTD. AND SHALL NOT BE REPRODUCED OR USED AS THE BASIS FOR THE MANUFACTURE OR SALE OF APPARATUS OR DEVICES WITHOUT PERMISSION						
DESIGNED BY:李瑋志	APPROVED BY:張育嘉 Yuchia							
TITLE: EGA10603V24A0 Engineering Specification		DOCUMENT	ENS000014300	SPEC REV.				
		NO.		A2				
			PAGE 8	OF 10				



260°C +0/-5 °C
20-40 seconds
6 ℃/second max.
8 minutes max

8.5 Soldering gun procedure

Note the follows, in case of using solder gun for replacement.

- The tip temperature must be less than 280°C for the period within 3 seconds by using soldering gun under 30 W.
- (2) The soldering gun tip shall not touch this product directly.

UNLESS OTHER SPECIFIED TOLERANCES ON :					
$X=\pm$ $X.X=\pm$	X.XX=±			Y CO., Ltd	
ANGLES=±	HOLEDIA=±				
SCALE: XXXX	UNIT : XXXX	THIS DRAWINGS AND SPECIFICATIONS ARE THE PROPERTY OF INPAQ			
DRAWN BY:張芳榕 Sandy	CHECKED BY: 黃俊彬 CHUM	TECHNOLOGY CO., LTD. AND SHALL NOT BE REPRODUCED OR USED AS THE BASIS FOR THE MANUFACTURE OR SALE OF APPARATUS OR DEVICES WITHOUT PERMISSION			
DESIGNED BY:李瑋志	APPROVED BY:張育嘉 Yuchin				
TITLE: EGA10603V24A0 Engineering Specification		DOCUMENT	ENS000014300	SPEC REV.	
		NO.		A2	
			PAGE 9	OF 10	

8.6 Soldering v	olume			
Note that excess of soldering volume will easily get crack the body of this				
product.	0		, ,	
present				
8.7 Taping Pa	ekago Storago Conditio	n		
1 0	ckage Storage Condition	11		
	emperature : 5 to 40 $^\circ \!\!\! \mathbb{C}$			
Relative H	lumidity: < 65%RH			
Storage T	ime : 12 months max			
UNLESS OTHER SPECIF				
$X=\pm$ $X.X=\pm$	X.XX=±	G	INPAQ TECHNOLOGY	CO., Ltd
ANGLES=±	HOLEDIA=±			
SCALE: XXXX	UNIT: XXXX	THIS DRAWINGS AND SPECIFICATIONS ARE THE PROPERTY OF INPAQ TECHNOLOGY CO.,LTD.AND SHALL NOT BE REPRODUCED OR USED AS THE BASIS FOR THE MANUFACTURE OR SALE OF APPARATUS OR DEVICES WITHOUT PERMISSION		
DRAWN BY:張芳榕 Sonty	CHECKED BY: 黃俊彬 CHLung			
DESIGNED BI :字埠芯	APPROVED BI · 張肖語 『	DOCUMENT		SPEC REV.
TITLE: EGA10603V24A0 Engineering I Specification		NO.	ENS000014300	A2
-			PAGE 10	OF 10