山东晶导微电子股份有限公司 Jingdao Microelectronics co.LTD MBR540xS THRU MBR5200xS

SCHOTTKY BARRIER RECTIFIERS

Reverse Voltage - 40 to 200 V

Forward Current - 5.0 A

FEATURES

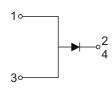
- High current capability
- Low forward voltage drop
- Low power loss, high efficiency
- High surge capability
- High temperature soldering guaranteed
- Mounting position: any

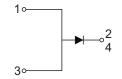


TO-252(D-PAK)









MAXIMUM RATINGS AND ELECTRICAL CHARACTERISTICS

Ratings at 25°C ambient temperature unless otherwise specified

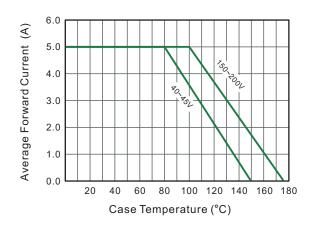
CHARACTERISTICS	TO-251	MBR540VS	MBR545VS	MBR560VS	MBR5100VS	MBR5150VS	MBR5200VS	Units	
	TO-252	MBR540DS	MBR545DS	MBR560DS	MBR5100DS	MBR5150DS	MBR5200DS	Onita	
Maximum Recurrent Peak Reverse Voltage	V_{RRM}	40	45	60	100	150	200	V	
Maximum RMS voltage	V_{RMS}	28	31.5	42	70	105	140	V	
Maximum DC Blocking Voltage	V _{DC}	40	45	60	100	150	200	V	
Maximum Average Forward Rectified Current	I _{F(AV)}				А				
Peak Forward Surge Current,8.3ms Single Half Sine-wave Superimposed on Rated Load (JEDEC method)	I _{fsm}	м 120							
Max Instantaneous Forward Voltage at 5 A	V _F	0.	65	0.70	0.85	0.90	0.92	V	
Maximum DC Reverse Current T _a = 25°C at Rated DC Reverse Voltage T _a =125°C	I _R	0.1 0.05 20 20							
Typical Junction Capacitance (1)	Cj	600 400							
Typical Thermal Resistance ⁽²⁾	R _{0JA} 35								
Operating Junction Temperature Range	Tj	T _j -55 ~ +150 -55 ~ +175							
Storage Temperature Range	T _{stg} -55 ~ +150 -55 ~ +175							°C	

(1) Measured at 1 MHz and applied reverse voltage of 4 V D.C

(2) P.C.B. mounted with 10cmX10cmX1mm copper pad areas.

山东晶导微电子股份有限公司 Jingdao Microelectronics co.LTD MBR540xS THRU MBR5200xS

Fig.1 TYPICAL FORWARD CURRENT DERATING CURVE



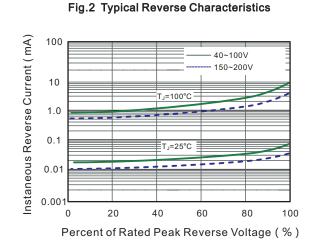


Fig.3 Typical Forward Characteristic

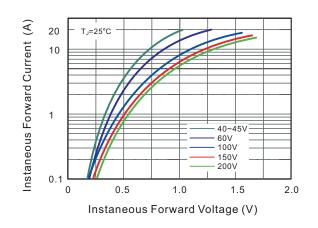
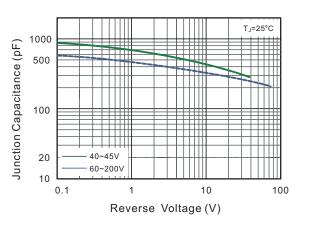
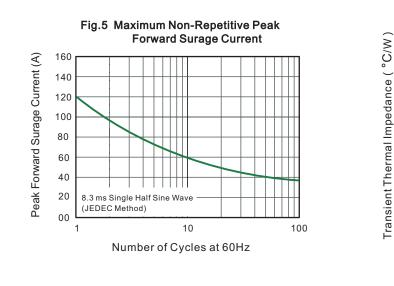
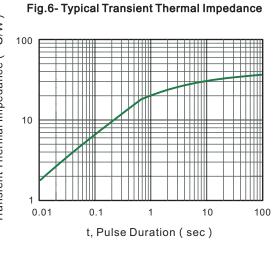


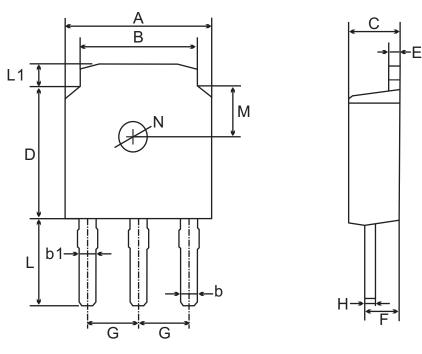
Fig.4 Typical Junction Capacitance







TO-251(D-PAK) Package Outline Dimensions



TO-251(I-PAK) mechanical data

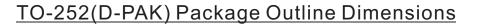
1U	ΠI	А	В	b	b1	С	D	Е	F	G	Н	L	L1	М	Ν
mm	max	6.7	5.5	0.8	0.9	2.5	6.3	0.6	1.8	2.29	0.55	4.3	1.2	1.8	1.3
mm	min	6.3	5.1	0.3	0.76	2.1	5.9	0.4	1.3	TYPICAL	0.45	3.9	0.8	TYPICAL	TYPICAL
mil	max	264	217	31	35	98	248	24	71	90	22	169	47	71	51
mil	min	248	201	12	30	83	232	16	51	TYPICAL	18	154	31	TYPICAL	TYPICAL

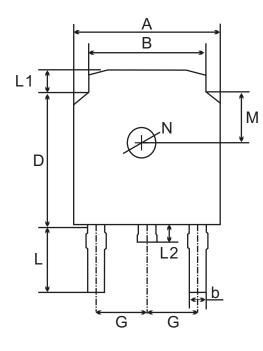
Important Notice and Disclaimer

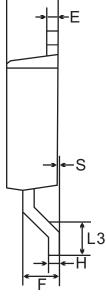
Jingdao Microelectronics reserves the right to make changes to this document and its products and specifications at any time without notice. Customers should obtain and confirm the latest product information and specifications before final design, purchase or use.

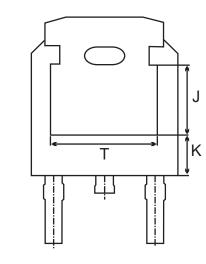
Jingdao Microelectronics makes no warranty, representation or guarantee regarding the suitability of its products for any particular purpose, not does Jingdao Microelectronics assume any liability for application assistance or customer product design. Jingdao Microelectronics does not warrant or accept any liability with products which are purchased or used for any unintended or unauthorized application.

No license is granted by implication or otherwise under any intellectual property rights of Jingdao Microelectronics. Jingdao Microelectronics products are not authorized for use as critical components in life support devices or systems without express written approval of Jingdao Microelectronics.









TO-252(D-PAK) mechanical data

U	TIV	А	В	b	С	D	Е	F	G	Н	L	L1	L2	L3	S	М	Ν	J	К	Т
mm	max	6.7	5.5	0.8	2.5	6.3	0.6	1.8	2.29	0.55	3.1			1.75		1.8 TYPICAL	1.3 TYPICAL	3.16 ref.		4.83 ref.
	min	6.3	5.1	0.3	2.1	5.9	0.4	1.3	TYPICAL	0.45	2.7	0.8	0.6	1.40	0.0					
mil	max	264	217	31	98	248	24	71	90	22	122	47	39	69	4	71	51	124	71	190
mil	min	248	201	12	83	232	16	51	TYPICAL	18	106	31	24	55	0	TYPICAL	TYPICAL	ref.	ref.	ref.

Jingdao Microelectronics reserves the right to make changes to this document and its products and specifications at any time without notice. Customers should obtain and confirm the latest product information and specifications before final design, purchase or use.

Jingdao Microelectronics makes no warranty, representation or guarantee regarding the suitability of its products for any particular purpose, not does Jingdao Microelectronics assume any liability for application assistance or customer product design. Jingdao Microelectronics does not warrant or accept any liability with products which are purchased or used for any unintended or unauthorized application.

No license is granted by implication or otherwise under any intellectual property rights of Jingdao Microelectronics. Jingdao Microelectronics products are not authorized for use as critical components in life support devices or systems without express written approval of Jingdao Microelectronics.