

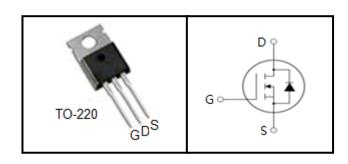
100V N-Channel Trench MOSFET

FEATURES

- High Density Cell Design for Ultra Low Rdson
- Fully Characterized Avalanche Voltage and Current
- Good Stability with High E_{AS}
- Excellent Package for Good Heat Dissipation

APPLICATIONS

- Power Switching Application
- Hard Switched and High Frequency Circuits
- Uninterruptible Power Supply





Device Marking and Package Information			
Device	Package	Marking	
TMP120N10A	TO-220	120N10A	

Absolute Maximum Ratings $T_C = 25^{\circ}C$, unless otherwise noted				
Parameter	Symbol	Value	Unit	
Drain-Source Voltage (V _{GS} = 0V)	V _{DSS}	100	V	
Continuous Drain Current	I _D	110	А	
Pulsed Drain Current (note	1) I _{DM}	440	А	
Gate-Source Voltage	V _{GSS}	±20	V	
Single Pulse Avalanche Energy (note	P) E _{AS}	1000	mJ	
Avalanche Current (note	I) I _{AR}	60	А	
Power Dissipation (T _C = 25°C)	P _D	208	W	
Operating Junction and Storage Temperature Range	T _J , T _{stg}	-55~+175	°C	

Thermal Resistance				
Parameter	Symbol	Value	Unit	
Thermal Resistance, Junction-to-Case	R _{thJC}	0.72	12001	
Thermal Resistance, Junction-to-Ambient	R _{thJA}	62.5	K/W	

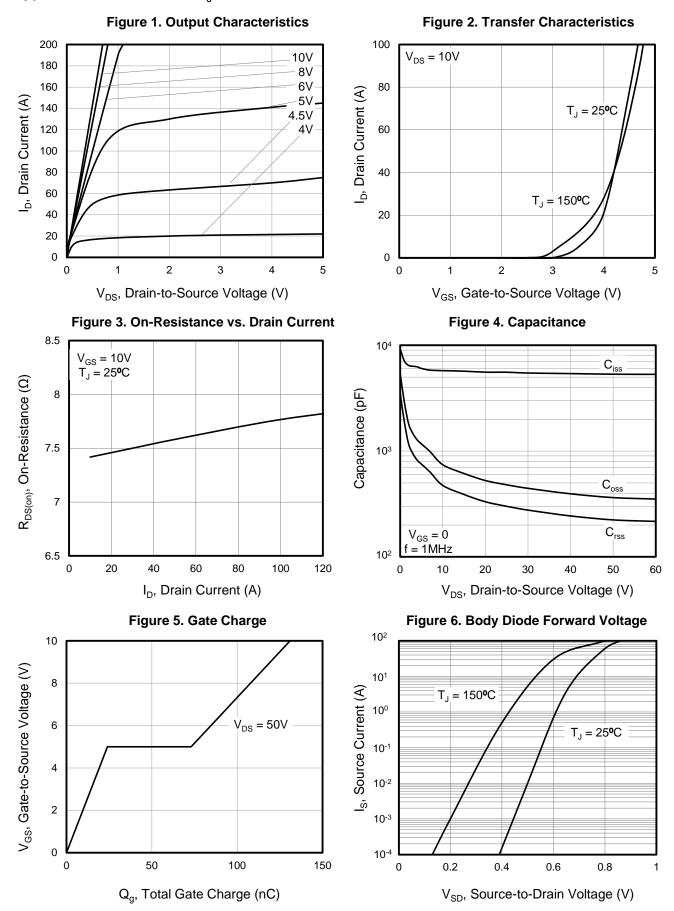


Specifications $T_J = 25^{\circ}$ C, unless otherwise noted						
Parameter	Symbol	Test Conditions	Value			
			Min.	Тур.	Max.	Unit
Static						
Drain-Source Breakdown Voltage	V _{(BR)DSS}	$V_{GS} = 0V, I_D = 250\mu A$	100			V
7 0 1 1/1 5 1 0 1		$V_{DS} = 100V, V_{GS} = 0V, T_{J} = 25^{\circ}C$			1	μΑ
Zero Gate Voltage Drain Current	I _{DSS}	$V_{DS} = 100V, V_{GS} = 0V, T_{J} = 150^{\circ}C$			100	
Gate-Source Leakage	I _{GSS}	$V_{GS} = \pm 20V$			±100	nA
Gate-Source Threshold Voltage	$V_{GS(th)}$	$V_{DS} = V_{GS}, I_{D} = 250 \mu A$	2.0		4.0	V
Drain-Source On-Resistance (Note3)	R _{DS(on)}	$V_{GS} = 10V, I_{D} = 30A$		7.5	9.0	mΩ
Forward Transconductance (Note3)	g _{fs}	$V_{DS} = 5V, I_{D} = 20A$	40			S
Dynamic						
Input Capacitance	C _{iss}	\/ - 0\/		5560		pF
Output Capacitance	C _{oss}	$V_{GS} = 0V,$ $V_{DS} = 25V,$		480		
Reverse Transfer Capacitance	C _{rss}	f = 1.0MHz		300		
Total Gate Charge	Q_g			130		nC
Gate-Source Charge	Q_{gs}	$V_{DD} = 50V, I_{D} = 20A,$ $V_{GS} = 10V$		24		
Gate-Drain Charge	Q_{gd}	. 65		49		
Turn-on Delay Time	t _{d(on)}			28		
Turn-on Rise Time	t _r	$V_{DD} = 50V, I_{D} = 2A,$		30		ns
Turn-off Delay Time	t _{d(off)}	$R_G = 2.5\Omega$		41		
Turn-off Fall Time	t _f			16		
Drain-Source Body Diode Characteri	stics					
Continuous Body Diode Current	Is	T _C = 25°C			120	Λ
Pulsed Diode Forward Current	I _{SM}				480	A
Body Diode Voltage	V _{SD}	$T_J = 25^{\circ}\text{C}, I_{SD} = 20\text{A}, V_{GS} = 0\text{V}$			1.2	V
Reverse Recovery Time	t _{rr}	I _F = 20A,		45		ns
Reverse Recovery Charge	Q _{rr}	di _F /dt = 500A/μs		54		nC

Notes

- 1. Repetitive Rating: Pulse Width limited by maximum junction temperature
- 2. I_{AS} = 60A, V_{DD} = 50V, R_{G} = 25 Ω , Starting T_{J} = 25 $^{\circ}$ C
- 3. Pulse Test: Pulse Width ≤ 300µs, Duty Cycle ≤ 1%

Typical Characteristics $T_J = 25^{\circ}\text{C}$, unless otherwise noted





Typical Characteristics $T_J = 25^{\circ}\text{C}$, unless otherwise noted

Figure 7. On-Resistance vs. Temperature

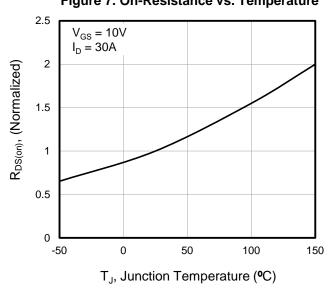


Figure 8. Threshold Voltage vs. Temperature

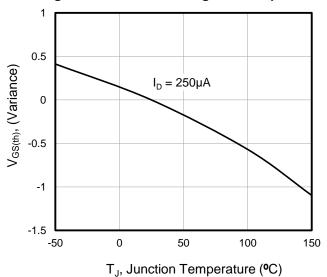


Figure 9. Transient Thermal Impedance

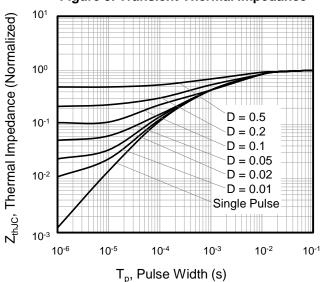




Figure A: Gate Charge Test Circuit and Waveform

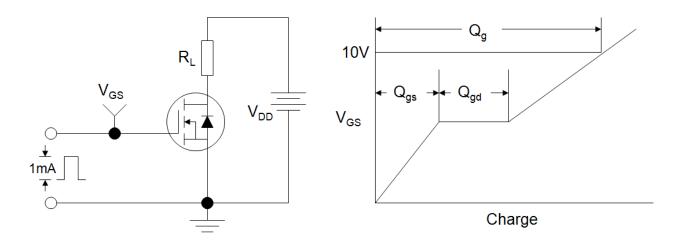


Figure B: Resistive Switching Test Circuit and Waveform

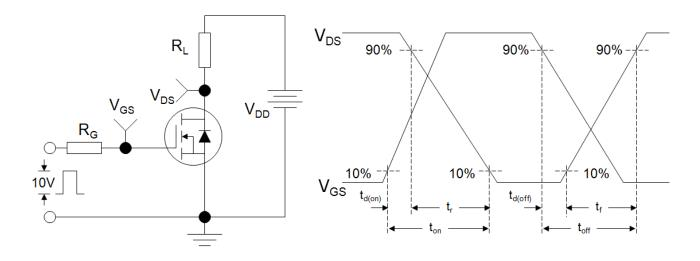
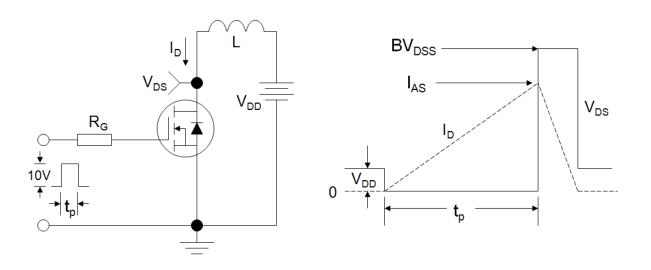
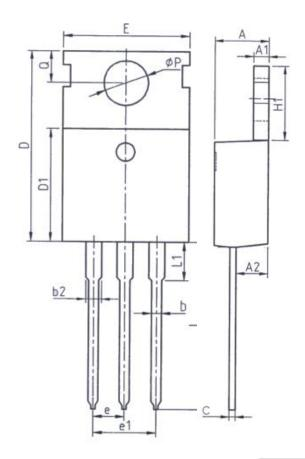


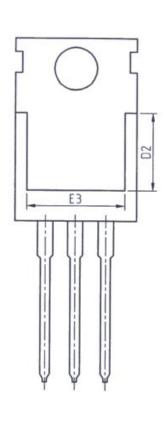
Figure C: Unclamped Inductive Switching Test Circuit and Waveform





TO-220





Unit: mm			
Symbol	Min.	Max.	
Α	4. 37	4. 77	
A1	1. 25	1. 45	
A2	2. 20	2. 60	
b	0. 70	0. 95	
b2	1. 17	1. 47	
С	0. 40	0. 65	
D	15. 10	16. 10	
D1	8. 80	9. 40	
D2	5. 50	_	

Unit: mm			
Symbol	Min. Max.		
E	9. 70	10. 30	
E3	7. 00	ı	
е	2. 54BSC		
e1	5. 08BSC		
H1	6. 25	6. 85	
L	12. 75	13.80	
L1	_	3. 40	
P	3. 40	3. 80	
Q	2. 60	3. 00	



Disclaimer

All product specifications and data are subject to change without notice.

For documents and material available from this datasheet, Wuxi Unigroup does not warrant or assume any legal liability or responsibility for the accuracy, completeness of any product or technology disclosed hereunder.

No license, express or implied, by estoppels or otherwise, to any intellectual property rights is granted by this document or by any conduct of Wuxi Unigroup.

The products shown herein are not designed for use in medical, life-saving, or life-sustaining applications. Customers using or selling Wuxi Unigroup products not expressly indicated for use in such applications do so entirely at their own risk and agree to fully indemnify Wuxi Unigroup for any damages arising or resulting from such use or sale.

Wuxi Unigroup disclaims any and all liability arising out of the use or application of any product described herein or of any information provided herein to the maximum extent permitted by law. The product specifications do not expand or otherwise modify Wuxi Unigroup's terms and conditions of purchase, including but not limited to the warranty expressed therein, which apply to these products.

Wuxi Unigroup Microelectronics CO., LTD. strives to supply high-quality high-reliability products. However, any and all semiconductor products fail with some probability. It is possible that these probabilistic failures could give rise to accidents or events that could endanger human lives that could give rise to smoke or fire, or that could cause damage to other property. When designing equipment, adopt safety measures so that these kinds of accidents or events cannot occur. Such measures include but are not limited to protective circuits and error prevention circuits for safe design, redundant design, and structural design.

In the event that any or all Wuxi Unigroup products (including technical data, services) described or contained herein are controlled under any of applicable local export control laws and regulations, such products must not be exported without obtaining the export license from the authorities concerned in accordance with the above law.

Information (including circuit diagrams and circuit parameters) herein is for example only. It is not guaranteed for volume production. Wuxi Unigroup believes information herein is accurate and reliable, but no guarantees are made or implied regarding its use or any infringements of intellectual property rights or other rights of third parties.