

High Dynamic Range IF Amplifier 50 - 1000 MHz

Rev. V2

Features

- Single +5 V Supply Voltage
- 18 dB Gain
- +22 dBm P1dB
- +40 dBm OIP3
- 2.4 dB Noise Figure
- Lead-Free SOT-89 Package
- Halogen-Free "Green" Mold Compound
- RoHS* Compliant and 260°C Re-flow Compatible

Description

The MAAM-009116 is a high dynamic range amplifier in a lead-free SOT-89 surface mount plastic package. It can be operated from a single 5 volt supply.

The MAAM-009116 offers a combination of low noise figure, high gain, and high output IP3 making this an ideal IF amplifier for receiver and transmitter applications.

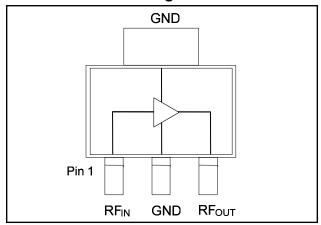
The MAAM-009116 is fabricated using M/A-COM Technology Solutions MESFET process to realize low noise and high dynamic range. The process features full passivation for performance and reliability.

Ordering Information 1,2

Part Number	Package
MAAM-009116-000000	Bulk Packaging
MAAM-009116-TR3000	3000 piece reel
MAAM-009116-001SMB	500 MHz Configuration

- 1. Reference Application Note M513 for reel size information.
- 2. All sample boards include 5 loose parts.

Functional Block Diagram



Pin Configuration

Pin No.	Function	Pin No.	Function
1	RF Input	3	RF Output/Bias
2	Ground	4	Ground

Maximum Operating Conditions³

Parameter	Maximum Operating Conditions
Junction Temperature 4	150°C
RF Output Power	22 dBm
Operating Temperature	-40°C to +85°C

- 3. These operating conditions will ensure MTTF > 1×10^6 hours.
- 4. Junction Temperature (T_J) = T_C + $\Theta jc * ((V * I) (P_{OUT} P_{IN}))$ Typical thermal resistance (Θjc) = 70° C/W.
 - a) For $T_C = 25^{\circ}C$,

 $T_{\rm J}$ = 88 °C @ 5 V, 180 mA, $P_{\rm OUT}$ = 5 dBm, $P_{\rm IN}$ = -13 dBm b) For $T_{\rm C}$ = 85°C,

 $T_J = 143 \, ^{\circ}\text{C} \, @ \, 5 \, \text{V}, \, 165 \, \text{mA}, \, P_{OUT} = 4.7 \, \text{dBm}, \, P_{IN} = -13 \, \text{dBm}$

Absolute Maximum Ratings^{5,6}

Parameter	Absolute Maximum
RF Input Power	20 dBm
Voltage	6 volts
Storage Temperature	-55°C to +150°C
Junction Temperature	175°C

- Exceeding any one or combination of these limits may cause permanent damage to this device.
- M/A-COM Tech does not recommend sustained operation near these survivability limits.

Visit www.macomtech.com for additional data sheets and product information.

^{*} Restrictions on Hazardous Substances, European Union Directive 2002/95/EC.

North America Tel: 800.366.2266
India Tel: +91.80.43537383
Europe Tel: +353.21.244.6400
China Tel: +86.21.2407.1588



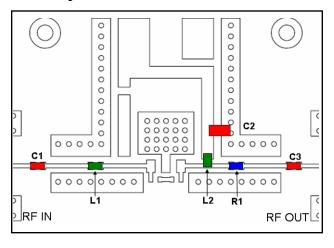
High Dynamic Range IF Amplifier 50 - 1000 MHz

Rev. V2

Electrical Specifications for Single Ended Performance: $Z_0 = 50 \Omega$, $T_A = 25 °C$, $V_{DD} = +5 V$

Parameter	Test Conditions	Units	Min.	Тур.	Max.
Gain	500 MHz	dB	15	18	_
Noise Figure	500 MHz	dB	_	2.4	_
Input Return Loss	500 MHz	dB	_	13	_
Output Return Loss	500 MHz	dB	_	12	_
Output P1dB	500 MHz	dBm	_	22	_
Output IP ₃	500 MHz	dBm	37	40	_
Current	$V_{DD} = +5 V$	mA	_	180	200

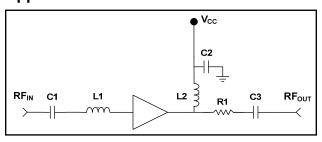
PCB Layout



Parts List

Part	Value	Case Style	Manufacturer
C1,C3	1000 pF	0402	Murata
C2	0.018 μF	0805	Murata
L1	22 nH	0402	Coilcraft
L2	150 nH	0603	Coilcraft
R1	8.2 Ω	0402	Panasonic

Application Schematic



MAAM-009116

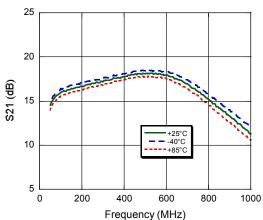


High Dynamic Range IF Amplifier 50 - 1000 MHz

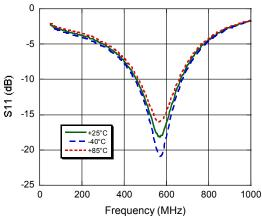
Rev. V2

Typical Performance Curves

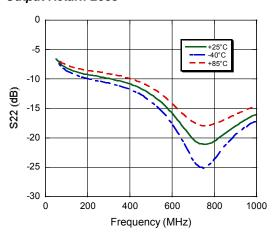




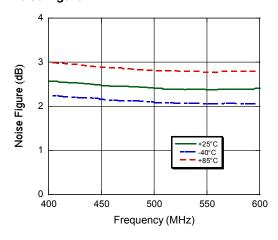
Input Return Loss



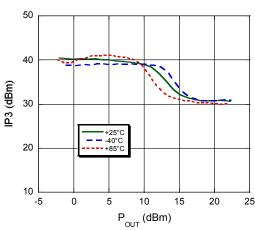
Output Return Loss



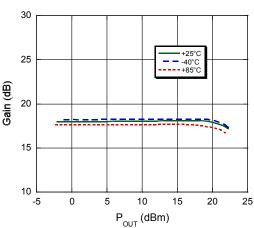
Noise Figure



IP3



Gain



- **ADVANCED:** Data Sheets contain information regarding a product M/A-COM Technology Solutions is considering for development. Performance is based on target specifications, simulated results, and/or prototype measurements. Commitment to develop is not guaranteed
- PRELIMINARY: Data Sheets contain information regarding a product M/A-COM Technology Solutions has under development. Performance is based on engineering tests. Specifications are typical. Mechanical outline has been fixed. Engineering samples and/or test data may be available. Commitment to produce in volume is not guaranteed.
- North America Tel: 800.366.2266 • Europe Tel: +353.21.244.6400 India Tel: +91.80.43537383 • China Tel: +86.21.2407.1588 Visit www.macomtech.com for additional data sheets and product information.

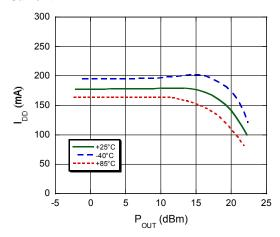


High Dynamic Range IF Amplifier 50 - 1000 MHz

Rev. V2

Typical Performance Curves

Current



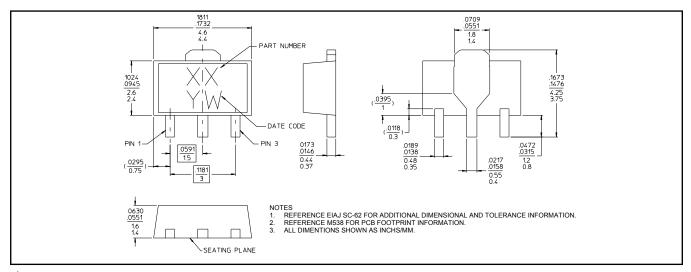
Handling Procedures

Please observe the following precautions to avoid damage:

Static Sensitivity

Gallium Arsenide Integrated Circuits are sensitive to electrostatic discharge (ESD) and can be damaged by static electricity. Proper ESD control techniques should be used when handling these devices.

Lead Free SOT-89 Plastic Package[†]



[†] Reference Application Note M538 for lead-free solder reflow recommendations. Meets JEDEC moisture sensitivity level 1 requirements. Plating is 100% matte tin over copper.

Visit www.macomtech.com for additional data sheets and product information.