





Ultra Low Profile 0805 Balun 50Ω to 50Ω Balanced

Description

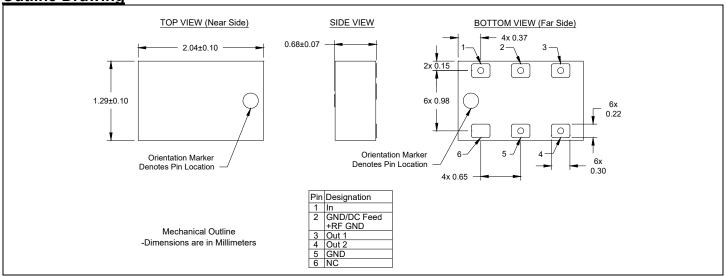
The BD2130J5050AHF is a low profile sub-miniature balanced to unbalanced transformer designed for differential inputs and output locations on next generation wireless chipsets in an easy to use surface mount package covering 802.11b+g+n. The BD2130J5050AHF is ideal for high volume manufacturing and is higher performance than traditional ceramic and lumped element baluns. The BD2130J5050AHF has an unbalanced port impedance of 50Ω and a 50Ω balanced port impedance. This transformation enables single ended signals to be applied to differential ports on modern semiconductors. The output ports have equal amplitude (-3dB) with 180 degree phase differential. The BD2130J5050AHF is available on tape and reel for pick and place high volume manufacturing.

Detailed Electrical Specifications*: Specifications subject to change without notice.

Dotanica Electrical epecinica	opcomodiono subject	to oriang	5 WILLIOUL I	iotioc.				_
Features:		ROOM (25°C)						
• 2.1 – 3.0 GHz	Parameter	Min.	Тур.	Max	Min.	Тур.	Max	Unit
0.7mm Height Profile	Frequency	2.4		2.5	2.1		3.0	GHz
• 50 Ohm to 2 x 25 Ohm	Unbalanced Port Imp.		50			50		Ω
802.11 b & g +n CompliantLow Insertion Loss	Balanced Port Imp.		50			50		Ω
• DCS, PCS & UMTS	Return Loss	12	17		10	12		dB
• Input to Output DC Isolation	Insertion Loss*		0.75	0.9		1.0	1.2	dB
Surface Mountable	Amplitude Balance		0.45	0.65		0.7	1.0	dB
Tape & Reel	Phase Balance		2	5		2	5	Degrees
Non-conductive SurfaceRoHS Compliant	CMRR		35			35		dB
Halogen Free	Power Handling @85C			2			2	Watts
	Power Handling @105C			1.2			1.2	Watts
	Operating Temperature	-55		+140	-55		+140	°C

^{*} Insertion Loss stated at room temperature (Insertion Loss is approximately 0.1 dB higher at +85 °C)

Outline Drawing

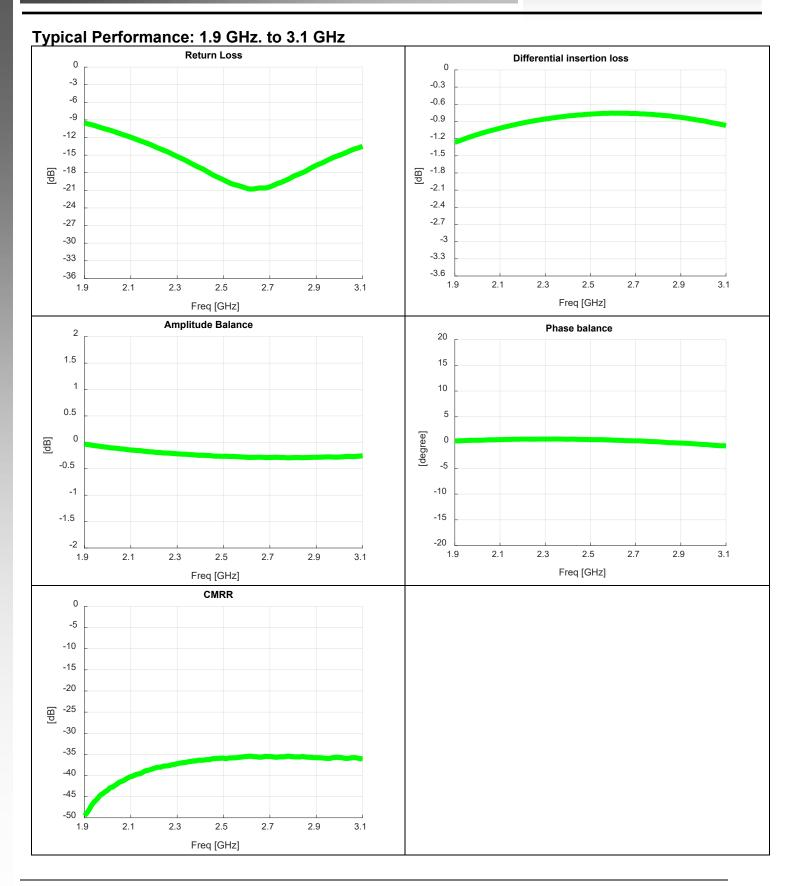




USA/Canada: (315) 432-8909 Toll Free: (800) 411-6596 Europe: +44 2392-232392 Asia: +86 512-62749282







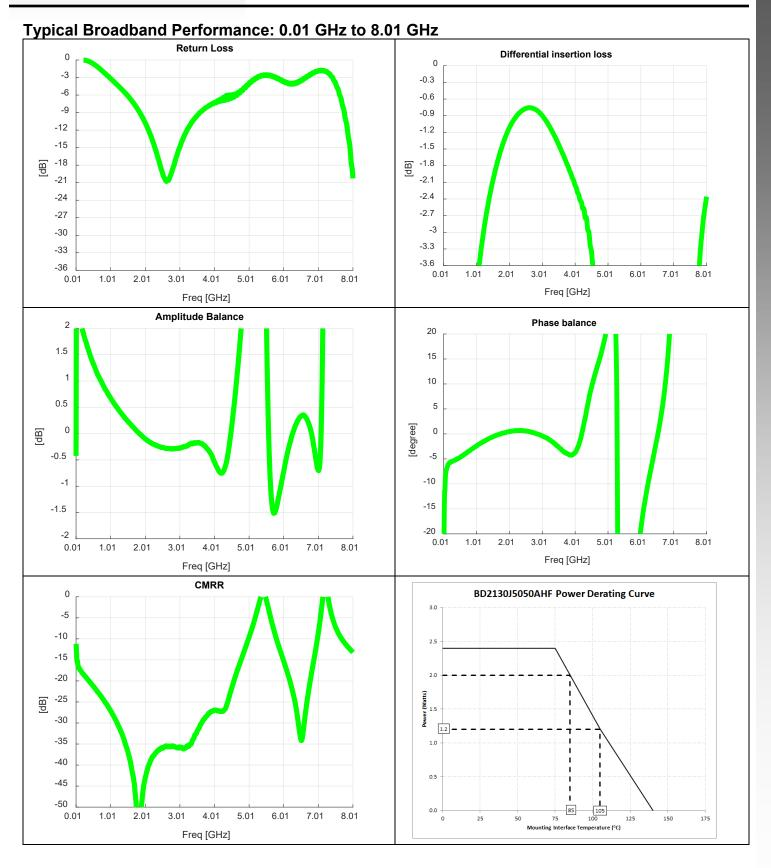


Visit us at www.anaren.com USA/Canada: (315) 432-8909 Toll Free: (800) 411-6596 Europe: +44 2392-232392 Asia: +86 512-62749282











Visit us at www.anaren.com

USA/Canada: (315) 432-8909 Toll Free: (800) 411-6596 Europe: +44 2392-232392 Asia: +86 512-62749282

Model BD2130J5050AHF





Mounting Configuration:

In order for Xinger surface mount components to work optimally, the proper impedance transmission lines must be used to connect to the RF ports. If this condition is not satisfied, insertion loss, Isolation and VSWR may not meet published specifications.

All of the Xinger components are constructed from organic PTFE based composites which possess excellent electrical and mechanical stability. Xinger components are compliant to a variety of ROHS and Green standards and ready for Pb-free soldering processes. Pads are Gold plated with a Nickel barrier.

An example of the PCB footprint used in the testing of these parts is shown below. An example of a DC-biased footprint is also shown below. In specific designs, the transmission line widths need to be adjusted to the unique dielectric coefficients and thicknesses as well as varying pick and place equipment tolerances.

DC Bias Footprint No Bias Footprint Dimensions are in Millimeters Circuit Pattern Circuit Pattern Plated thru Dimensions are in Millimeters Mounting Footprint holes to Mounting Footprint Footprint Pad (s) Footprint Pad (s) ground Solder Resist Solder Resist 0402 Capacitor Plated thru holes to ground 6x .41 4x .25 3x Transmission 3x Transmission lines 6x .33 Plated thru Plated thru holes to holes to ground around

Visit us at

www.anaren.com



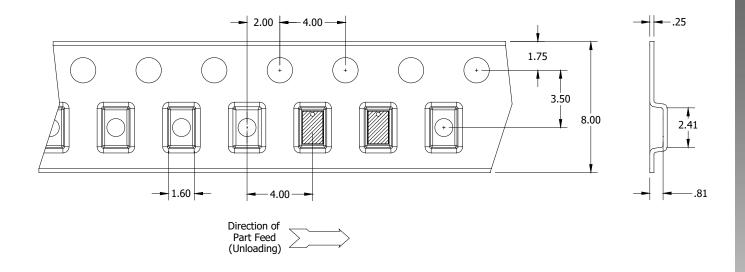
USA/Canada: (315) 432-8909 Toll Free: (800) 411-6596 Europe: +44 2392-232392

Asia: +86 512-62749282



Packaging and Ordering Information

Parts are available in reel and are packaged per EIA 481-D. Parts are oriented in tape and reel as shown below. Minimum order quantities are 4000 per reel.



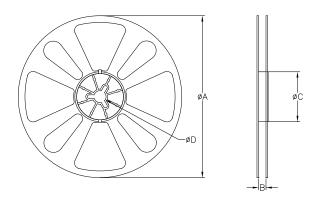


TABLE 1							
QUANTITY/REEL	REEL DIMENSIONS mm						
	ØΑ	177.80					
4000	В	8.00					
	øС	50.80					
	ØD	13.00					



USA/Canada: (315) 432-8909 Toll Free: (800) 411-6596 Europe: +44 2392-232392 Asia: +86 512-62749282